
pyPESTO Documentation

Release 0.2.9

The pyPESTO developers

Nov 05, 2021

USER'S GUIDE

1	Install and upgrade	3
1.1	Requirements	3
1.2	Install from PIP	3
1.3	Install from GIT	3
1.4	Upgrade	4
1.5	Install optional packages and external dependencies	4
2	Examples	5
2.1	Rosenbrock banana	5
2.2	Conversion reaction	19
2.3	Fixed parameters	25
2.4	AMICI Python example “Boehm”	28
2.5	Model import using the Petab format	36
2.6	Storage	43
2.7	A sampler study	53
2.8	MCMC sampling diagnostics	81
2.9	Optimization with Synthetic Data	91
2.10	Standard Optimization	92
2.11	Synthetic Optimization	93
2.12	Definition of Priors:	95
2.13	Save and load results as HDF5 files	98
2.14	Download the examples as notebooks	103
3	Storage	105
3.1	pyPESTO Problem	105
3.2	Parameter estimation	105
3.3	Sampling	107
3.4	Profiling	107
4	API reference	109
4.1	pyPESTO	109
4.2	Objective	133
4.3	Problem	155
4.4	Prediction	162
4.5	PETab	165
4.6	Optimize	169
4.7	Profile	175
4.8	Sample	181
4.9	Result	187
4.10	Visualize	188

4.11	Engines	206
4.12	Startpoint	208
4.13	Storage	209
4.14	Logging	213
4.15	Ensemble	213
5	Contribute	225
5.1	Workflow	225
5.2	Environment	225
5.3	GitHub Actions	226
5.4	Documentation	226
5.5	Unit tests	226
5.6	PEP8	227
6	Deploy	229
6.1	Versions	229
6.2	Create a new release	229
6.3	Upload to PyPI	230
7	Release notes	231
7.1	0.2 series	231
7.2	0.1 series	237
7.3	0.0 series	238
8	Authors	243
9	Contact	245
10	License	247
11	Logo	249
12	Indices and tables	251
	Python Module Index	253
	Index	255

Version: 0.2.9

Source code: <https://github.com/icb-dcm/pypesto>

INSTALL AND UPGRADE

1.1 Requirements

This package requires Python 3.7 or later. It is tested on Linux using Travis continuous integration.

1.1.1 I cannot use my system's Python distribution, what now?

Several Python distributions can co-exist on a single system. If you don't have access to a recent Python version via your system's package manager (this might be the case for old operating systems), it is recommended to install the latest version of the [Anaconda Python 3 distribution](#).

Also, there is the possibility to use multiple virtual environments via:

```
python3 -m virtualenv ENV_NAME
source ENV_NAME/bin/activate
```

where ENV_NAME denotes an individual environment name, if you do not want to mess up the system environment.

1.2 Install from PIP

The package can be installed from the Python Package Index PyPI via pip:

```
pip3 install pypesto
```

1.3 Install from GIT

If you want the bleeding edge version, install directly from github:

```
pip3 install git+https://github.com/icb-dcm/pypesto.git
```

If you need to have access to the source code, you can download it via:

```
git clone https://github.com/icb-dcm/pypesto.git
```

and then install from the local repository via:

```
cd pypesto
pip3 install .
```

1.4 Upgrade

If you want to upgrade from an existing previous version, replace `install` by `install --upgrade` in the above commands.

1.5 Install optional packages and external dependencies

- pyPESTO includes multiple convenience methods to simplify parameter estimation for models generated using the toolbox [AMICI](#). To use AMICI, install it via pip:

```
pip3 install amici
```

or, in case of problems, follow the full instructions from the [AMICI documentation](#).

- This package inherently supports optimization using the dlib toolbox. To use it, install dlib via:

```
pip3 install dlib
```

- All external dependencies can be installed through [this shell script](#).

EXAMPLES

We provide a collection of example notebooks to get a better idea of how to use pyPESTO, and illustrate core features. The notebooks can be run locally with an installation of jupyter (`pip install jupyter`), or online on Google Colab or nbviewer, following the links at the top of each notebook. At least an installation of pyPESTO is required, which can be performed by

```
# install if not done yet
!pip install pypesto --quiet
```

Potentially, further dependencies may be required.

The following examples cover typical use cases and should help get a better idea of how to use this package:

2.1 Rosenbrock banana

Here, we perform optimization for the Rosenbrock banana function, which does not require an AMICI model. In particular, we try several ways of specifying derivative information.

```
[ ]: # install if not done yet
# %pip install pypesto --quiet

[1]: import pypesto
import pypesto.visualize as visualize
import numpy as np
import scipy as sp
import matplotlib.pyplot as plt
from mpl_toolkits.mplot3d import Axes3D

%matplotlib inline
```

2.1.1 Define the objective and problem

```
[2]: # first type of objective
objective1 = pypesto.Objective(fun=sp.optimize.rosen,
                               grad=sp.optimize.rosen_der,
                               hess=sp.optimize.rosen_hess)

# second type of objective
def rosen2(x):
    return (sp.optimize.rosen(x),
```

(continues on next page)

(continued from previous page)

```
        sp.optimize.rosen_der(x),
        sp.optimize.rosen_hess(x))
objective2 = pypesto.Objective(fun=rosen2, grad=True, hess=True)

dim_full = 10
lb = -5 * np.ones((dim_full, 1))
ub = 5 * np.ones((dim_full, 1))

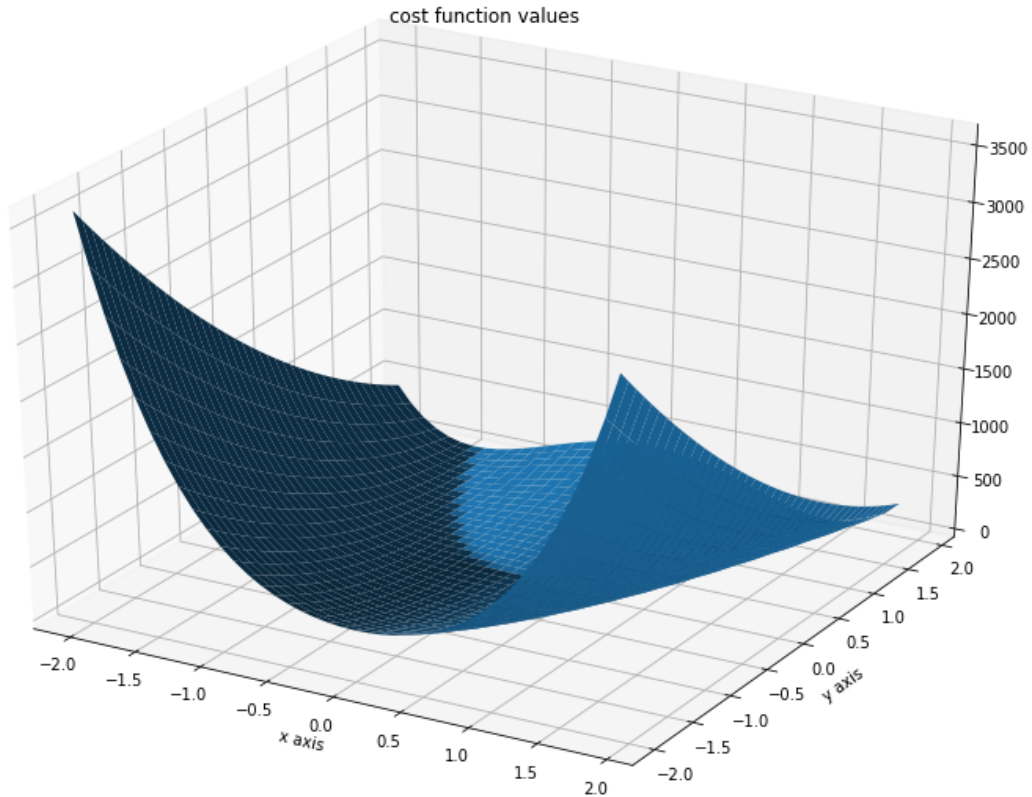
problem1 = pypesto.Problem(objective=objective1, lb=lb, ub=ub)
problem2 = pypesto.Problem(objective=objective2, lb=lb, ub=ub)
```

Illustration

```
[3]: x = np.arange(-2, 2, 0.1)
     y = np.arange(-2, 2, 0.1)
     x, y = np.meshgrid(x, y)
     z = np.zeros_like(x)
     for j in range(0, x.shape[0]):
         for k in range(0, x.shape[1]):
             z[j,k] = objective1([x[j,k], y[j,k]], (0,))
```

```
[4]: fig = plt.figure()
     fig.set_size_inches(*(14,10))
     ax = plt.axes(projection='3d')
     ax.plot_surface(X=x, Y=y, Z=z)
     plt.xlabel('x axis')
     plt.ylabel('y axis')
     ax.set_title('cost function values')
```

```
[4]: Text(0.5, 0.92, 'cost function values')
```



2.1.2 Run optimization

```
[5]: import pypesto.optimize as optimize
```

```
[6]: %%time

# create different optimizers
optimizer_bfgs = optimize.ScipyOptimizer(method='l-bfgs-b')
optimizer_tnc = optimize.ScipyOptimizer(method='TNC')
optimizer_dogleg = optimize.ScipyOptimizer(method='dogleg')

# set number of starts
n_starts = 20

# save optimizer trace
history_options = pypesto.HistoryOptions(trace_record=True)

# Run optimizations for different optimizers
result1_bfgs = optimize.minimize(
    problem=problem1, optimizer=optimizer_bfgs,
    n_starts=n_starts, history_options=history_options)
result1_tnc = optimize.minimize(
    problem=problem1, optimizer=optimizer_tnc,
    n_starts=n_starts, history_options=history_options)
```

(continues on next page)

(continued from previous page)

```

result1_dogleg = optimize.minimize(
    problem=problem1, optimizer=optimizer_dogleg,
    n_starts=n_starts, history_options=history_options)

# Optimize second type of objective
result2 = optimize.minimize(
    problem=problem2, optimizer=optimizer_tnc, n_starts=n_starts)

Function values from history and optimizer do not match: 2.685929315976887, 2.
↳ 9820162443657527
Parameters obtained from history and optimizer do not match: [ 9.81668828e-01  9.
↳ 70664899e-01  9.44081691e-01  8.86185728e-01
  7.98866760e-01  6.27503392e-01  3.49193984e-01  1.00863999e-01
  1.18119992e-02 -4.83096174e-04], [0.98232811 0.9607169  0.93006041 0.86376905 0.
↳ 72679074 0.51464422
  0.25715153 0.03390018 0.0134388  0.00224348]
Function values from history and optimizer do not match: 2.932320470464073, 3.
↳ 104833804292291
Parameters obtained from history and optimizer do not match: [9.85695690e-01 9.
↳ 66998320e-01 9.34405532e-01 8.72211105e-01
  7.61716907e-01 5.82160864e-01 2.90132686e-01 5.88015713e-02
  1.02493152e-02 1.44786818e-04], [9.76820249e-01 9.49203293e-01 9.03611145e-01 8.
↳ 32711736e-01
  6.92021069e-01 4.71244784e-01 2.26981271e-01 1.93600745e-02
  9.06285841e-03 3.00716108e-04]
Function values from history and optimizer do not match: 7.128857018893593, 7.
↳ 737539574292646
Parameters obtained from history and optimizer do not match: [-9.74521002e-01 9.
↳ 48916364e-01 8.98382180e-01 7.95485807e-01
  6.32334509e-01 3.95389632e-01 1.55262583e-01 2.24615758e-02
  9.92812211e-03 4.70538835e-05], [-0.95137113 0.92287756 0.85600385 0.74220324
↳ 0.53469862 0.25223695
  0.05388462 0.01175751 0.01035533 0.00121333]
Function values from history and optimizer do not match: 4.047666500407507, 4.
↳ 8092850089870245
Parameters obtained from history and optimizer do not match: [9.57097378e-01 9.
↳ 15272882e-01 8.35583627e-01 6.92924153e-01
  4.69156347e-01 1.98916115e-01 2.87951418e-02 1.21495892e-02
  1.14276335e-02 2.48487865e-04], [9.37837181e-01 8.73541886e-01 7.61292462e-01 5.
↳ 64720865e-01
  2.84119482e-01 6.17767487e-02 1.53662912e-02 1.54992154e-02
  1.49513982e-02 2.98560604e-04]
Function values from history and optimizer do not match: 4.760963749486806, 5.
↳ 255690010134404
Parameters obtained from history and optimizer do not match: [-0.98990379 0.98886801
↳ 0.98189121 0.96587616 0.93451723 0.87262109
  0.75889559 0.56883791 0.31364781 0.07883034], [-0.99248035 0.99162316 0.
↳ 97889433 0.95364865 0.91078502 0.8261375
  0.68236478 0.45820395 0.17444197 0.01383626]
Function values from history and optimizer do not match: 1.8159939922237558, 2.
↳ 5425135960926237
Parameters obtained from history and optimizer do not match: [9.90583524e-01 9.
↳ 80917081e-01 9.63072632e-01 9.30325108e-01
  8.61713989e-01 7.40678602e-01 5.38268550e-01 2.71328618e-01
  5.43996813e-02 7.89698144e-04], [9.89162276e-01 9.78043570e-01 9.51094059e-01 9.
↳ 02211862e-01
  8.07645490e-01 6.35406055e-01 3.75384767e-01 1.11075371e-01

```

(continues on next page)

(continued from previous page)

```

1.30319964e-02 2.11963742e-04]
Function values from history and optimizer do not match: 2.2546577084566284, 2.
↳ 988463828057193
Parameters obtained from history and optimizer do not match: [9.86890406e-01 9.
↳ 73738159e-01 9.51089323e-01 9.02086672e-01
8.09027663e-01 6.46629154e-01 4.04671023e-01 1.51442890e-01
1.94187285e-02 2.45054194e-04], [9.81148194e-01 9.60640784e-01 9.21690034e-01 8.
↳ 55030060e-01
7.31180374e-01 5.23069013e-01 2.44624625e-01 3.39441804e-02
1.03741576e-02 2.45306769e-05]
Function values from history and optimizer do not match: 0.3545683077008359, 0.
↳ 5906121485206447
Parameters obtained from history and optimizer do not match: [0.99668472 0.99262575 0.
↳ 98945665 0.98129911 0.96532923 0.93081497
0.86315388 0.74328951 0.53910453 0.2736718 ], [0.9963228 0.99215562 0.98514259 0.
↳ 97132273 0.94683482 0.89670025
0.80300196 0.64224614 0.40061592 0.14210795]
Function values from history and optimizer do not match: 1.442951465698237, 2.
↳ 117657844069939
Parameters obtained from history and optimizer do not match: [0.99253701 0.98698288 0.
↳ 97438388 0.94864025 0.89249411 0.79343394
0.62110958 0.37154848 0.12142293 0.00337751], [9.85576055e-01 9.72515609e-01 9.
↳ 52500598e-01 9.14984751e-01
8.40282960e-01 7.07108893e-01 4.93844010e-01 2.19299261e-01
1.80684261e-02 2.39353088e-04]
Function values from history and optimizer do not match: 0.4310215367360306, 0.
↳ 7200757805862191
Parameters obtained from history and optimizer do not match: [0.99728801 0.99265292 0.
↳ 98655945 0.97724776 0.95330363 0.91375386
0.83290125 0.68949822 0.4687524 0.21461214], [0.99666432 0.99530499 0.9871224 0.
↳ 96976884 0.94230384 0.89383977
0.79420195 0.62752848 0.3793222 0.11129682]
Function values from history and optimizer do not match: 6.33997905147026, 7.
↳ 069668392692864
Parameters obtained from history and optimizer do not match: [7.84450616e-01 6.
↳ 10188497e-01 3.64032562e-01 1.19476022e-01
1.25200919e-02 9.74166479e-03 1.00503247e-02 8.51949533e-03
9.92120699e-03 1.97235559e-04], [ 7.13358486e-01 4.93846146e-01 2.05601150e-01 2.
↳ 46828697e-02
1.00531820e-02 8.83759494e-03 9.93584452e-03 1.16356575e-02
1.00772170e-02 -9.19777874e-05]
Function values from history and optimizer do not match: 1.080010188007246, 1.
↳ 638996874292531
Parameters obtained from history and optimizer do not match: [0.99354151 0.98796198 0.
↳ 97743947 0.96147507 0.92290179 0.84825176
0.71159467 0.49318554 0.223647 0.03035961], [0.99093761 0.98310117 0.96952353 0.
↳ 94165684 0.88399848 0.77718421
0.59296742 0.3287277 0.08605952 0.00216266]
Function values from history and optimizer do not match: 6.334069745693479, 7.
↳ 027921368861192
Parameters obtained from history and optimizer do not match: [-0.98264119 0.97390376
↳ 0.94694027 0.8905699 0.79188661 0.62198099
0.37540054 0.12148722 0.01380672 0.00504649], [-0.97385408 0.95844934 0.
↳ 9257917 0.85697013 0.71970238 0.49533252
0.21270446 0.03011495 0.00979574 -0.00651404]

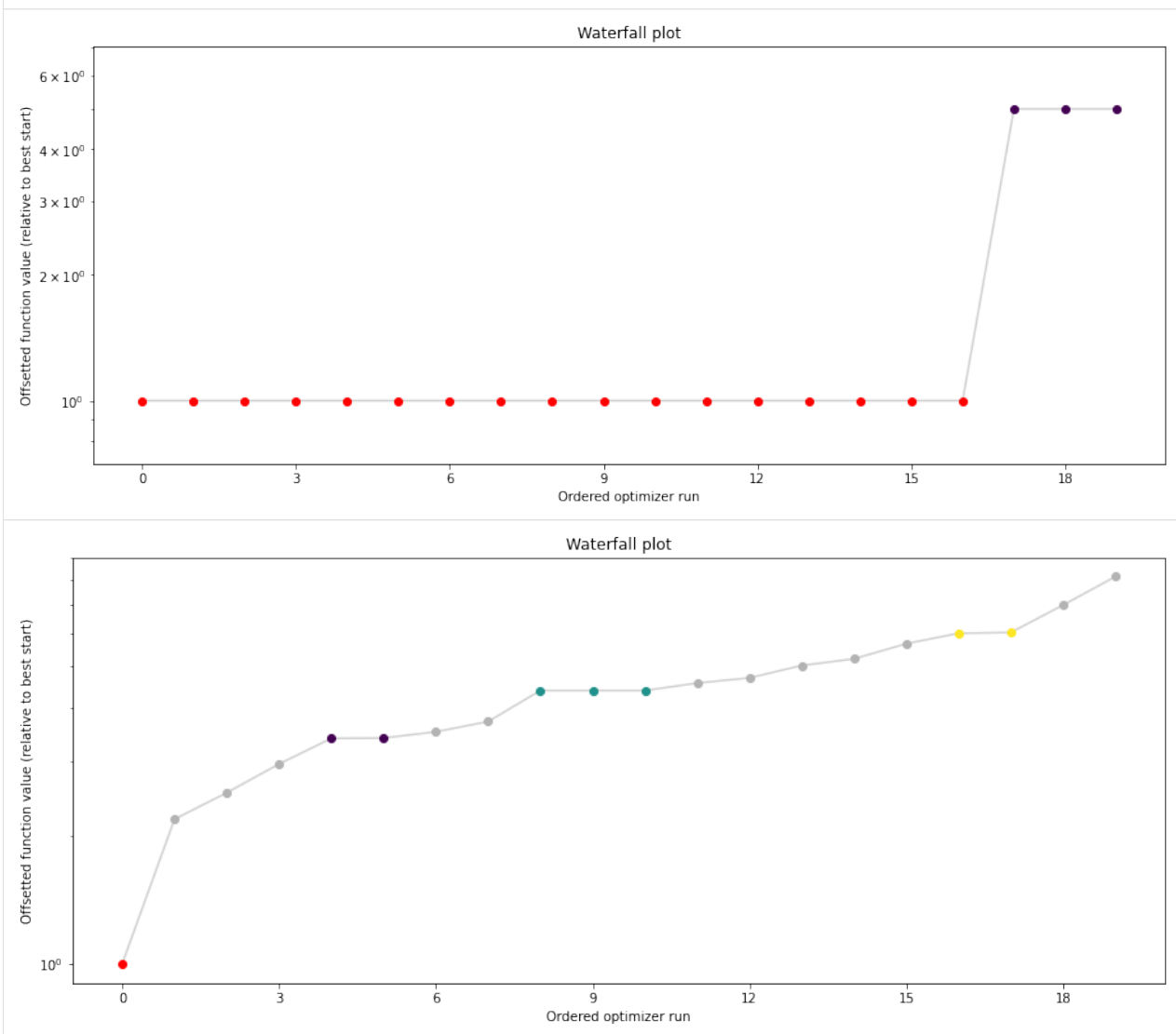
```

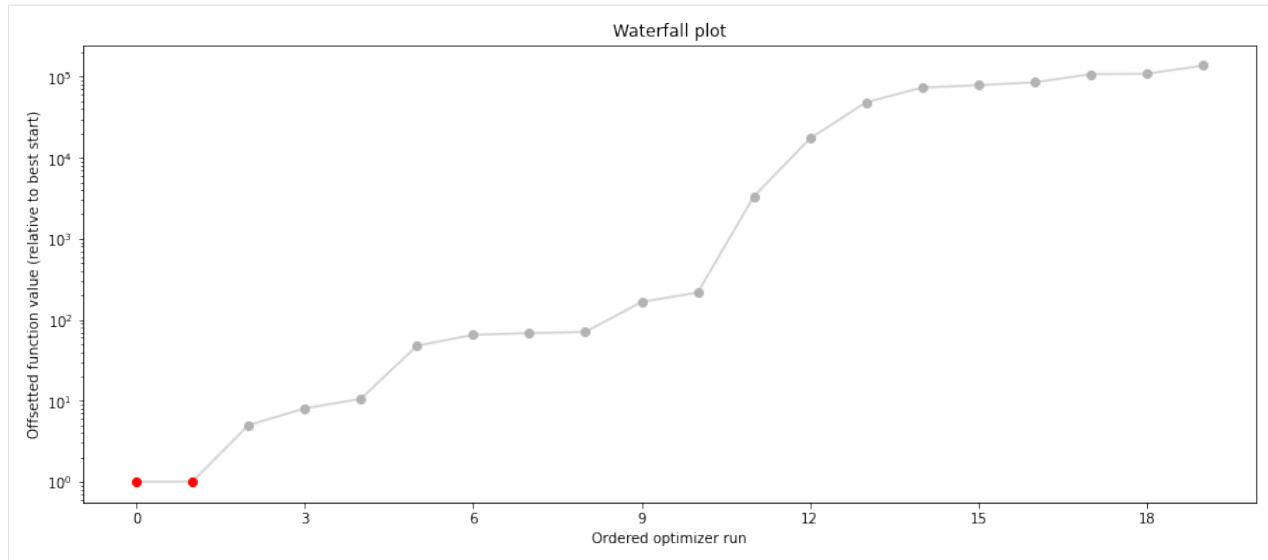
```
CPU times: user 2.74 s, sys: 37.7 ms, total: 2.78 s
Wall time: 2.74 s
```

Visualize and compare optimization results

```
[7]: # plot separated waterfalls
visualize.waterfall(result1_bfgs, size=(15,6))
visualize.waterfall(result1_tnc, size=(15,6))
visualize.waterfall(result1_dogleg, size=(15,6))

[7]: <matplotlib.axes._subplots.AxesSubplot at 0x7fb3be1ba0d0>
```

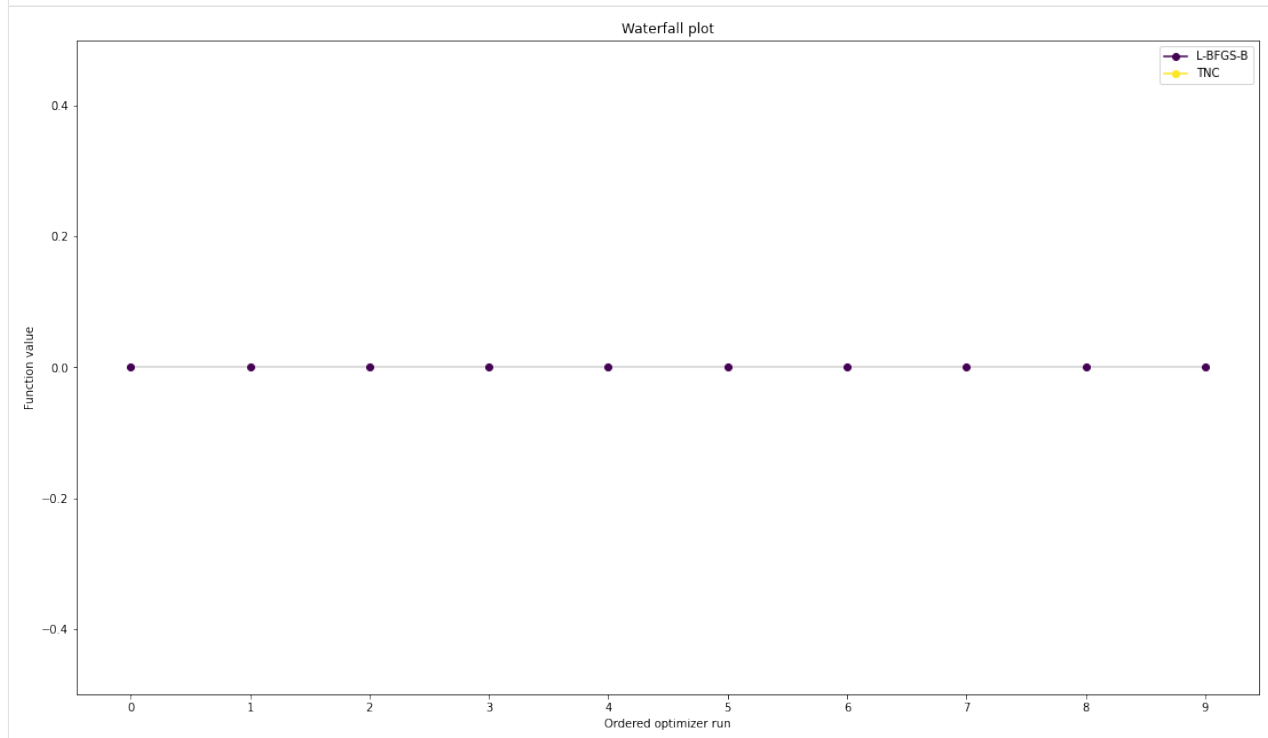




We can now have a closer look, which method performed better: Let's first compare bfgs and TNC, since both methods gave good results. How does the fine convergence look like?

```
[8]: # plot one list of waterfalls
visualize.waterfall([result1_bfgs, result1_tnc],
                    legends=['L-BFGS-B', 'TNC'],
                    start_indices=10,
                    scale_y='lin')
```

```
[8]: <matplotlib.axes._subplots.AxesSubplot at 0x7fb3bf463760>
```



```
[9]: # retrieve second optimum
```

(continues on next page)

(continued from previous page)

```

all_x = result1_bfgs.optimize_result.get_for_key('x')
all_fval = result1_bfgs.optimize_result.get_for_key('fval')
x = all_x[19]
fval = all_fval[19]
print('Second optimum at: ' + str(fval))

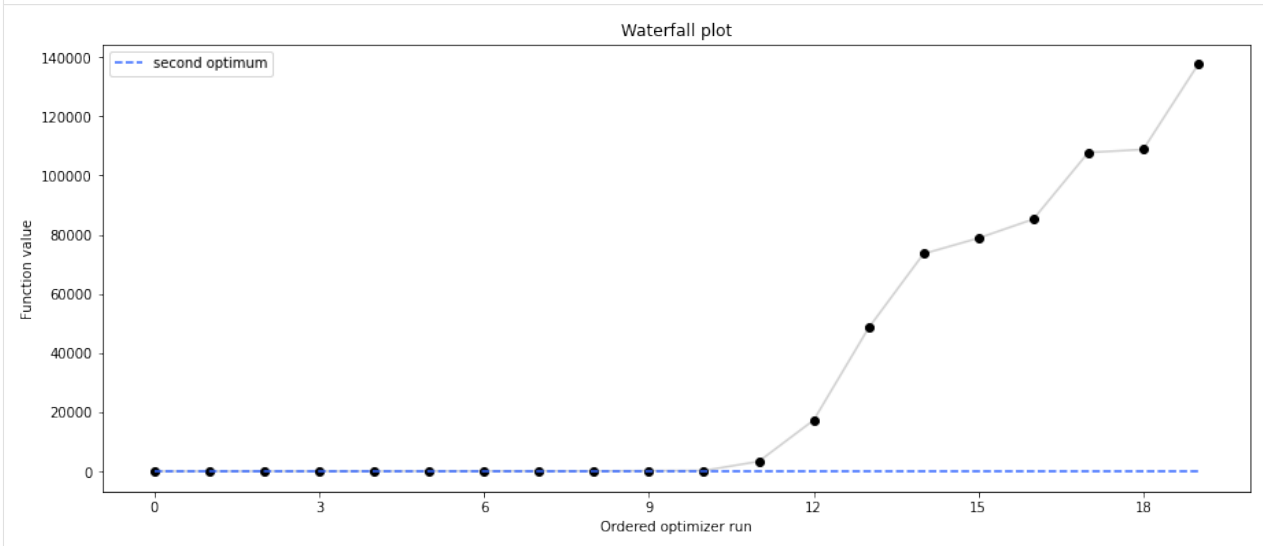
# create a reference point from it
ref = {'x': x, 'fval': fval, 'color': [
    0.2, 0.4, 1., 1.], 'legend': 'second optimum'}
ref = visualize.create_references(ref)

# new waterfall plot with reference point for second optimum
visualize.waterfall(result1_dogleg, size=(15,6),
                    scale_y='lin', y_limits=[-1, 101],
                    reference=ref, colors=[0., 0., 0., 1.])

```

Second optimum at: 3.9865791142048876

[9]: <matplotlib.axes._subplots.AxesSubplot at 0x7fb3bde83940>



2.1.3 Visualize parameters

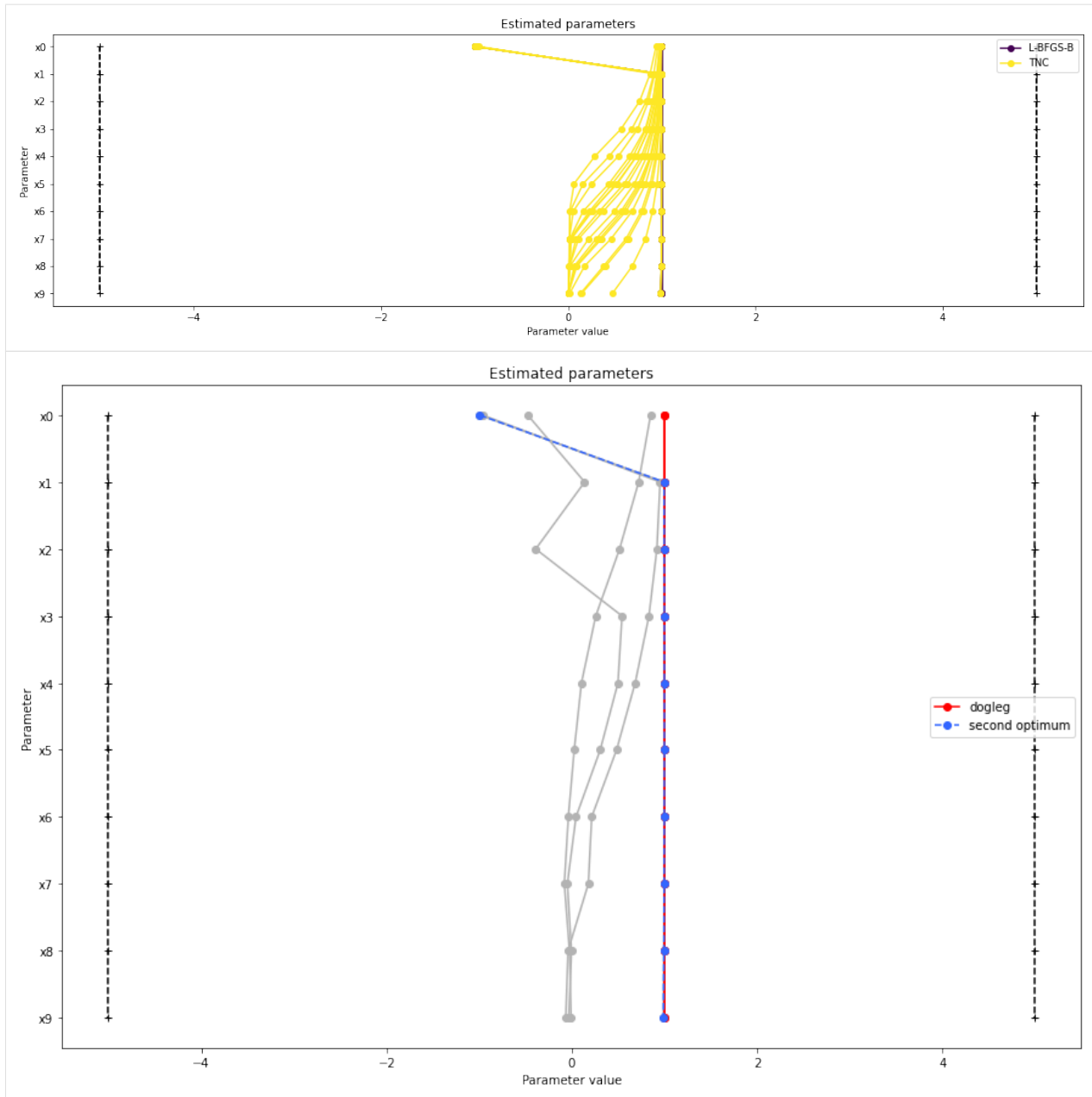
There seems to be a second local optimum. We want to see whether it was also found by the dogleg method

```

[10]: visualize.parameters([result1_bfgs, result1_tnc],
                          legends=['L-BFGS-B', 'TNC'],
                          balance_alpha=False)
visualize.parameters(result1_dogleg,
                    legends='dogleg',
                    reference=ref,
                    size=(15,10),
                    start_indices=[0, 1, 2, 3, 4, 5],
                    balance_alpha=False)

```

[10]: <matplotlib.axes._subplots.AxesSubplot at 0x7fb3bdd5b430>



If the result needs to be examined in more detail, it can easily be exported as a pandas.DataFrame:

```
[11]: df = result1_tnc.optimize_result.as_dataframe(
      ['fval', 'n_fval', 'n_grad', 'n_hess', 'n_res', 'n_sres', 'time'])
      df.head()
```

```
[11]:
```

	fval	n_fval	n_grad	n_hess	n_res	n_sres	time
0	0.590612	101	101	0	0	0	0.052775
1	1.779748	101	101	0	0	0	0.049476
2	2.117658	101	101	0	0	0	0.039615
3	2.542514	101	101	0	0	0	0.064188
4	2.982016	101	101	0	0	0	0.024157

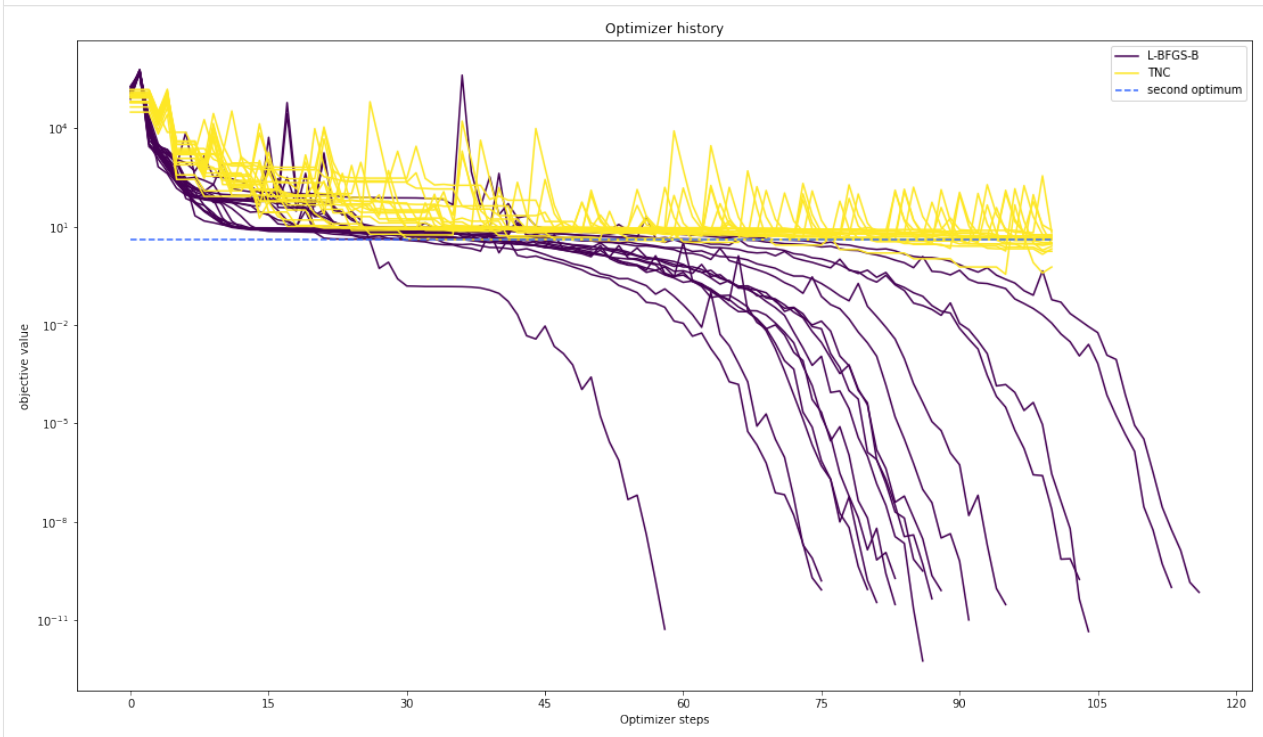
Optimizer history

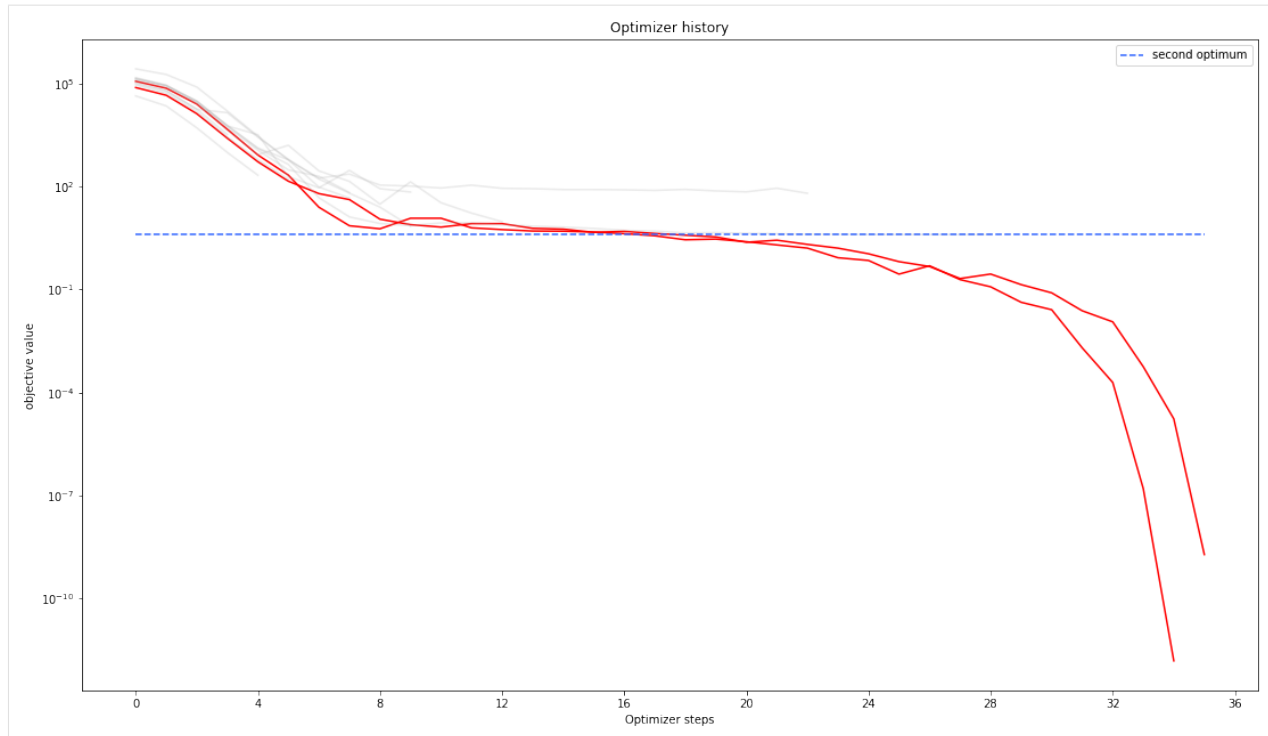
Let's compare optimizer progress over time.

```
[12]: # plot one list of waterfalls
visualize.optimizer_history([result1_bfgs, result1_tnc],
                           legends=['L-BFGS-B', 'TNC'],
                           reference=ref)

# plot one list of waterfalls
visualize.optimizer_history(result1_dogleg,
                           reference=ref)

[12]: <matplotlib.axes._subplots.AxesSubplot at 0x7fb3bdbcc820>
```



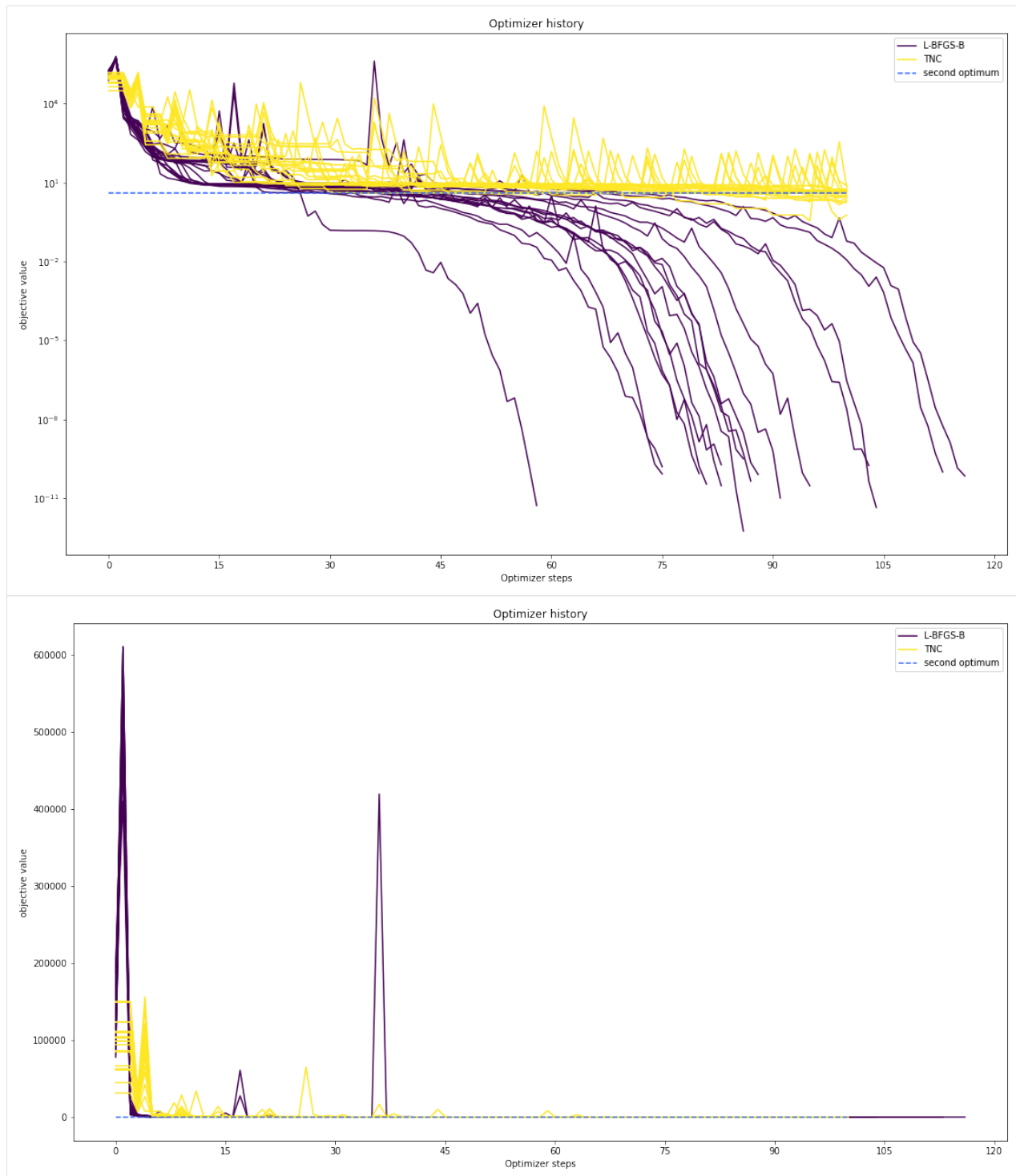


We can also visualize this using other scalings or offsets...

```
[13]: # plot one list of waterfalls
visualize.optimizer_history([result1_bfgs, result1_tnc],
                           legends=['L-BFGS-B', 'TNC'],
                           reference=ref,
                           offset_y=0.)

# plot one list of waterfalls
visualize.optimizer_history([result1_bfgs, result1_tnc],
                           legends=['L-BFGS-B', 'TNC'],
                           reference=ref,
                           scale_y='lin',
                           y_limits=[-1., 11.])

[13]: <matplotlib.axes._subplots.AxesSubplot at 0x7fb3be01d130>
```



2.1.4 Compute profiles

The profiling routine needs a problem, a results object and an optimizer.

Moreover it accepts an index of integer (profile_index), whether or not a profile should be computed.

Finally, an integer (result_index) can be passed, in order to specify the local optimum, from which profiling should be started.

```
[14]: import pypesto.profile as profile
```

```
[15]: %%time

# compute profiles
profile_options = profile.ProfileOptions(min_step_size=0.0005,
    delta_ratio_max=0.05,
    default_step_size=0.005,
    ratio_min=0.01)

result1_bfgs = profile.parameter_profile(
    problem=problem1,
    result=result1_bfgs,
    optimizer=optimizer_bfgs,
    profile_index=np.array([1, 1, 1, 0, 0, 1, 0, 1, 0, 0, 0]),
    result_index=0,
    profile_options=profile_options)

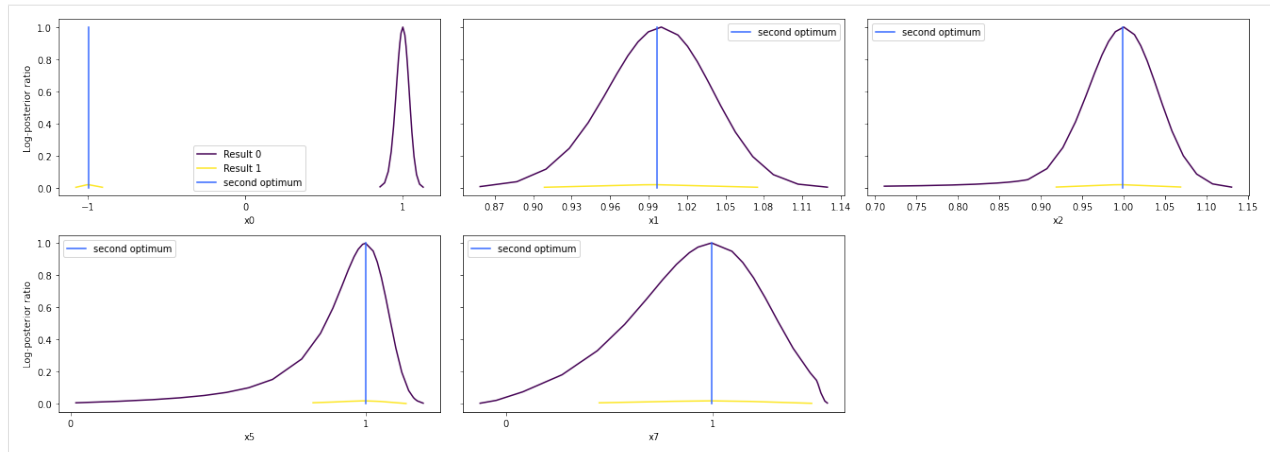
# compute profiles from second optimum
result1_bfgs = profile.parameter_profile(
    problem=problem1,
    result=result1_bfgs,
    optimizer=optimizer_bfgs,
    profile_index=np.array([1, 1, 1, 0, 0, 1, 0, 1, 0, 0, 0]),
    result_index=19,
    profile_options=profile_options)

CPU times: user 1.31 s, sys: 4.28 ms, total: 1.32 s
Wall time: 1.32 s
```

Visualize and analyze results

pypesto offers easy-to-use visualization routines:

```
[16]: # specify the parameters, for which profiles should be computed
ax = visualize.profiles(result1_bfgs, profile_indices = [0,1,2,5,7],
    reference=ref, profile_list_ids=[0, 1])
```



Approximate profiles

When computing the profiles is computationally too demanding, it is possible to employ to at least consider a normal approximation with covariance matrix given by the Hessian or FIM at the optimal parameters.

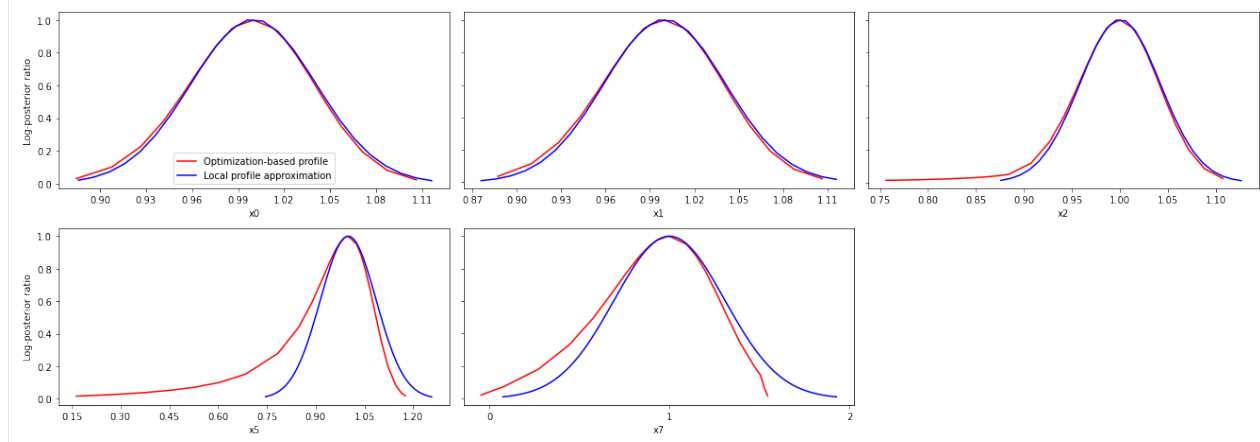
```
[17]: %%time

result1_tnc = profile.approximate_parameter_profile(
    problem=problem1,
    result=result1_bfgs,
    profile_index=np.array([1, 1, 1, 0, 0, 1, 0, 1, 0, 0, 0]),
    result_index=0,
    n_steps=1000)
```

```
CPU times: user 25 ms, sys: 16.3 ms, total: 41.4 ms
Wall time: 24.2 ms
```

These approximate profiles require at most one additional function evaluation, can however yield substantial approximation errors:

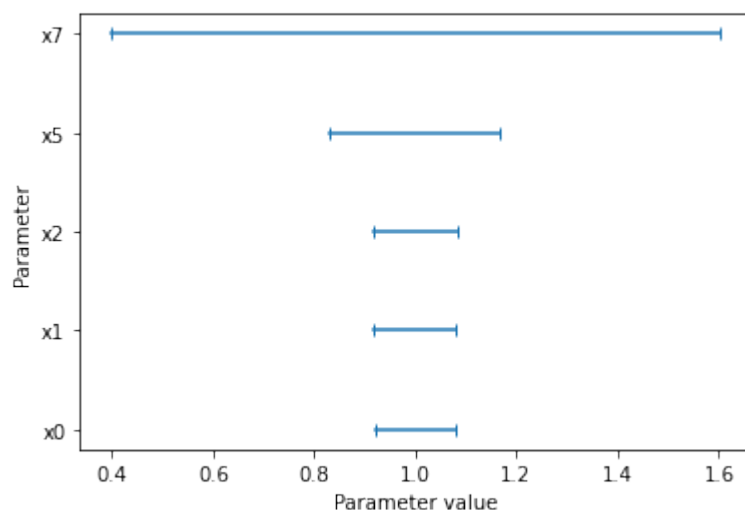
```
[18]: axes = visualize.profiles(
    result1_bfgs, profile_indices = [0,1,2,5,7], profile_list_ids=[0, 2],
    ratio_min=0.01, colors=[(1,0,0,1), (0,0,1,1)],
    legends=["Optimization-based profile", "Local profile approximation"])
```



We can also plot approximate confidence intervals based on profiles:

```
[19]: visualize.profile_cis(
        result1_bfgs, confidence_level=0.95, profile_list=2)

[19]: <matplotlib.axes._subplots.AxesSubplot at 0x7fb3bda13f10>
```



2.2 Conversion reaction

```
[ ]: # install if not done yet
      # !apt install libatlas-base-dev swig
      # %pip install pypesto[amici] --quiet
```

```
[1]: import importlib
import os
import sys
import numpy as np
import amici
import amici.plotting
import pypesto
import pypesto.optimize as optimize
import pypesto.visualize as visualize

# sbml file we want to import
sbml_file = 'conversion_reaction/model_conversion_reaction.xml'
# name of the model that will also be the name of the python module
model_name = 'model_conversion_reaction'
# directory to which the generated model code is written
model_output_dir = 'tmp/' + model_name
```

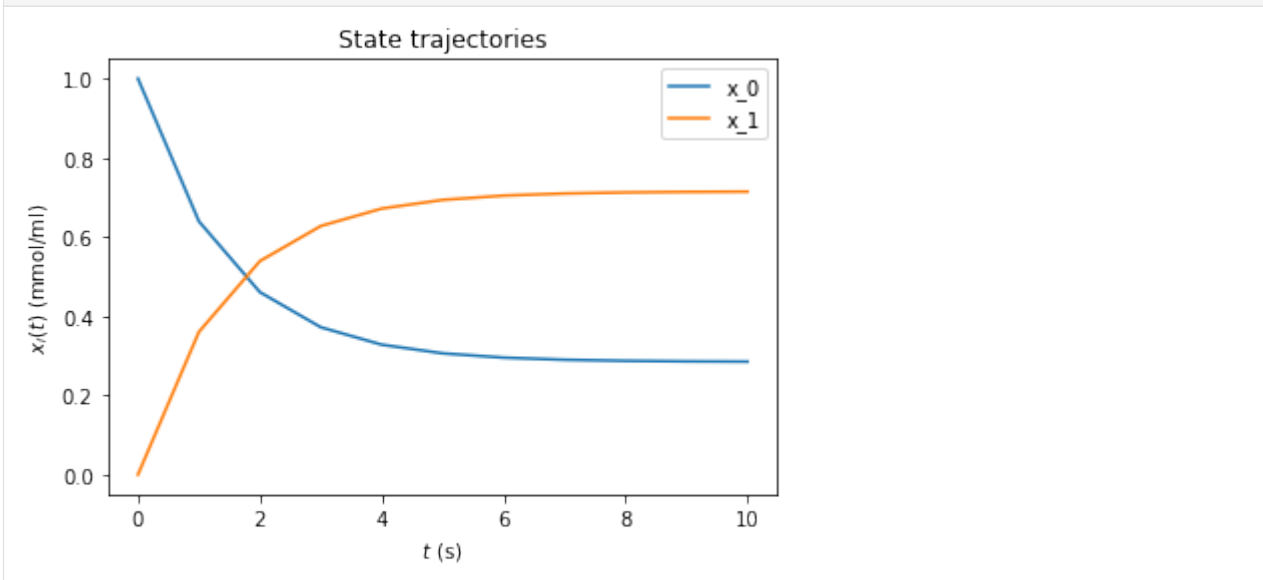
2.2.1 Compile AMICI model

```
[2]: # import sbml model, compile and generate amici module
sbml_importer = amici.SbmlImporter(sbml_file)
sbml_importer.sbml2amici(model_name,
                          model_output_dir,
                          verbose=False)
```

2.2.2 Load AMICI model

```
[3]: # load amici module (the usual starting point later for the analysis)
sys.path.insert(0, os.path.abspath(model_output_dir))
model_module = importlib.import_module(model_name)
model = model_module.getModel()
model.requireSensitivitiesForAllParameters()
model.setTimepoints(np.linspace(0, 10, 11))
model.setParameterScale(amici.ParameterScaling.log10)
model.setParameters([-0.3, -0.7])
solver = model.getSolver()
solver.setSensitivityMethod(amici.SensitivityMethod.forward)
solver.setSensitivityOrder(amici.SensitivityOrder.first)

# how to run amici now:
rdata = amici.runAmiciSimulation(model, solver, None)
amici.plotting.plotStateTrajectories(rdata)
edata = amici.ExpData(rdata, 0.2, 0.0)
```



2.2.3 Optimize

```
[4]: # create objective function from amici model
# pesto.AmiciObjective is derived from pesto.Objective,
# the general pesto objective function class
objective = pypesto.AmiciObjective(model, solver, [edata], 1)

# create optimizer object which contains all information for doing the optimization
optimizer = optimize.ScipyOptimizer(method='ls_trf')

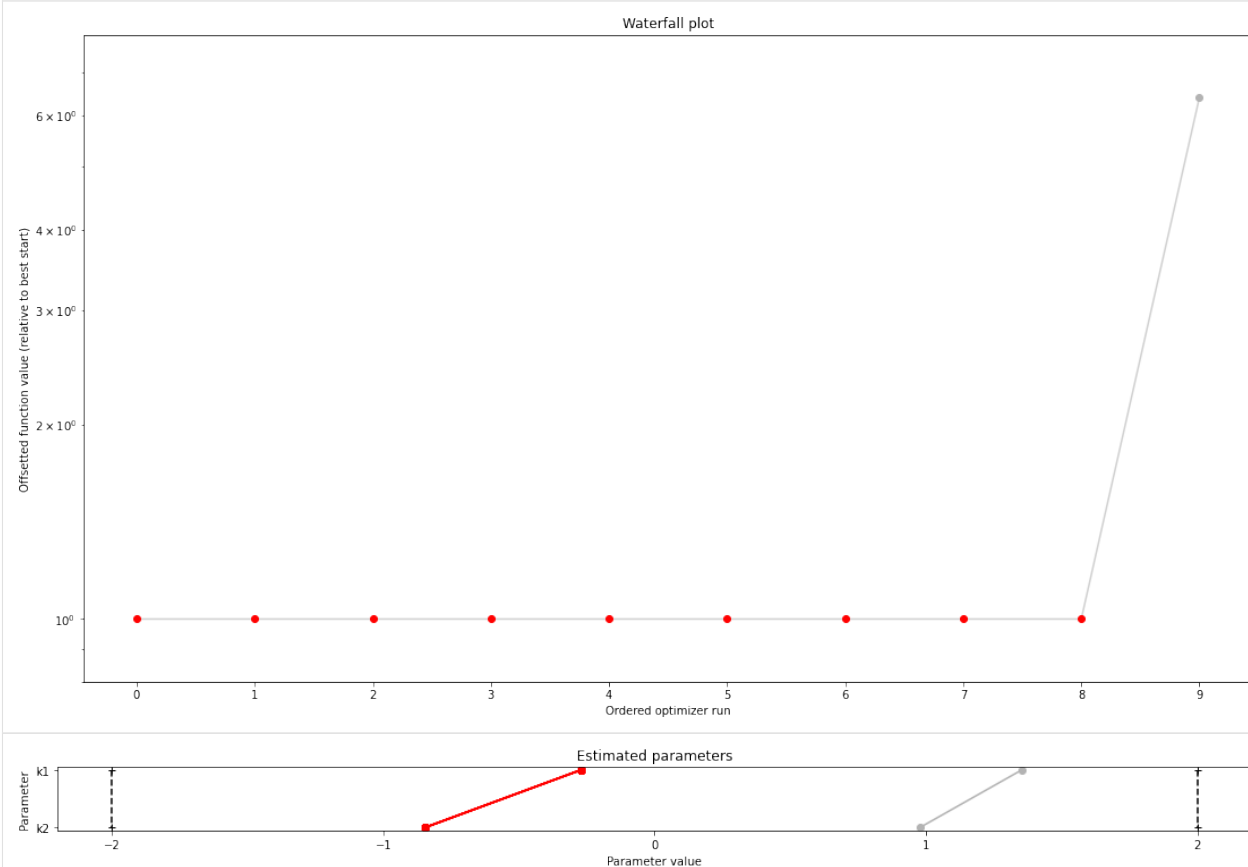
# create problem object containing all information on the problem to be solved
problem = pypesto.Problem(objective=objective,
                           lb=[-2,-2], ub=[2,2])


# do the optimization
result = optimize.minimize(problem=problem,
                           optimizer=optimizer,
                           n_starts=10)
```

2.2.4 Visualize

```
[5]: visualize.waterfall(result)
visualize.parameters(result)
visualize.optimizer_convergence(result)
```

```
[5]: <AxesSubplot:xlabel='fval', ylabel='gradient norm'>
```





2.2.5 Profiles

```
[6]: import pypesto.profile as profile
```

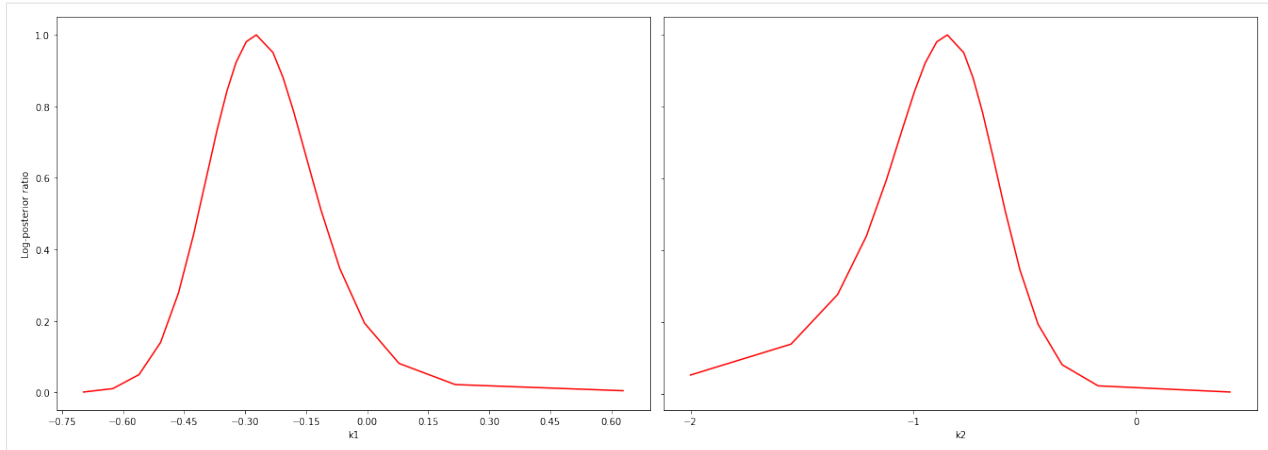
```
profile_options = profile.ProfileOptions(min_step_size=0.0005,
    delta_ratio_max=0.05,
    default_step_size=0.005,
    ratio_min=0.01)
```

```
result = profile.parameter_profile(
    problem=problem,
    result=result,
    optimizer=optimizer,
    profile_index=np.array([1, 1, 1, 0, 0, 1, 0, 1, 0, 0, 0]),
    result_index=0,
    profile_options=profile_options)
```

```
Parameters obtained from history and optimizer do not match: [-0.17103023], [-0.
↪17102486]
```

```
Parameters obtained from history and optimizer do not match: [-0.92272262], [-0.
↪92270649]
```

```
[7]: # specify the parameters, for which profiles should be computed
ax = visualize.profiles(result)
```



2.2.6 Sampling

```
[8]: import pypesto.sample as sample
```

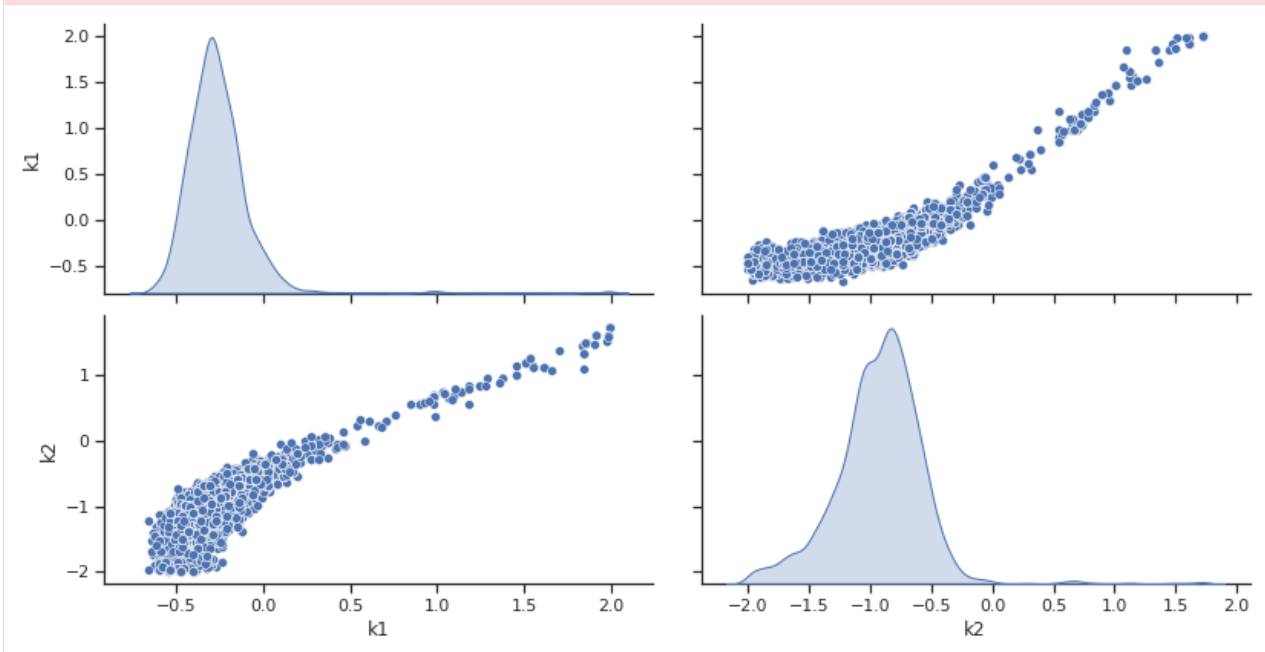
```
sampler = sample.AdaptiveParallelTemperingSampler(
    internal_sampler=sample.AdaptiveMetropolisSampler(),
    n_chains=3)
```

```
result = sample.sample(problem, n_samples=10000, sampler=sampler, result=result)
```

```
100%|| 10000/10000 [00:33<00:00, 295.74it/s]
```

```
[9]: ax = visualize.sampling_scatter(result, size=[13,6])
```

Burn in index not found in the results, the full chain will be shown.
You may want to use, e.g., 'pypesto.sample.geweke_test'.



2.2.7 Predict

```
[10]: # Let's create a function, which predicts the ratio of x_1 and x_0
import pypesto.predict as predict

def ratio_function(amici_output_list):
    # This (optional) function post-processes the results from AMICI and must accept
    # one input:
    # a list of dicts, with the fields t, x, y[, sx, sy - if sensi_orders includes 1]
    # We need to specify the simulation condition: here, we only have one, i.e., it's
    # [0]
    x = amici_output_list[0]['x']
    ratio = x[:,1] / x[:,0]
    # we need to output also at least one simulation condition
    return [ratio]

# create pypesto prediction function
predictor = predict.AmiciPredictor(objective, post_processor=ratio_function, output_
    ids=['ratio'])

# run prediction
prediction = predictor(x=model.getUnscaledParameters())
```

```
[11]: dict(prediction)

[11]: {'conditions': [{'timepoints': array([ 0.,  1.,  2.,  3.,  4.,  5.,  6.,  7.,  8.,  9.
    ..., 10.])},
    'output_ids': ['ratio'],
    'x_names': ['k1', 'k2'],
    'output': array([0.          , 1.95196396, 2.00246152, 2.00290412, 2.00290796,
    2.00290801, 2.00290801, 2.00290799, 2.002908   , 2.00290801,
    2.002908   ]),
    'output_sensi': None}],
    'condition_ids': ['condition_0'],
    'comment': None,
    'parameter_ids': ['k1', 'k2']}
```

2.2.8 Analyze parameter ensembles

```
[12]: # We want to use the sample result to create a prediction
from pypesto.ensemble import ensemble

# first collect some vectors from the sampling result
vectors = result.sample_result.trace_x[0, ::20, :]

# create the collection
my_ensemble = ensemble.Ensemble(vectors,
                                x_names=problem.x_names,
                                ensemble_type=ensemble.EnsembleType.sample,
                                lower_bound=problem.lb,
                                upper_bound=problem.ub)

# we can also perform an approximative identifiability analysis
summary = my_ensemble.compute_summary()
identifiability = my_ensemble.check_identifiability()
print(identifiability.transpose())
```

parameterId	k1	k2
parameterId	k1	k2
lowerBound	-2	-2
upperBound	2	2
ensemble_mean	-0.559689	-0.810604
ensemble_std	0.287255	0.364753
ensemble_median	-0.559689	-0.810604
within lb: 1 std	True	True
within ub: 1 std	True	True
within lb: 2 std	True	True
within ub: 2 std	True	True
within lb: 3 std	True	True
within ub: 3 std	True	True
within lb: perc 5	True	True
within lb: perc 20	True	True
within ub: perc 80	True	True
within ub: perc 95	True	True

```
[13]: # run a prediction
ensemble_prediction = my_ensemble.predict(predictor, prediction_id='ratio_over_time')

# go for some analysis
prediction_summary = ensemble_prediction.compute_summary(percentiles_list=(1, 5, 10,
↪25, 75, 90, 95, 99))
dict(prediction_summary)
```

```
[13]: {'mean': <pypesto.predict.result.PredictionResult at 0x7fe734b68760>,
      'std': <pypesto.predict.result.PredictionResult at 0x7fe734b698b0>,
      'median': <pypesto.predict.result.PredictionResult at 0x7fe734b69d60>,
      'percentile 1': <pypesto.predict.result.PredictionResult at 0x7fe734b69a30>,
      'percentile 5': <pypesto.predict.result.PredictionResult at 0x7fe734b69a60>,
      'percentile 10': <pypesto.predict.result.PredictionResult at 0x7fe734b69640>,
      'percentile 25': <pypesto.predict.result.PredictionResult at 0x7fe734b69610>,
      'percentile 75': <pypesto.predict.result.PredictionResult at 0x7fe734b693d0>,
      'percentile 90': <pypesto.predict.result.PredictionResult at 0x7fe734b69e20>,
      'percentile 95': <pypesto.predict.result.PredictionResult at 0x7fe734b692e0>,
      'percentile 99': <pypesto.predict.result.PredictionResult at 0x7fe734b69730>}
```

2.3 Fixed parameters

In this notebook we will show how to use fixed parameters. Therefore, we employ our Rosenbrock example. We define two problems, where for the first problem all parameters are optimized, and for the second we fix some of them to specified values.

```
[ ]: # install if not done yet
# %pip install pypesto --quiet
```

2.3.1 Define problem

```
[1]: import pypesto
import pypesto.optimize as optimize
import pypesto.visualize as visualize
import numpy as np
import scipy as sp
import matplotlib.pyplot as plt

%matplotlib inline

[2]: objective = pypesto.Objective(fun=sp.optimize.rosen,
                                   grad=sp.optimize.rosen_der,
                                   hess=sp.optimize.rosen_hess)

dim_full = 5
lb = -2 * np.ones((dim_full,1))
ub = 2 * np.ones((dim_full,1))

problem1 = pypesto.Problem(objective=objective, lb=lb, ub=ub)

x_fixed_indices = [1, 3]
x_fixed_vals = [1, 1]
problem2 = pypesto.Problem(objective=objective, lb=lb, ub=ub,
                           x_fixed_indices=x_fixed_indices,
                           x_fixed_vals=x_fixed_vals)
```

2.3.2 Optimize

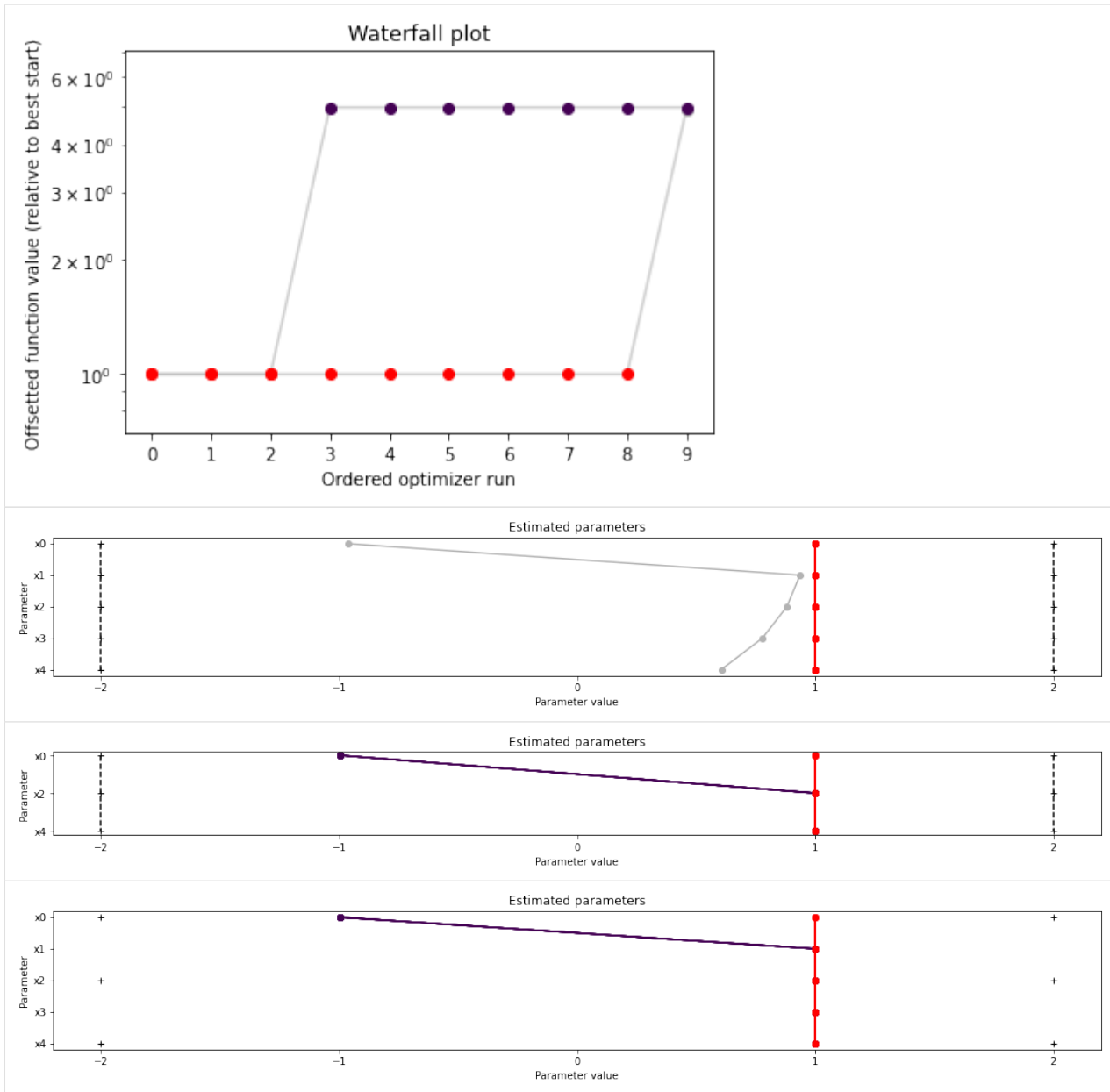
```
[3]: optimizer = optimize.ScipyOptimizer()
n_starts = 10

result1 = optimize.minimize(problem=problem1, optimizer=optimizer,
                             n_starts=n_starts)
result2 = optimize.minimize(problem=problem2, optimizer=optimizer,
                             n_starts=n_starts)
```

2.3.3 Visualize

```
[4]: fig, ax = plt.subplots()
visualize.waterfall(result1, ax)
visualize.waterfall(result2, ax)
visualize.parameters(result1)
visualize.parameters(result2)
visualize.parameters(result2, parameter_indices='all')

[4]: <matplotlib.axes._subplots.AxesSubplot at 0x7ff3da236a20>
```



```
[5]: result1.optimize_result.as_dataframe(['fval', 'x', 'grad'])
```

```
[5]:
```

	fval	x \
0	2.563931e-14	[0.9999999859217336, 0.9999999812160436, 0.999...
1	4.103854e-14	[1.0000000033181213, 1.00000001070042, 1.00000...
2	2.430040e-13	[0.9999999979980921, 0.9999999872750013, 0.999...
3	2.993261e-12	[1.00000000655628785, 1.00000002137366326, 1.000...
4	3.028019e-11	[1.00000002263273202, 0.9999999457510741, 1.000...
5	1.504857e-10	[1.00000008747306284, 1.0000001813929941, 1.0000...
6	3.713657e-10	[1.00000011952242212, 1.0000001771893066, 1.0000...
7	4.012393e-10	[0.9999986079063197, 0.9999988670990364, 0.999...
8	5.247717e-10	[1.0000000368254703, 1.00000009022274876, 0.9999...
9	3.930839e+00	[-0.9620510415103535, 0.9357394330313418, 0.88...

(continues on next page)

(continued from previous page)

```

                                grad
0  [-3.7771869883630873e-06, 3.2004378806360524e-...
1  [-1.6190347383411735e-06, 5.768553691118231e-0...
2  [3.4844693764909735e-06, 4.6873211372756083e-0...
3  [-3.291322500031286e-05, 6.600823794056182e-07...
4  [0.00020321414758544783, -0.000184783444508992...
5  [-2.4037728901340504e-05, -1.168240814877157e-...
6  [0.00024981346612303615, 0.0001962351003382311...
7  [-0.000663297051531534, 0.000537723456872972, ...
8  [-6.555069341760695e-05, 0.0009407121705420637...
9  [-1.109923131625834e-06, 5.109232684041842e-06...

```

```
[6]: result2.optimize_result.as_dataframe(['fval', 'x', 'grad'])
```

```

[6]:      fval                                x  \
0  4.679771e-17  [0.9999999998641961, 1.0, 1.0000000002266116, ...
1  4.825331e-16  [0.9999999995848748, 1.0, 0.9999999991941183, ...
2  1.394704e-14  [1.0000000026325193, 1.0, 0.9999999987812758, ...
3  3.989975e+00  [-0.9949747468838975, 1.0, 0.999999999585671,...
4  3.989975e+00  [-0.9949747461383964, 1.0, 0.9999999963588824,...
5  3.989975e+00  [-0.9949747436177196, 1.0, 0.9999999894437084,...
6  3.989975e+00  [-0.9949747458936441, 1.0, 0.99999997533737, 1...
7  3.989975e+00  [-0.9949747793023977, 1.0, 1.000000023888003, ...
8  3.989975e+00  [-0.9949748033666262, 1.0, 1.0000000080319777,...
9  3.989975e+00  [-0.994974648260114, 1.0, 0.9999999725753793, ...

                                grad
0  [-1.0891474676223493e-07, nan, 2.2706484163692...
1  [-3.329303753527845e-07, nan, -8.0749345757971...
2  [2.1112804950914665e-06, nan, -1.2211616799204...
3  [-4.2116658605095836e-08, nan, -4.151572285811...
4  [5.468066182068299e-07, nan, -3.64839985427999...
5  [2.5380648831507813e-06, nan, -1.0577404068293...
6  [7.40153570877311e-07, nan, -2.471195460075688...
7  [-2.5651750697797127e-05, nan, 2.3935779637870...
8  [-4.466176453288284e-05, nan, 8.0480417566767e...
9  [7.78676721049365e-05, nan, -2.747946901432181...

```

2.4 AMICI Python example “Boehm”

This is an example using the “boehm_ProteomeRes2014.xml” model to demonstrate and test SBML import and AMICI Python interface.

```
[ ]: # install if not done yet
     # !apt install libatlas-base-dev swig
     # %pip install pypesto[amici] --quiet
```

```
[1]: import libsbml
     import importlib
     import amici
     import pypesto
     import os
     import sys
     import numpy as np
```

(continues on next page)

(continued from previous page)

```
import matplotlib.pyplot as plt

# temporarily add the simulate file
sys.path.insert(0, 'boehm_JProteomeRes2014')

from benchmark_import import DataProvider

# sbml file
sbml_file = 'boehm_JProteomeRes2014/boehm_JProteomeRes2014.xml'

# name of the model that will also be the name of the python module
model_name = 'boehm_JProteomeRes2014'

# output directory
model_output_dir = 'tmp/' + model_name
```

2.4.1 The example model

Here we use libsbml to show the reactions and species described by the model (this is independent of AMICI).

```
[2]: sbml_reader = libsbml.SBMLReader()
sbml_doc = sbml_reader.readSBML(os.path.abspath(sbml_file))
sbml_model = sbml_doc.getModel()
dir(sbml_doc)
print(os.path.abspath(sbml_file))
print('Species: ', [s.getId() for s in sbml_model.getListOfSpecies()])

print('\nReactions:')
for reaction in sbml_model.getListOfReactions():
    reactants = ' + '.join(
        ['%s %s'%(int(r.getStoichiometry())
                    if r.getStoichiometry() > 1 else '', r.getSpecies())
         for r in reaction.getListOfReactants()])
    products = ' + '.join(
        ['%s %s'%(int(r.getStoichiometry())
                    if r.getStoichiometry() > 1 else '', r.getSpecies())
         for r in reaction.getListOfProducts()])
    reversible = '<' if reaction.getReversible() else ''
    print('%3s: %10s %1s->%10s\t\t[%s]' % (
        reaction.getId(),
        reactants,
        reversible,
        products,
        libsbml.formulaToL3String(reaction.getKineticLaw().getMath())))

/home/yannik/pypesto/doc/example/boehm_JProteomeRes2014/boehm_JProteomeRes2014.xml
Species:  ['STAT5A', 'STAT5B', 'pApB', 'pApA', 'pBpB', 'nucpApA', 'nucpApB', 'nucpBpB
↪']

Reactions:
v1_v_0:   2 STAT5A  ->      pApA          [cyt * BaF3_Epo * STAT5A^2 * k_phos]
v2_v_1:  STAT5A +  STAT5B  ->      pApB          [cyt * BaF3_Epo * STAT5A *
↪STAT5B * k_phos]
v3_v_2:   2 STAT5B  ->      pBpB          [cyt * BaF3_Epo * STAT5B^2 * k_phos]
```

(continues on next page)

(continued from previous page)

```

v4_v_3:      pApA  ->   nucpApA      [cyt * k_imp_homo * pApA]
v5_v_4:      pApB  ->   nucpApB      [cyt * k_imp_hetero * pApB]
v6_v_5:      pBpB  ->   nucpBpB      [cyt * k_imp_homo * pBpB]
v7_v_6:      nucpApA -> 2 STAT5A      [nuc * k_exp_homo * nucpApA]
v8_v_7:      nucpApB -> STAT5A + STAT5B [nuc * k_exp_hetero * nucpApB]
v9_v_8:      nucpBpB -> 2 STAT5B      [nuc * k_exp_homo * nucpBpB]

```

2.4.2 Importing an SBML model, compiling and generating an AMICI module

Before we can use AMICI to simulate our model, the SBML model needs to be translated to C++ code. This is done by `amici.SbmlImporter`.

```
[3]: # Create an SbmlImporter instance for our SBML model
sbml_importer = amici.SbmlImporter(sbml_file)
```

In this example, we want to specify fixed parameters, observables and a σ parameter. Unfortunately, the latter two are not part of the [SBML standard](#). However, they can be provided to `amici.SbmlImporter.sbml2amici` as demonstrated in the following.

Constant parameters

Constant parameters, i.e. parameters with respect to which no sensitivities are to be computed (these are often parameters specifying a certain experimental condition) are provided as a list of parameter names.

```
[4]: constantParameters = ['ratio', 'specC17']
```

Observables

We used SBML's `AssignmentRule` http://sbml.org/Software/libSBML/5.13.0/docs/python-api/classlibsbml_1_1_rule.html as a non-standard way to specify *Model outputs* within the SBML file. These rules need to be removed prior to the model import (AMICI does at this time not support these Rules). This can be easily done using `amici.assignmentRules2observables()`.

In this example, we introduced parameters named `observable_*` as targets of the observable `AssignmentRules`. Where applicable we have `observable_*` `sigma` parameters for σ parameters (see below).

```
[5]: # Retrieve model output names and formulae from AssignmentRules and remove the
↳respective rules
observables = amici.assignmentRules2observables(
    sbml_importer.sbml, # the libsbml model object
    filter_function=lambda variable: variable.getId().startswith('observable_')
↳and not variable.getId().endswith('_sigma')
)
print('Observables:', observables)

Observables: {'observable_pSTAT5A_rel': {'name': 'observable_pSTAT5A_rel', 'formula':
↳'(100 * pApB + 200 * pApA * specC17) / (pApB + STAT5A * specC17 + 2 * pApA *
↳specC17)'}, 'observable_pSTAT5B_rel': {'name': 'observable_pSTAT5B_rel', 'formula':
↳'-(100 * pApB - 200 * pBpB * (specC17 - 1)) / (STAT5B * (specC17 - 1) - pApB + 2 *
↳pBpB * (specC17 - 1))'}, 'observable_rSTAT5A_rel': {'name': 'observable_rSTAT5A_rel
↳', 'formula': '(100 * pApB + 100 * STAT5A * specC17 + 200 * pApA * specC17) / (2 *
↳pApB + STAT5A * specC17 + 2 * pApA * specC17 - STAT5B * (specC17 - 1) - 2 * pBpB *
↳(specC17 - 1))'}}
```

σ parameters

To specify measurement noise as a parameter, we simply provide a dictionary with (preexisting) parameter names as keys and a list of observable names as values to indicate which sigma parameter is to be used for which observable.

```
[6]: sigma_vals = ['sd_pSTAT5A_rel', 'sd_pSTAT5B_rel', 'sd_rSTAT5A_rel']
observable_names = observables.keys()
sigmas = dict(zip(list(observable_names), sigma_vals))
print(sigmas)

{'observable_pSTAT5A_rel': 'sd_pSTAT5A_rel', 'observable_pSTAT5B_rel': 'sd_pSTAT5B_rel',
 'observable_rSTAT5A_rel': 'sd_rSTAT5A_rel'}
```

Generating the module

Now we can generate the python module for our model. `amici.SbmlImporter.sbml2amici` will symbolically derive the sensitivity equations, generate C++ code for model simulation, and assemble the python module.

```
[7]: sbml_importer.sbml2amici(model_name,
                             model_output_dir,
                             verbose=False,
                             observables=observables,
                             constantParameters=constantParameters,
                             sigmas=sigmas,
                             )
```

Importing the module and loading the model

If everything went well, we need to add the previously selected model output directory to our PYTHON_PATH and are then ready to load newly generated model:

```
[8]: sys.path.insert(0, os.path.abspath(model_output_dir))
model_module = importlib.import_module(model_name)
```

And get an instance of our model from which we can retrieve information such as parameter names:

```
[9]: model = model_module.getModel()

print("Model parameters:", list(model.getParameterIds()))
print("Model outputs:    ", list(model.getObservableIds()))
print("Model states:     ", list(model.getStateIds()))

Model parameters: ['Epo_degradation_BaF3', 'k_exp_hetero', 'k_exp_homo', 'k_imp_hetero',
 'k_imp_homo', 'k_phos', 'sd_pSTAT5A_rel', 'sd_pSTAT5B_rel', 'sd_rSTAT5A_rel']
Model outputs:    ['observable_pSTAT5A_rel', 'observable_pSTAT5B_rel', 'observable_rSTAT5A_rel']
Model states:     ['STAT5A', 'STAT5B', 'pApB', 'pApA', 'pBpB', 'nucpApA', 'nucpApB',
 'nucpBpB']
```

2.4.3 Running simulations and analyzing results

After importing the model, we can run simulations using `amici.runAmiciSimulation`. This requires a `Model` instance and a `Solver` instance. Optionally you can provide measurements inside an `ExpData` instance, as shown later in this notebook.

```
[10]: h5_file = 'boehm_JProteomeRes2014/data_boehm_JProteomeRes2014.h5'
      dp = DataProvider(h5_file)

[11]: # set timepoints for which we want to simulate the model
      timepoints = amici.DoubleVector(dp.get_timepoints())
      model.setTimepoints(timepoints)

      # set fixed parameters for which we want to simulate the model
      model.setFixedParameters(amici.DoubleVector(np.array([0.693, 0.107])))

      # set parameters to optimal values found in the benchmark collection
      model.setParameterScale(2)
      model.setParameters(amici.DoubleVector(np.array([
          -1.568917588,
          -4.999704894,
          -2.209698782,
          -1.786006548,
          4.990114009,
          4.197735488,
          0.585755271,
          0.818982819,
          0.498684404,
      ])))

      # Create solver instance
      solver = model.getSolver()

      # Run simulation using model parameters from the benchmark collection and default_
      ↪ solver options
      rdata = amici.runAmiciSimulation(model, solver)

[12]: # Create edata
      edata = amici.ExpData(rdata, 1.0, 0)

      # set observed data
      edata.setObservedData(amici.DoubleVector(dp.get_measurements()[0][:, 0]), 0)
      edata.setObservedData(amici.DoubleVector(dp.get_measurements()[0][:, 1]), 1)
      edata.setObservedData(amici.DoubleVector(dp.get_measurements()[0][:, 2]), 2)

      # set standard deviations to optimal values found in the benchmark collection
      edata.setObservedDataStdDev(amici.DoubleVector(np.array(16*[10**0.585755271])), 0)
      edata.setObservedDataStdDev(amici.DoubleVector(np.array(16*[10**0.818982819])), 1)
      edata.setObservedDataStdDev(amici.DoubleVector(np.array(16*[10**0.498684404])), 2)

[13]: rdata = amici.runAmiciSimulation(model, solver, edata)

      print('Chi2 value reported in benchmark collection: 47.9765479')
      print('chi2 value using AMICI:')
      print(rdata['chi2'])
```

```
Chi2 value reported in benchmark collection: 47.9765479
chi2 value using AMICI:
47.97654321200259
```

2.4.4 Run optimization using pyPESTO

```
[14]: # create objective function from amici model
# pesto.AmiciObjective is derived from pesto.Objective,
# the general pesto objective function class

model.requireSensitivitiesForAllParameters()

solver.setSensitivityMethod(amici.SensitivityMethod_forward)
solver.setSensitivityOrder(amici.SensitivityOrder_first)

objective = pypesto.AmiciObjective(model, solver, [edata], 1)

[15]: import pypesto.optimize as optimize

# create optimizer object which contains all information for doing the optimization
optimizer = optimize.ScipyOptimizer()

optimizer.solver = 'bfgs'

[16]: # create problem object containing all information on the problem to be solved
x_names = ['x' + str(j) for j in range(0, 9)]
problem = pypesto.Problem(objective=objective,
                           lb=-5*np.ones((9)), ub=5*np.ones((9)),
                           x_names=x_names)

[17]: # do the optimization
result = optimize.minimize(problem=problem,
                           optimizer=optimizer,
                           n_starts=10) # 200

0%|          | 0/10 [00:00<?, ?it/s][Warning] AMICI:CVODES:CNode:ERR_FAILURE: AMICI_
↳ERROR: in module CVODES in function CNode : At t = 27.1575 and h = 3.02895e-06, the_
↳error test failed repeatedly or with |h| = hmin.
[Warning] AMICI:simulation: AMICI forward simulation failed at t = 27.157468:
AMICI failed to integrate the forward problem

[Warning] AMICI:CVODES:CNode:ERR_FAILURE: AMICI ERROR: in module CVODES in function_
↳CNode : At t = 27.1575 and h = 3.02895e-06, the error test failed repeatedly or_
↳with |h| = hmin.
[Warning] AMICI:simulation: AMICI forward simulation failed at t = 27.157468:
AMICI failed to integrate the forward problem

[Warning] AMICI:CVODES:CNode:ERR_FAILURE: AMICI ERROR: in module CVODES in function_
↳CNode : At t = 27.1575 and h = 3.02895e-06, the error test failed repeatedly or_
↳with |h| = hmin.
[Warning] AMICI:simulation: AMICI forward simulation failed at t = 27.157468:
AMICI failed to integrate the forward problem
```

(continues on next page)

(continued from previous page)

```

20%|          | 2/10 [00:04<00:16, 2.01s/it][Warning] AMICI:CVODES:Cvode:ERR_FAILURE:
↳AMICI ERROR: in module CVODES in function Cvode : At t = 198.1 and h = 2.52411e-05,
↳the error test failed repeatedly or with |h| = hmin.
[Warning] AMICI:simulation: AMICI forward simulation failed at t = 198.099706:
AMICI failed to integrate the forward problem

[Warning] AMICI:CVODES:Cvode:ERR_FAILURE: AMICI ERROR: in module CVODES in function
↳Cvode : At t = 197.924 and h = 2.91098e-05, the error test failed repeatedly or
↳with |h| = hmin.
[Warning] AMICI:simulation: AMICI forward simulation failed at t = 197.924166:
AMICI failed to integrate the forward problem

[Warning] AMICI:CVODES:Cvode:ERR_FAILURE: AMICI ERROR: in module CVODES in function
↳Cvode : At t = 197.924 and h = 2.91098e-05, the error test failed repeatedly or
↳with |h| = hmin.
[Warning] AMICI:simulation: AMICI forward simulation failed at t = 197.924166:
AMICI failed to integrate the forward problem

[Warning] AMICI:CVODES:Cvode:ERR_FAILURE: AMICI ERROR: in module CVODES in function
↳Cvode : At t = 197.924 and h = 2.91098e-05, the error test failed repeatedly or
↳with |h| = hmin.
[Warning] AMICI:simulation: AMICI forward simulation failed at t = 197.924166:
AMICI failed to integrate the forward problem

30%|          | 3/10 [00:05<00:13, 1.92s/it][Warning] AMICI:CVODES:Cvode:ERR_FAILURE:
↳AMICI ERROR: in module CVODES in function Cvode : At t = 125.014 and h = 1.7682e-05,
↳ the error test failed repeatedly or with |h| = hmin.
[Warning] AMICI:simulation: AMICI forward simulation failed at t = 125.014377:
AMICI failed to integrate the forward problem

[Warning] AMICI:CVODES:Cvode:ERR_FAILURE: AMICI ERROR: in module CVODES in function
↳Cvode : At t = 125.014 and h = 1.7682e-05, the error test failed repeatedly or with
↳|h| = hmin.
[Warning] AMICI:simulation: AMICI forward simulation failed at t = 125.014377:
AMICI failed to integrate the forward problem

[Warning] AMICI:CVODES:Cvode:ERR_FAILURE: AMICI ERROR: in module CVODES in function
↳Cvode : At t = 125.014 and h = 1.7682e-05, the error test failed repeatedly or with
↳|h| = hmin.
[Warning] AMICI:simulation: AMICI forward simulation failed at t = 125.014377:
AMICI failed to integrate the forward problem

50%|          | 5/10 [00:08<00:08, 1.74s/it][Warning] AMICI:CVODES:Cvode:ERR_FAILURE:
↳AMICI ERROR: in module CVODES in function Cvode : At t = 162.24 and h = 3.05789e-06,
↳ the error test failed repeatedly or with |h| = hmin.
[Warning] AMICI:simulation: AMICI forward simulation failed at t = 162.239689:
AMICI failed to integrate the forward problem

[Warning] AMICI:CVODES:Cvode:ERR_FAILURE: AMICI ERROR: in module CVODES in function
↳Cvode : At t = 162.24 and h = 3.05789e-06, the error test failed repeatedly or with
↳|h| = hmin.
[Warning] AMICI:simulation: AMICI forward simulation failed at t = 162.239689:
AMICI failed to integrate the forward problem

70%|          | 7/10 [00:18<00:08, 2.96s/it][Warning] AMICI:CVODES:Cvode:ERR_FAILURE:
↳AMICI ERROR: in module CVODES in function Cvode : At t = 25.5245 and h = 5.70238e-
↳06, the error test failed repeatedly or with |h| = hmin.

```

(continues on next page)

(continued from previous page)

```
[Warning] AMICI:simulation: AMICI forward simulation failed at t = 25.524541:
AMICI failed to integrate the forward problem

[Warning] AMICI:CVODES:CVode:ERR_FAILURE: AMICI ERROR: in module CVODES in function_
↳CVode : At t = 25.5245 and h = 5.70238e-06, the error test failed repeatedly or_
↳with |h| = hmin.
[Warning] AMICI:simulation: AMICI forward simulation failed at t = 25.524541:
AMICI failed to integrate the forward problem

100%|| 10/10 [00:23<00:00, 2.37s/it]
```

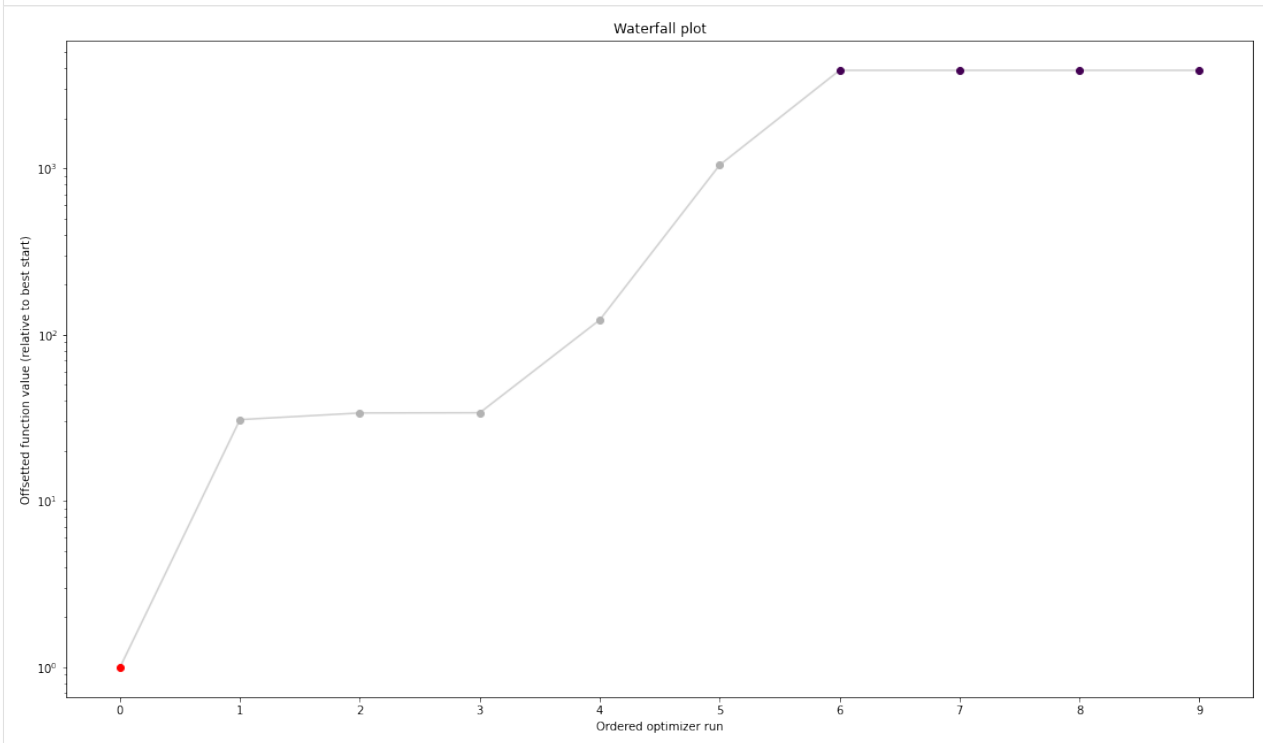
2.4.5 Visualization

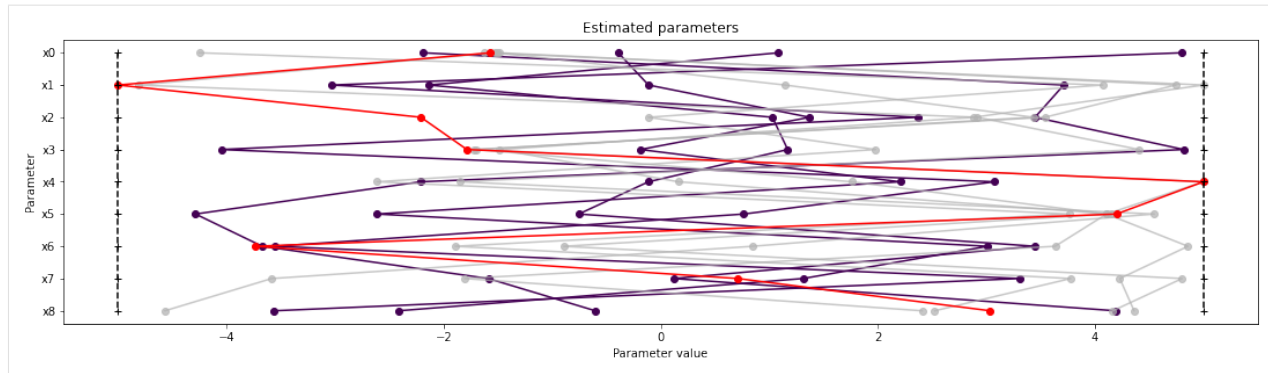
Create waterfall and parameter plot

```
[18]: # waterfall, parameter space,
import pypesto.visualize as visualize

visualize.waterfall(result)
visualize.parameters(result)

[18]: <AxesSubplot:title={'center':'Estimated parameters'}, xlabel='Parameter value',_
↳ylabel='Parameter'>
```





2.5 Model import using the Petab format

In this notebook, we illustrate how to use `pyPESTO` together with `PETab` and `AMICI`. We employ models from the benchmark collection, which we first download:

```
[ ]: # install if not done yet
# !apt install libatlas-base-dev swig
# %pip install pypesto[amici,petab] --quiet
```

```
[1]: import pypesto
import pypesto.petab
import pypesto.optimize as optimize
import pypesto.visualize as visualize
import amici
import petab

import os
import numpy as np
import matplotlib.pyplot as plt

%matplotlib inline

!git clone --depth 1 https://github.com/Benchmarking-Initiative/Benchmark-Models-
↳PETab.git tmp/benchmark-models || (cd tmp/benchmark-models && git pull)

folder_base = "tmp/benchmark-models/Benchmark-Models/"

fatal: destination path 'tmp/benchmark-models' already exists and is not an empty_
↳directory.
Already up to date.
```


2.5.1 Import

Manage PEtab model

A PEtab problem comprises all the information on the model, the data and the parameters to perform parameter estimation. We import a model as a `petab.Problem`.

```
[2]: # a collection of models that can be simulated

#model_name = "Zheng_PNAS2012"
model_name = "Boehm_JProteomeRes2014"
#model_name = "Fujita_SciSignal2010"
#model_name = "Sneyd_PNAS2002"
#model_name = "Borghans_BiophysChem1997"
#model_name = "Elowitz_Nature2000"
#model_name = "Crauste_CellSystems2017"
#model_name = "Lucarelli_CellSystems2018"
#model_name = "Schwen_PONE2014"
#model_name = "Blasi_CellSystems2016"

# the yaml configuration file links to all needed files
yaml_config = os.path.join(folder_base, model_name, model_name + '.yaml')

# create a petab problem
petab_problem = petab.Problem.from_yaml(yaml_config)
```

Import model to AMICI

The model must be imported to pyPESTO and AMICI. Therefore, we create a `pypesto.PetabImporter` from the problem, and create an AMICI model.

```
[3]: importer = pypesto.petab.PetabImporter(petab_problem)

model = importer.create_model()

# some model properties
print("Model parameters:", list(model.getParameterIds()), '\n')
print("Model const parameters:", list(model.getFixedParameterIds()), '\n')
print("Model outputs:      ", list(model.getObservableIds()), '\n')
print("Model states:       ", list(model.getStateIds()), '\n')

Using existing amici model in folder /Users/pauljonasjost/Documents/GitHub_Folders/
↳ pyPESTO/doc/example/amici_models/Boehm_JProteomeRes2014.

Model parameters: ['Epo_degradation_BaF3', 'k_exp_hetero', 'k_exp_homo', 'k_imp_hetero',
↳ 'k_imp_homo', 'k_phos', 'ratio', 'specC17', 'noiseParameter1_pSTAT5A_rel',
↳ 'noiseParameter1_pSTAT5B_rel', 'noiseParameter1_rSTAT5A_rel']

Model const parameters: []

Model outputs:      ['pSTAT5A_rel', 'pSTAT5B_rel', 'rSTAT5A_rel']

Model states:       ['STAT5A', 'STAT5B', 'pApB', 'pApA', 'pBpB', 'nucpApA', 'nucpApB',
↳ 'nucpBpB']
```

Create objective function

To perform parameter estimation, we need to define an objective function, which integrates the model, data, and noise model defined in the PETab problem.

```
[4]: import libsbml
converter_config = libsbml.SBMLLocalParameterConverter()\
    .getDefaultProperties()
petab_problem.sbml_document.convert(converter_config)

obj = importer.create_objective()

# for some models, hyperparameters need to be adjusted
#obj.amici_solver.setMaxSteps(10000)
#obj.amici_solver.setRelativeTolerance(1e-7)
#obj.amici_solver.setAbsoluteTolerance(1e-7)

Using existing amici model in folder /Users/pauljonasjost/Documents/GitHub_Folders/
↳pyPESTO/doc/example/amici_models/Boehm_JProteomeRes2014.
```

We can request variable derivatives via `sensi_orders`, or function values or residuals as specified via `mode`. Passing `return_dict`, we obtain the direct result of the AMICI simulation.

```
[5]: ret = obj(petab_problem.x_nominal_scaled, mode='mode_fun', sensi_orders=(0,1), return_
↳dict=True)
print(ret)

{'fval': 138.22199566457704, 'grad': array([ 2.20546436e-02,  5.53227499e-02,  5.
↳78876640e-03,  5.42272184e-03,
      -4.51595808e-05,  7.91009669e-03,  0.00000000e+00,  1.07876837e-02,
      2.40388572e-02,  1.91925085e-02,  0.00000000e+00]), 'rdatas': [<amici.numpy.
↳ReturnDataView object at 0x7fdb9a293c40>]}
```

The problem defined in PETab also defines the fixing of parameters, and parameter bounds. This information is contained in a `pypesto.Problem`.

```
[6]: problem = importer.create_problem(obj)
```

In particular, the problem accounts for the fixing of parameters.

```
[7]: print(problem.x_fixed_indices, problem.x_free_indices)

[6, 10] [0, 1, 2, 3, 4, 5, 7, 8, 9]
```

The problem creates a copy of the objective function that takes into account the fixed parameters. The objective function is able to calculate function values and derivatives. A finite difference check whether the computed gradient is accurate:

```
[8]: objective = problem.objective
ret = objective(petab_problem.x_nominal_free_scaled, sensi_orders=(0,1))
print(ret)

(138.22199566457704, array([ 2.20546436e-02,  5.53227499e-02,  5.78876640e-03,  5.
↳42272184e-03,
      -4.51595808e-05,  7.91009669e-03,  1.07876837e-02,  2.40388572e-02,
      1.91925085e-02]))
```

```
[9]: eps = 1e-4
```

(continues on next page)

(continued from previous page)

```
def fd(x):
    grad = np.zeros_like(x)
    j = 0
    for i, xi in enumerate(x):
        mask = np.zeros_like(x)
        mask[i] += eps
        valinc, _ = objective(x+mask, sensi_orders=(0,1))
        valdec, _ = objective(x-mask, sensi_orders=(0,1))
        grad[j] = (valinc - valdec) / (2*eps)
        j += 1
    return grad

fdval = fd(petab_problem.x_nominal_free_scaled)
print("fd: ", fdval)
print("l2 difference: ", np.linalg.norm(ret[1] - fdval))

fd: [ 0.02993985  0.05897443 -0.00149735 -0.00281785 -0.00925273  0.01197046
      0.01078638  0.02403756  0.01919121]
l2 difference: 0.017256061672716528
```

In short

All of the previous steps can be shortened by directly creating an importer object and then a problem:

```
[10]: importer = pypesto.petab.PetabImporter.from_yaml(yaml_config)
      problem = importer.create_problem()
```

Using existing amici model in folder /Users/pauljonasjost/Documents/GitHub_Folders/
 ↳pyPESTO/doc/example/amici_models/Boehm_JProteomeRes2014.

2.5.2 Run optimization

Given the problem, we can perform optimization. We can specify an optimizer to use, and a parallelization engine to speed things up.

```
[11]: optimizer = optimize.ScipyOptimizer()

# engine = pypesto.engine.SingleCoreEngine()
engine = pypesto.engine.MultiProcessEngine()

# do the optimization
result = optimize.minimize(problem=problem, optimizer=optimizer,
                           n_starts=10, engine=engine)
```

Engine set up to use up to 8 processes in total. The number was automatically_
 ↳determined and might not be appropriate on some systems.
 Performing parallel task execution on 8 processes.
 100%|| 10/10 [00:00<00:00, 131.88it/s]
 Using existing amici model in folder /Users/pauljonasjost/Documents/GitHub_Folders/
 ↳pyPESTO/doc/example/amici_models/Boehm_JProteomeRes2014.
 Using existing amici model in folder /Users/pauljonasjost/Documents/GitHub_Folders/
 ↳pyPESTO/doc/example/amici_models/Boehm_JProteomeRes2014.
 Using existing amici model in folder /Users/pauljonasjost/Documents/GitHub_Folders/
 ↳pyPESTO/doc/example/amici_models/Boehm_JProteomeRes2014.
 Using existing amici model in folder /Users/pauljonasjost/Documents/GitHub_Folders/
 ↳pyPESTO/doc/example/amici_models/Boehm_JProteomeRes2014.

(continues on next page)

(continued from previous page)

```

Using existing amici model in folder /Users/pauljonasjost/Documents/GitHub_Folders/
↳pyPESTO/doc/example/amici_models/Boehm_JProteomeRes2014.
Executing task 2.
Using existing amici model in folder /Users/pauljonasjost/Documents/GitHub_Folders/
↳pyPESTO/doc/example/amici_models/Boehm_JProteomeRes2014.
Using existing amici model in folder /Users/pauljonasjost/Documents/GitHub_Folders/
↳pyPESTO/doc/example/amici_models/Boehm_JProteomeRes2014.
Using existing amici model in folder /Users/pauljonasjost/Documents/GitHub_Folders/
↳pyPESTO/doc/example/amici_models/Boehm_JProteomeRes2014.
Executing task 1.
Executing task 0.
Executing task 3.
Executing task 4.
Executing task 6.
Executing task 5.
Executing task 7.
Final fval=249.7460, time=0.3161s, n_fval=20.
Using existing amici model in folder /Users/pauljonasjost/Documents/GitHub_Folders/
↳pyPESTO/doc/example/amici_models/Boehm_JProteomeRes2014.
Final fval=249.7460, time=0.3418s, n_fval=17.
Using existing amici model in folder /Users/pauljonasjost/Documents/GitHub_Folders/
↳pyPESTO/doc/example/amici_models/Boehm_JProteomeRes2014.
Executing task 8.
Executing task 9.
Final fval=249.7460, time=0.6842s, n_fval=39.
[Warning] AMICI:CVODES:CCode:ERR_FAILURE: AMICI ERROR: in module CVODES in function_
↳CCode : At t = 116.84 and h = 1.9371e-05, the error test failed repeatedly or with_
↳|h| = hmin.
[Warning] AMICI:simulation: AMICI forward simulation failed at t = 116.839896:
AMICI failed to integrate the forward problem

[Warning] AMICI:CVODES:CCode:ERR_FAILURE: AMICI ERROR: in module CVODES in function_
↳CCode : At t = 116.84 and h = 1.9371e-05, the error test failed repeatedly or with_
↳|h| = hmin.
[Warning] AMICI:simulation: AMICI forward simulation failed at t = 116.839896:
AMICI failed to integrate the forward problem

[Warning] AMICI:CVODES:CCode:ERR_FAILURE: AMICI ERROR: in module CVODES in function_
↳CCode : At t = 116.84 and h = 1.9371e-05, the error test failed repeatedly or with_
↳|h| = hmin.
[Warning] AMICI:simulation: AMICI forward simulation failed at t = 116.839896:
AMICI failed to integrate the forward problem

Final fval=159.0527, time=1.7929s, n_fval=102.
[Warning] AMICI:CVODES:CCode:ERR_FAILURE: AMICI ERROR: in module CVODES in function_
↳CCode : At t = 89.1085 and h = 1.38467e-05, the error test failed repeatedly or_
↳with |h| = hmin.
[Warning] AMICI:simulation: AMICI forward simulation failed at t = 89.108509:
AMICI failed to integrate the forward problem

Final fval=147.5440, time=2.7005s, n_fval=167.
Final fval=156.3410, time=2.5897s, n_fval=136.
Final fval=154.7306, time=2.6399s, n_fval=104.
[Warning] AMICI:CVODES:CCode:ERR_FAILURE: AMICI ERROR: in module CVODES in function_
↳CCode : At t = 168.714 and h = 4.02611e-05, the error test failed repeatedly or_
↳with |h| = hmin.
[Warning] AMICI:simulation: AMICI forward simulation failed at t = 168.714402:

```

(continues on next page)

(continued from previous page)

```

AMICI failed to integrate the forward problem

[Warning] AMICI:CVODES:CVode:ERR_FAILURE: AMICI ERROR: in module CVODES in function_
↳ CVode : At t = 168.714 and h = 4.02611e-05, the error test failed repeatedly or_
↳ with |h| = hmin.
[Warning] AMICI:simulation: AMICI forward simulation failed at t = 168.714402:
AMICI failed to integrate the forward problem

[Warning] AMICI:CVODES:CVode:ERR_FAILURE: AMICI ERROR: in module CVODES in function_
↳ CVode : At t = 168.714 and h = 4.02611e-05, the error test failed repeatedly or_
↳ with |h| = hmin.
[Warning] AMICI:simulation: AMICI forward simulation failed at t = 168.714402:
AMICI failed to integrate the forward problem

Final fval=149.5878, time=3.3350s, n_fval=171.
Final fval=149.5882, time=3.8314s, n_fval=172.
Parameters obtained from history and optimizer do not match: [-1.56379081 -3.2217545
↳ 5.          5.          -1.89883736  4.35504207
0.9094744    0.80931241  1.07766644], [-1.56378624 -3.22180774  5.          5.
↳ -1.89885149  4.355015
0.9094958    0.80930196  1.07768133]
Final fval=171.1341, time=4.0903s, n_fval=187.

```

2.5.3 Visualize

The results are contained in a `pypesto.Result` object. It contains e.g. the optimal function values.

```
[12]: result.optimize_result.get_for_key('fval')
```

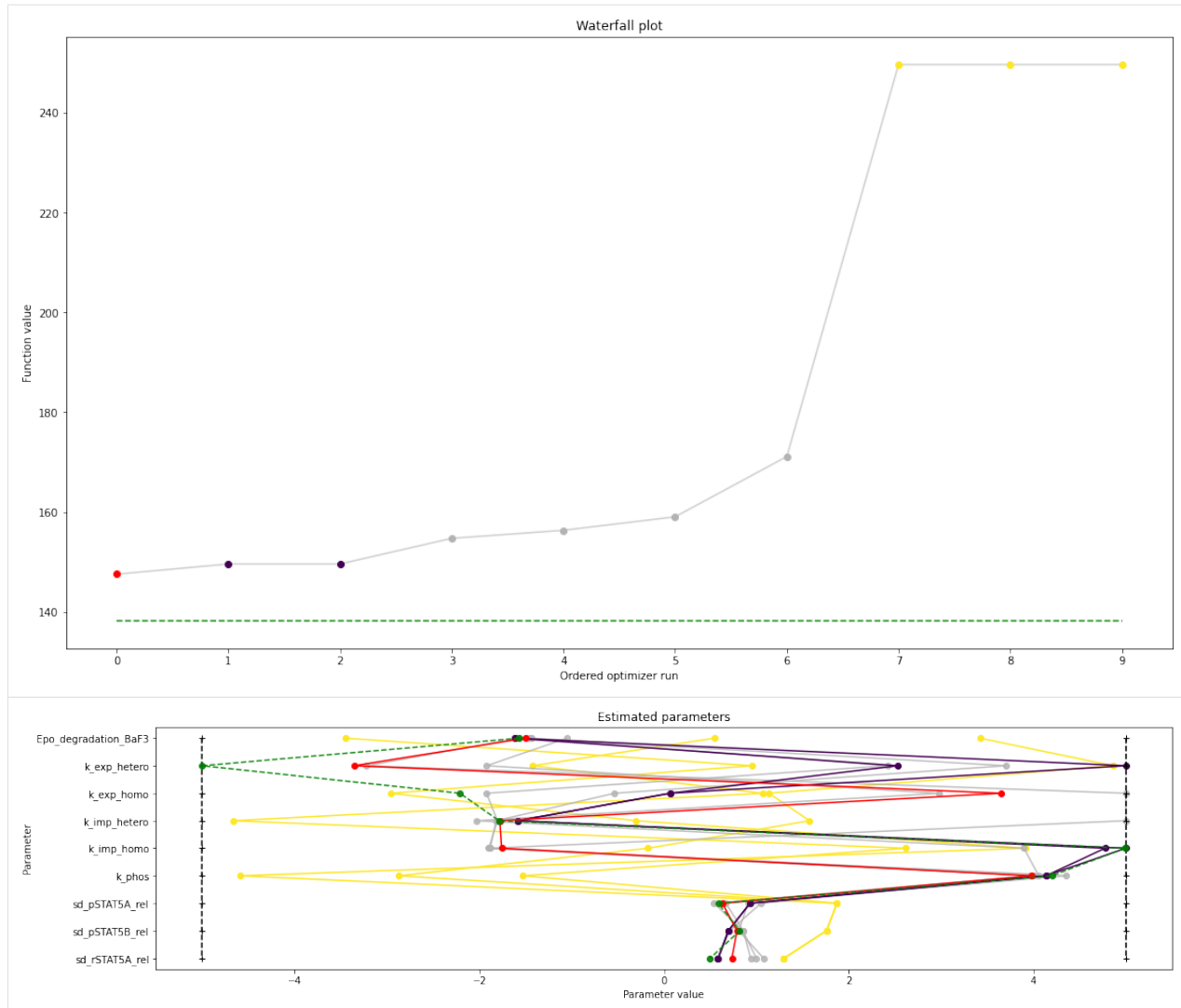
```
[12]: [147.5440308019394,
149.5878368928219,
149.58822002126522,
154.7306294235784,
156.3410332994205,
159.05273185070513,
171.1340766484108,
249.74597383547857,
249.7459974423845,
249.74599767995497]
```

We can use the standard pyPESTO plotting routines to visualize and analyze the results.

```
[13]: ref = visualize.create_references(
      x=petab_problem.x_nominal_scaled, fval=obj(petab_problem.x_nominal_scaled))

visualize.waterfall(result, reference=ref, scale_y='lin')
visualize.parameters(result, reference=ref)

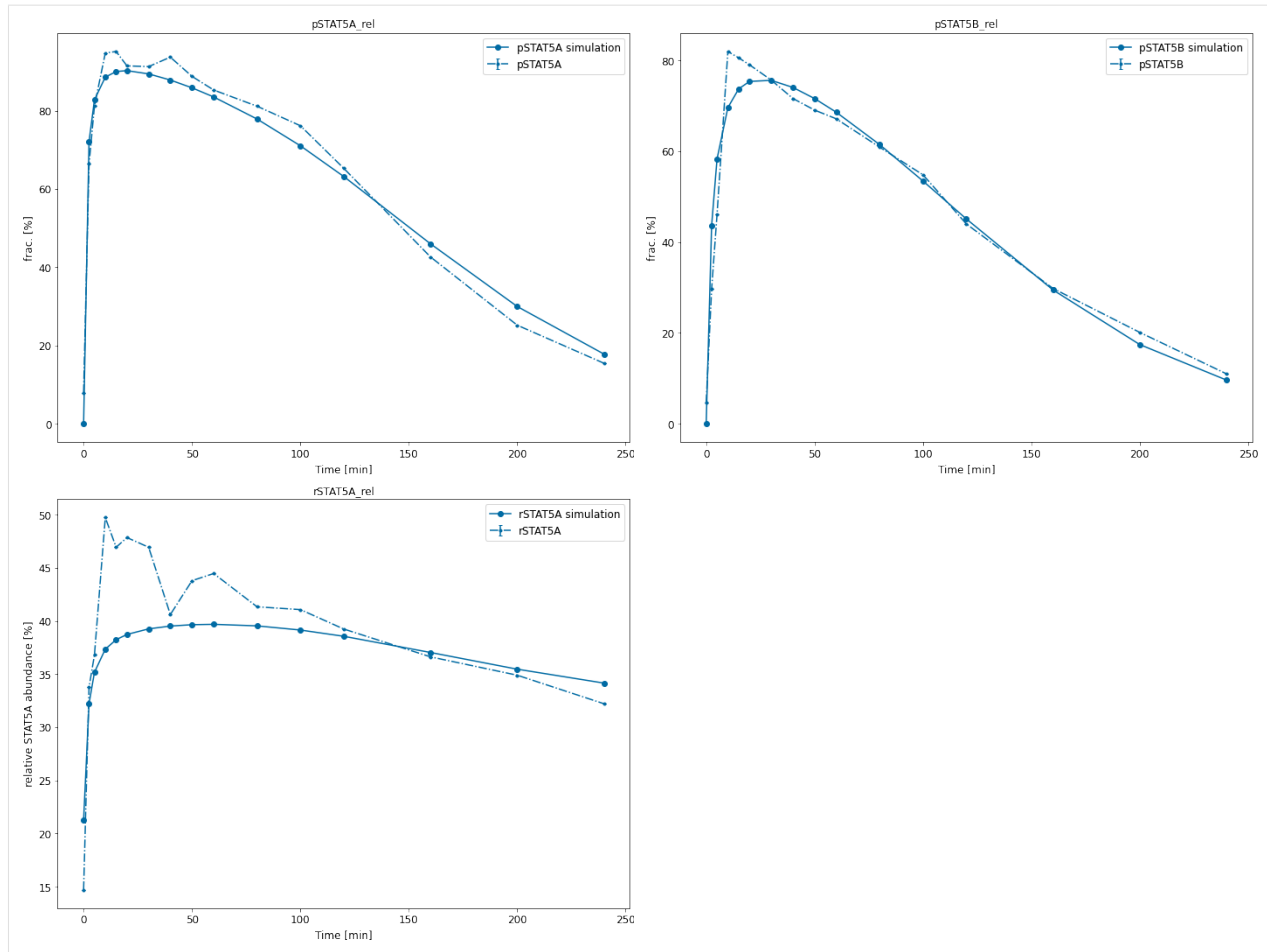
[13]: <AxesSubplot:title={'center':'Estimated parameters'}, xlabel='Parameter value',
↳ ylabel='Parameter'>
```



We can also conveniently visualize the model fit. This plots the petab visualization using optimized parameters.

```
[14]: # we need to explicitly import the method
from pypesto.visualize.model_fit import visualize_optimized_model_fit
visualize_optimized_model_fit(petab_problem=petab_problem,
                              result=result)

[14]: {'plot1': <AxesSubplot:title={'center':'pSTAT5A_rel'}, xlabel='Time [min]', ylabel=
↳ 'frac. [%]'>,
      'plot2': <AxesSubplot:title={'center':'pSTAT5B_rel'}, xlabel='Time [min]', ylabel=
↳ 'frac. [%]'>,
      'plot3': <AxesSubplot:title={'center':'rSTAT5A_rel'}, xlabel='Time [min]', ylabel=
↳ 'relative STAT5A abundance [%]'>}
```



2.6 Storage

This notebook illustrates how simulations and results can be saved to file.

```
[ ]: # install if not done yet
    # %pip install pypesto --quiet
```

```
[1]: import pypesto
import pypesto.optimize as optimize
import pypesto.visualize as visualize
from pypesto.store import (save_to_hdf5, read_from_hdf5)

import numpy as np
import scipy as sp
import matplotlib.pyplot as plt
import tempfile

%matplotlib inline
```

2.6.1 Define the objective and problem

```
[2]: objective = pypesto.Objective(fun=sp.optimize.rosen,
                                   grad=sp.optimize.rosen_der,
                                   hess=sp.optimize.rosen_hess)

dim_full = 10
lb = -3 * np.ones((dim_full, 1))
ub = 3 * np.ones((dim_full, 1))

problem = pypesto.Problem(objective=objective, lb=lb, ub=ub)

# create optimizers
optimizer = optimize.ScipyOptimizer(method='l-bfgs-b')

# set number of starts
n_starts = 20
```

2.6.2 Objective function traces

During optimization, it is possible to regularly write the objective function trace to file. This is useful e.g. when runs fail, or for various diagnostics. Currently, pyPESTO can save histories to 3 backends: in-memory, as CSV files, or to HDF5 files.

Memory History

To record the history in-memory, just set `trace_record=True` in the `pypesto.HistoryOptions`. Then, the optimization result contains those histories:

```
[3]: # record the history
history_options = pypesto.HistoryOptions(trace_record=True)

# Run optimizations
result = optimize.minimize(
    problem=problem, optimizer=optimizer,
    n_starts=n_starts, history_options=history_options)

0%|          | 0/20 [00:00<?, ?it/s]Executing task 0.
Final fval=0.0000, time=0.0218s, n_fval=94.
Executing task 1.
Final fval=0.0000, time=0.0142s, n_fval=61.
Executing task 2.
Final fval=0.0000, time=0.0191s, n_fval=72.
Executing task 3.
Final fval=0.0000, time=0.0185s, n_fval=76.
Executing task 4.
Final fval=0.0000, time=0.0227s, n_fval=81.
25%|         | 5/20 [00:00<00:00, 48.89it/s]Executing task 5.
Final fval=0.0000, time=0.0258s, n_fval=83.
Executing task 6.
Final fval=0.0000, time=0.0270s, n_fval=90.
Executing task 7.
Final fval=3.9866, time=0.0278s, n_fval=77.
Executing task 8.
Final fval=0.0000, time=0.0308s, n_fval=98.
```

(continues on next page)

(continued from previous page)

```

Executing task 9.
Final fval=0.0000, time=0.0256s, n_fval=96.
 50%|      | 10/20 [00:00<00:00, 39.43it/s]Executing task 10.
Final fval=0.0000, time=0.0224s, n_fval=68.
Executing task 11.
Final fval=0.0000, time=0.0172s, n_fval=64.
Executing task 12.
Final fval=0.0000, time=0.0220s, n_fval=79.
Executing task 13.
Final fval=0.0000, time=0.0277s, n_fval=92.
Executing task 14.
Final fval=0.0000, time=0.0198s, n_fval=70.
 75%|      | 15/20 [00:00<00:00, 41.09it/s]Executing task 15.
Final fval=0.0000, time=0.0253s, n_fval=81.
Executing task 16.
Final fval=3.9866, time=0.0226s, n_fval=61.
Executing task 17.
Final fval=3.9866, time=0.0307s, n_fval=74.
Executing task 18.
Final fval=3.9866, time=0.0236s, n_fval=71.
Executing task 19.
Final fval=0.0000, time=0.0175s, n_fval=74.
100%|| 20/20 [00:00<00:00, 40.68it/s]

```

Now, in addition to queries on the result, we can also access the

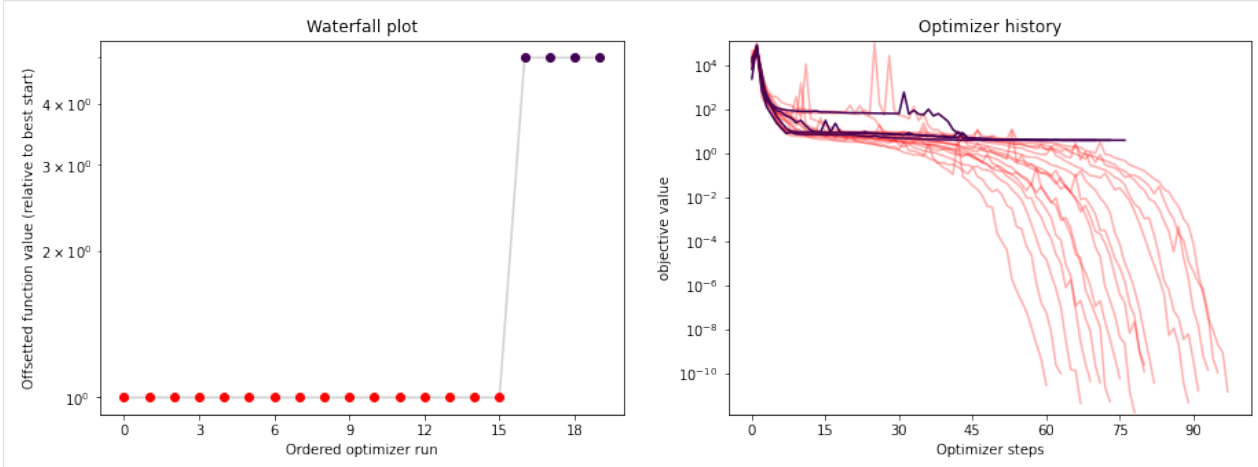
```
[4]: print("History type: ", type(result.optimize_result.list[0].history))
# print("Function value trace of best run: ", result.optimize_result.list[0].history.
#      ↪get_fval_trace())
```

```

fig, ax = plt.subplots(1, 2)
visualize.waterfall(result, ax=ax[0])
visualize.optimizer_history(result, ax=ax[1])
fig.set_size_inches((15, 5))

```

History type: <class 'pypesto.objective.history.MemoryHistory'>



CSV History

The in-memory storage is however not stored anywhere. To do that, it is possible to store either to CSV or HDF5. This is specified via the `storage_file` option. If it ends in `.csv`, a `pypesto.objective.history.CsvHistory` will be employed; if it ends in `.hdf5` a `pypesto.objective.history.Hdf5History`. Occurrences of the substring `{id}` in the filename are replaced by the multistart id, allowing to maintain a separate file per run (this is necessary for CSV as otherwise runs are overwritten).

```
[5]: # record the history and store to CSV
history_options = pypesto.HistoryOptions(trace_record=True, storage_file='history_{id}
↳.csv')

# Run optimizations
result = optimize.minimize(
    problem=problem, optimizer=optimizer,
    n_starts=n_starts, history_options=history_options)
```

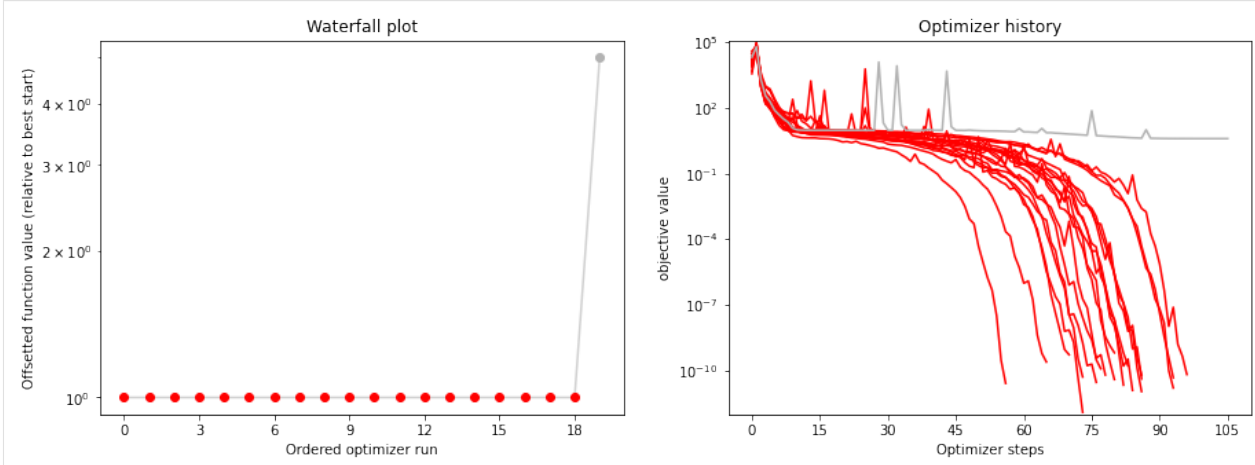
```
0%|          | 0/20 [00:00<?, ?it/s]Executing task 0.
Final fval=0.0000, time=1.3848s, n_fval=87.
5%|          | 1/20 [00:01<00:26, 1.39s/it]Executing task 1.
Final fval=0.0000, time=1.0376s, n_fval=66.
10%|         | 2/20 [00:02<00:21, 1.18s/it]Executing task 2.
Final fval=0.0000, time=1.3995s, n_fval=87.
15%|         | 3/20 [00:03<00:21, 1.28s/it]Executing task 3.
Final fval=0.0000, time=1.3883s, n_fval=87.
20%|         | 4/20 [00:05<00:21, 1.33s/it]Executing task 4.
Final fval=0.0000, time=1.1283s, n_fval=74.
25%|         | 5/20 [00:06<00:18, 1.25s/it]Executing task 5.
Final fval=0.0000, time=1.2335s, n_fval=81.
30%|         | 6/20 [00:07<00:17, 1.25s/it]Executing task 6.
Final fval=3.9866, time=1.6121s, n_fval=106.
35%|         | 7/20 [00:09<00:17, 1.37s/it]Executing task 7.
Final fval=0.0000, time=1.2220s, n_fval=77.
40%|         | 8/20 [00:10<00:15, 1.32s/it]Executing task 8.
Final fval=0.0000, time=1.0812s, n_fval=71.
45%|         | 9/20 [00:11<00:13, 1.25s/it]Executing task 9.
Final fval=0.0000, time=1.5227s, n_fval=78.
50%|         | 10/20 [00:13<00:13, 1.33s/it]Executing task 10.
Final fval=0.0000, time=1.9653s, n_fval=97.
55%|         | 11/20 [00:14<00:13, 1.53s/it]Executing task 11.
Final fval=0.0000, time=1.9667s, n_fval=94.
60%|         | 12/20 [00:16<00:13, 1.66s/it]Executing task 12.
Final fval=0.0000, time=1.0537s, n_fval=57.
65%|         | 13/20 [00:18<00:10, 1.48s/it]Executing task 13.
Final fval=0.0000, time=1.5494s, n_fval=81.
70%|         | 14/20 [00:19<00:09, 1.50s/it]Executing task 14.
Final fval=0.0000, time=1.8838s, n_fval=94.
75%|         | 15/20 [00:21<00:08, 1.62s/it]Executing task 15.
Final fval=0.0000, time=1.8472s, n_fval=84.
80%|         | 16/20 [00:23<00:06, 1.69s/it]Executing task 16.
Final fval=0.0000, time=1.6928s, n_fval=85.
85%|         | 17/20 [00:25<00:05, 1.69s/it]Executing task 17.
Final fval=0.0000, time=1.4911s, n_fval=83.
90%|         | 18/20 [00:26<00:03, 1.63s/it]Executing task 18.
Final fval=0.0000, time=1.3229s, n_fval=74.
95%|| 19/20 [00:27<00:01, 1.54s/it]Executing task 19.
Final fval=0.0000, time=1.5840s, n_fval=79.
100%|| 20/20 [00:29<00:00, 1.47s/it]
```

Note that for this simple cost function, saving to CSV takes a considerable amount of time. This overhead decreases for more costly simulators, e.g. using ODE simulations via AMICI.

```
[6]: print("History type: ", type(result.optimize_result.list[0].history))
# print("Function value trace of best run: ", result.optimize_result.list[0].history.
#       ↪ get_fval_trace())
```

```
fig, ax = plt.subplots(1, 2)
visualize.waterfall(result, ax=ax[0])
visualize.optimizer_history(result, ax=ax[1])
fig.set_size_inches((15, 5))
```

History type: <class 'pypesto.objective.history.CsvHistory'>



HDF5 History

Just as in CSV, writing the history to HDF5 takes a considerable amount of time. If a user specifies a HDF5 output file named `my_results.hdf5` and uses a parallelization engine, then: * a folder is created to contain partial results, named `my_results/` (the stem of the output filename) * files are created to store the results of each start, named `my_results/my_results_{START_INDEX}.hdf5` * a file is created to store the combined result from all starts, named `my_results.hdf5`. Note that this file depends on the files in the `my_results/` directory, so **cease to function** if `my_results/` is deleted.

```
[7]: # record the history and store to CSV
history_options = pypesto.HistoryOptions(trace_record=True, storage_file='history.hdf5
#       ↪')
```

```
# Run optimizations
result = optimize.minimize(
    problem=problem, optimizer=optimizer,
    n_starts=n_starts, history_options=history_options)
```

```
0%|          | 0/20 [00:00<?, ?it/s]Executing task 0.
Final fval=0.0000, time=0.5606s, n_fval=322.
 5%|          | 1/20 [00:00<00:10,  1.78it/s]Executing task 1.
Final fval=3.9866, time=0.3860s, n_fval=280.
10%|          | 2/20 [00:00<00:08,  2.18it/s]Executing task 2.
Final fval=0.0000, time=0.5257s, n_fval=342.
15%|          | 3/20 [00:01<00:08,  2.04it/s]Executing task 3.
Final fval=0.0000, time=0.4912s, n_fval=333.
20%|          | 4/20 [00:01<00:07,  2.04it/s]Executing task 4.
```

(continues on next page)

(continued from previous page)

```

Final fval=3.9866, time=0.3889s, n_fval=324.
25%|      | 5/20 [00:02<00:06, 2.20it/s]Executing task 5.
Final fval=0.0000, time=0.4808s, n_fval=345.
30%|      | 6/20 [00:02<00:06, 2.15it/s]Executing task 6.
Final fval=0.0000, time=0.4517s, n_fval=322.
35%|      | 7/20 [00:03<00:05, 2.17it/s]Executing task 7.
Final fval=0.0000, time=0.5006s, n_fval=347.
40%|      | 8/20 [00:03<00:05, 2.11it/s]Executing task 8.
Final fval=0.0000, time=0.4723s, n_fval=311.
45%|      | 9/20 [00:04<00:05, 2.11it/s]Executing task 9.
Final fval=0.0000, time=0.3521s, n_fval=307.
50%|      | 10/20 [00:04<00:04, 2.29it/s]Executing task 10.
Final fval=3.9866, time=0.4401s, n_fval=283.
55%|      | 11/20 [00:05<00:03, 2.28it/s]Executing task 11.
Final fval=0.0000, time=0.4453s, n_fval=356.
60%|      | 12/20 [00:05<00:03, 2.27it/s]Executing task 12.
Final fval=0.0000, time=0.3788s, n_fval=335.
65%|      | 13/20 [00:05<00:02, 2.37it/s]Executing task 13.
Final fval=0.0000, time=0.4477s, n_fval=334.
70%|      | 14/20 [00:06<00:02, 2.32it/s]Executing task 14.
Final fval=0.0000, time=0.4339s, n_fval=319.
75%|      | 15/20 [00:06<00:02, 2.31it/s]Executing task 15.
Final fval=0.0000, time=0.4260s, n_fval=343.
80%|      | 16/20 [00:07<00:01, 2.32it/s]Executing task 16.
Final fval=3.9866, time=0.4394s, n_fval=313.
85%|      | 17/20 [00:07<00:01, 2.31it/s]Executing task 17.
Final fval=0.0000, time=0.2605s, n_fval=265.
90%|      | 18/20 [00:07<00:00, 2.62it/s]Executing task 18.
Final fval=0.0000, time=0.4477s, n_fval=340.
95%|| 19/20 [00:08<00:00, 2.49it/s]Executing task 19.
Final fval=3.9866, time=0.5053s, n_fval=337.
100%|| 20/20 [00:08<00:00, 2.26it/s]

```

```

[8]: print("History type: ", type(result.optimize_result.list[0].history))
# print("Function value trace of best run: ", result.optimize_result.list[0].history.
↳ get_fval_trace())

```

```

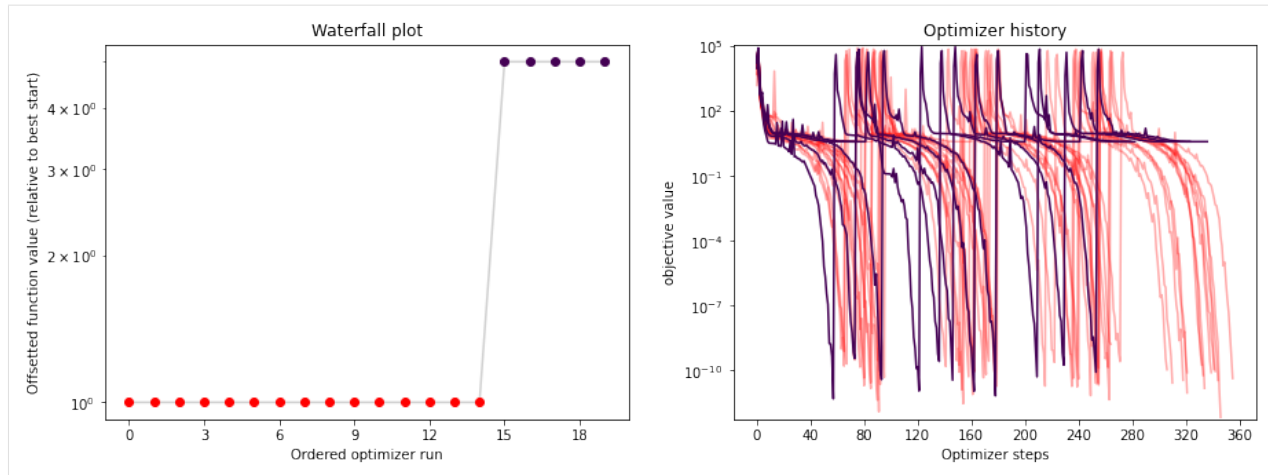
fig, ax = plt.subplots(1, 2)
visualize.waterfall(result, ax=ax[0])
visualize.optimizer_history(result, ax=ax[1])
fig.set_size_inches((15, 5))

```

```

History type: <class 'pypesto.objective.history.Hdf5History'>

```



2.6.3 Result storage

Result objects can be stored as HDF5 files. When applicable, this is preferable to just pickling results, which is not guaranteed to be reproducible in the future.

```
[9]: # Run optimizaitons
result = optimize.minimize(
    problem=problem, optimizer=optimizer,
    n_starts=n_starts)

0%|          | 0/20 [00:00<?, ?it/s]Executing task 0.
Final fval=3.9866, time=0.0118s, n_fval=48.
Executing task 1.
Final fval=3.9866, time=0.0201s, n_fval=90.
Executing task 2.
Final fval=0.0000, time=0.0210s, n_fval=100.
Executing task 3.
Final fval=0.0000, time=0.0164s, n_fval=73.
Executing task 4.
Final fval=0.0000, time=0.0174s, n_fval=76.
Executing task 5.
Final fval=0.0000, time=0.0155s, n_fval=71.
30%|         | 6/20 [00:00<00:00, 55.46it/s]Executing task 6.
Final fval=0.0000, time=0.0190s, n_fval=87.
Executing task 7.
Final fval=0.0000, time=0.0195s, n_fval=88.
Executing task 8.
Final fval=0.0000, time=0.0177s, n_fval=79.
Executing task 9.
Final fval=3.9866, time=0.0179s, n_fval=83.
Executing task 10.
Final fval=0.0000, time=0.0188s, n_fval=86.
Executing task 11.
Final fval=3.9866, time=0.0202s, n_fval=84.
60%|        | 12/20 [00:00<00:00, 52.23it/s]Executing task 12.
Final fval=3.9866, time=0.0188s, n_fval=82.
Executing task 13.
Final fval=0.0000, time=0.0211s, n_fval=91.
Executing task 14.
```

(continues on next page)

(continued from previous page)

```

Final fval=3.9866, time=0.0170s, n_fval=75.
Executing task 15.
Final fval=0.0000, time=0.0124s, n_fval=54.
Executing task 16.
Final fval=0.0000, time=0.0161s, n_fval=70.
Executing task 17.
Final fval=0.0000, time=0.0177s, n_fval=81.
90%| | 18/20 [00:00<00:00, 53.48it/s]Executing task 18.
Final fval=0.0000, time=0.0187s, n_fval=82.
Executing task 19.
Final fval=3.9866, time=0.0163s, n_fval=75.
100%| | 20/20 [00:00<00:00, 53.45it/s]

```

```
[10]: result.optimize_result.list[0:2]
```

```

[10]: [{ 'id': '4',
  'x': array([1.00000001, 1.          , 1.          , 0.99999999, 0.99999999,
            1.00000001, 1.00000001, 1.00000004, 1.00000008, 1.00000014]),
  'fval': 2.6045655152986313e-13,
  'grad': array([ 7.38459033e-06, -4.78320167e-07, -6.50914679e-07, -1.47726642e-06,
                -1.39575141e-05,  9.14793168e-06, -7.58437136e-06,  4.50055738e-07,
                1.01219510e-05, -4.24214104e-06]),
  'hess': None,
  'res': None,
  'sres': None,
  'n_fval': 76,
  'n_grad': 76,
  'n_hess': 0,
  'n_res': 0,
  'n_sres': 0,
  'x0': array([ 0.33383114,  2.09297901, -1.77381628, -1.60663808, -2.85350433,
                0.71050093, -1.190691  ,  0.91974885, -2.34344618,  1.21791823]),
  'fval0': 18119.670540771178,
  'history': <pypesto.objective.history.History at 0x7ffd399536a0>,
  'exitflag': 0,
  'time': 0.017375946044921875,
  'message': 'CONVERGENCE: REL_REDUCTION_OF_F_<=_FACTR*EPSMCH'},
  { 'id': '16',
  'x': array([1.          , 1.          , 1.00000001, 1.          , 1.00000001,
            1.00000003, 1.00000007, 1.00000009, 1.00000017, 1.00000039]),
  'fval': 7.312572536347769e-13,
  'grad': array([ 3.34432881e-06, -6.16413761e-06,  1.25983886e-05, -5.34613024e-06,
                -7.50765648e-06,  1.11777438e-06,  1.94167105e-05, -5.91496342e-06,
                -2.50337361e-05,  1.19659990e-05]),
  'hess': None,
  'res': None,
  'sres': None,
  'n_fval': 70,
  'n_grad': 70,
  'n_hess': 0,
  'n_res': 0,
  'n_sres': 0,
  'x0': array([ 2.58291438,  2.48719491,  2.93132676, -0.75290073,  0.34568409,
                0.60255167, -0.68200823, -1.01952663, -2.47953741,  2.14959561]),
  'fval0': 14770.270006296314,
  'history': <pypesto.objective.history.History at 0x7ffd496cea90>,
  'exitflag': 0,

```

(continues on next page)

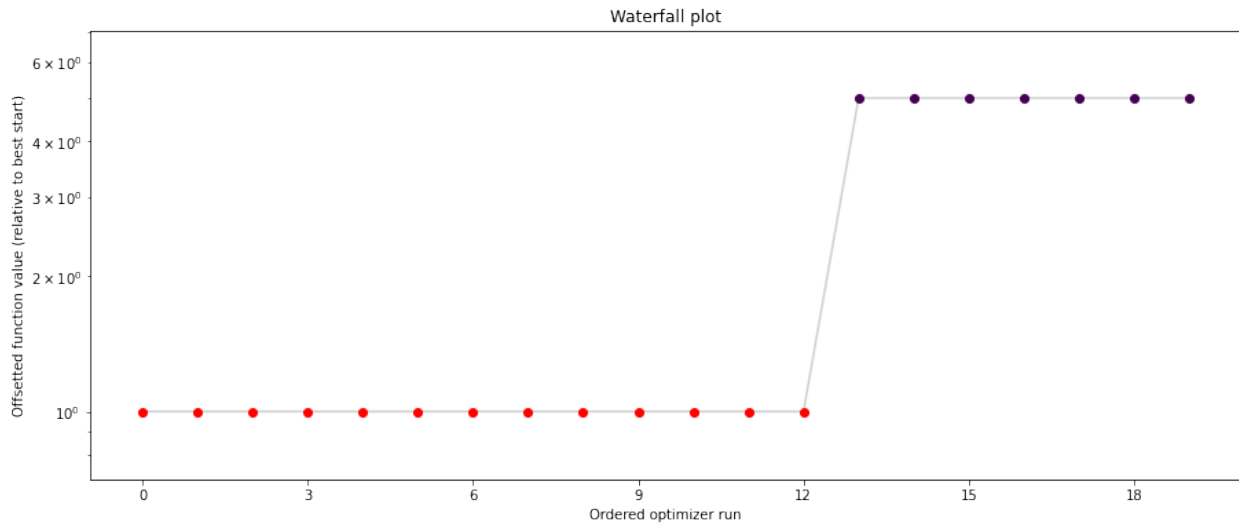
(continued from previous page)

```
'time': 0.016092777252197266,
'message': 'CONVERGENCE: REL_REDUCTION_OF_F_<=_FACTR*EPSMCH']]
```

As usual, having obtained our result, we can directly perform some plots:

```
[11]: # plot waterfalls
visualize.waterfall(result, size=(15,6))

[11]: <AxesSubplot:title={'center':'Waterfall plot'}, xlabel='Ordered optimizer run',
      ↪ylabel='Offsetted function value (relative to best start)'
```



Save optimization result as HDF5 file

The optimization result can be saved with `pypesto.store.write_result()`. This will write the problem and the optimization result, and the profiling and sampling results if available, to HDF5. All of them can be disabled with boolean flags (see [the documentation](#))

```
[12]: fn = tempfile.mktemp(".hdf5")

# Write result
save_to_hdf5.write_result(result, fn)

Warning: There is no sampling_result, which you tried to save to hdf5.
```

Read optimization result from HDF5 file

When reading in the stored result again, we recover the original optimization result:

```
[13]: # Read result and problem
result = read_from_hdf5.read_result(fn)

WARNING: You are loading a problem.
This problem is not to be used without a separately created objective.
WARNING: You are loading a problem.
This problem is not to be used without a separately created objective.
WARNING: You are loading a problem.
```

(continues on next page)

(continued from previous page)

```
This problem is not to be used without a separately created objective.
WARNING: You are loading a problem.
This problem is not to be used without a separately created objective.
Loading the sampling result failed. It is highly likely that no sampling result_
→exists within /var/folders/2f/bnywvlns2_9g8wtzlf_74yzh0000gn/T/tmpewj65r6.hdf5.
```

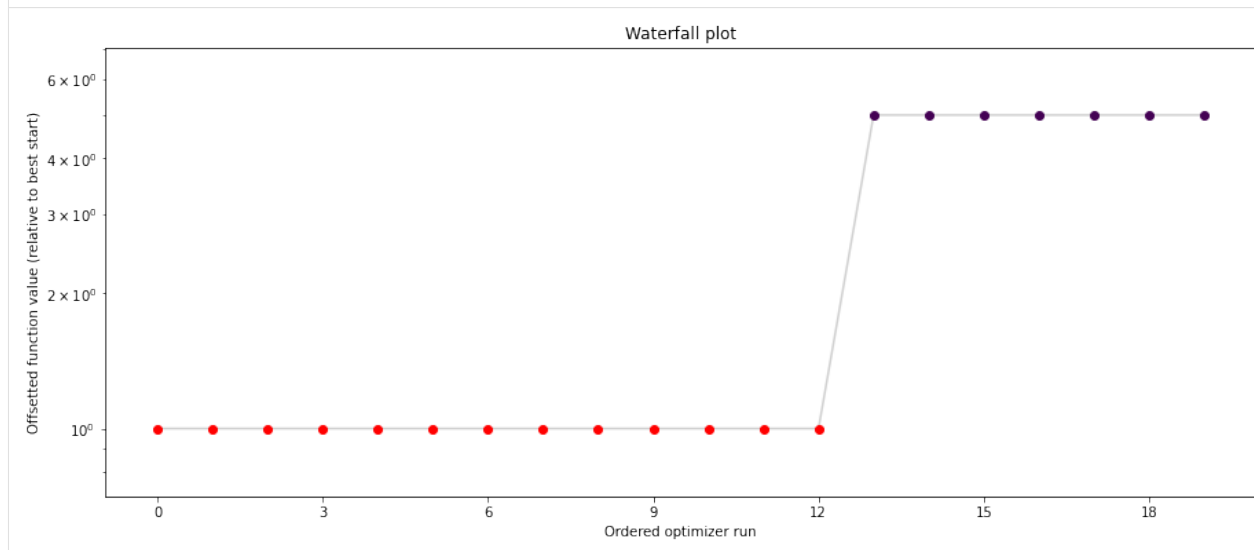
```
[14]: result.optimize_result.list[0:2]
```

```
[14]: [{'id': '4',
      'x': array([1.00000001, 1.          , 1.          , 0.99999999, 0.99999999,
                  1.00000001, 1.00000001, 1.00000004, 1.00000008, 1.00000014]),
      'fval': 2.6045655152986313e-13,
      'grad': array([ 7.38459033e-06, -4.78320167e-07, -6.50914679e-07, -1.47726642e-06,
                     -1.39575141e-05,  9.14793168e-06, -7.58437136e-06,  4.50055738e-07,
                     1.01219510e-05, -4.24214104e-06]),
      'hess': None,
      'res': None,
      'sres': None,
      'n_fval': 76,
      'n_grad': 76,
      'n_hess': 0,
      'n_res': 0,
      'n_sres': 0,
      'x0': array([ 0.33383114,  2.09297901, -1.77381628, -1.60663808, -2.85350433,
                   0.71050093, -1.190691  ,  0.91974885, -2.34344618,  1.21791823]),
      'fval0': 18119.670540771178,
      'history': None,
      'exitflag': 0,
      'time': 0.017375946044921875,
      'message': 'CONVERGENCE: REL_REDUCTION_OF_F_<=_FACTR*EPSMCH'},
      {'id': '16',
      'x': array([1.          , 1.          , 1.00000001, 1.          , 1.00000001,
                  1.00000003, 1.00000007, 1.00000009, 1.00000017, 1.00000039]),
      'fval': 7.312572536347769e-13,
      'grad': array([ 3.34432881e-06, -6.16413761e-06,  1.25983886e-05, -5.34613024e-06,
                     -7.50765648e-06,  1.11777438e-06,  1.94167105e-05, -5.91496342e-06,
                     -2.50337361e-05,  1.19659990e-05]),
      'hess': None,
      'res': None,
      'sres': None,
      'n_fval': 70,
      'n_grad': 70,
      'n_hess': 0,
      'n_res': 0,
      'n_sres': 0,
      'x0': array([ 2.58291438,  2.48719491,  2.93132676, -0.75290073,  0.34568409,
                   0.60255167, -0.68200823, -1.01952663, -2.47953741,  2.14959561]),
      'fval0': 14770.270006296314,
      'history': None,
      'exitflag': 0,
      'time': 0.016092777252197266,
      'message': 'CONVERGENCE: REL_REDUCTION_OF_F_<=_FACTR*EPSMCH'}]
```

```
[15]: # plot waterfalls
pypesto.visualize.waterfall(result, size=(15,6))
```



```
[15]: <AxesSubplot:title={'center':'Waterfall plot'}, xlabel='Ordered optimizer run',  
      ylabel='Offsetted function value (relative to best start)'
```



2.7 A sampler study

In this notebook, we perform a short study of how various samplers implemented in pyPESTO perform.

```
[ ]: # install if not done yet  
      # !apt install libatlas-base-dev swig  
      # %pip install pypesto[amici,petab,pymc3,emcee] --quiet
```

2.7.1 The pipeline

First, we show a typical workflow, fully integrating the samplers with a [PETab](#) problem, using a toy example of a conversion reaction.

```
[1]: import pypesto  
      import pypesto.petab  
      import pypesto.optimize as optimize  
      import pypesto.sample as sample  
      import pypesto.visualize as visualize  
      import petab  
  
      # import to petab  
      petab_problem = petab.Problem.from_yaml(  
          "conversion_reaction/conversion_reaction.yaml")  
      # import to pypesto  
      importer = pypesto.petab.PetabImporter(petab_problem)  
      # create problem  
      problem = importer.create_problem()  
  
      2021-03-15 08:50:22.614 - amici.petab_import - INFO - Importing model ...  
      2021-03-15 08:50:22.617 - amici.petab_import - INFO - Model name is 'conversion_  
      ↪reaction_0'.  
      Writing model code to '/home/elba/Downloads/pyPESTO/doc/example/amici_models/  
      ↪conversion_reaction_0'.  
      (continues on next page)
```

(continued from previous page)

```

2021-03-15 08:50:22.619 - amici.petab_import - INFO - Species: 2
2021-03-15 08:50:22.619 - amici.petab_import - INFO - Global parameters: 2
2021-03-15 08:50:22.620 - amici.petab_import - INFO - Reactions: 2
2021-03-15 08:50:22.629 - amici.petab_import - INFO - Observables: 1
2021-03-15 08:50:22.632 - amici.petab_import - INFO - Sigmas: 1
2021-03-15 08:50:22.635 - amici.petab_import - DEBUG - Adding output parameters to_
↳model: OrderedDict()
2021-03-15 08:50:22.636 - amici.petab_import - DEBUG - Adding initial assignments for_
↳[]
2021-03-15 08:50:22.637 - amici.petab_import - DEBUG - Condition table: (1, 0)
2021-03-15 08:50:22.637 - amici.petab_import - DEBUG - Fixed parameters are []
2021-03-15 08:50:22.638 - amici.petab_import - INFO - Overall fixed parameters: 0
2021-03-15 08:50:22.639 - amici.petab_import - INFO - Variable parameters: 2
2021-03-15 08:50:22.655 - amici.sbml_import - INFO - Finished gathering local SBML_
↳symbols ++ (3.76E-03s)
2021-03-15 08:50:22.660 - amici.sbml_import - INFO - Finished processing SBML_
↳parameters ++ (1.52E-04s)
2021-03-15 08:50:22.665 - amici.sbml_import - INFO - Finished processing SBML_
↳compartments ++ (2.55E-04s)
2021-03-15 08:50:22.674 - amici.sbml_import - INFO - Finished processing SBML species_
↳initials +++ (2.79E-04s)
2021-03-15 08:50:22.679 - amici.sbml_import - INFO - Finished processing SBML rate_
↳rules +++ (3.09E-05s)
2021-03-15 08:50:22.680 - amici.sbml_import - INFO - Finished processing SBML species_
↳ ++ (9.89E-03s)
2021-03-15 08:50:22.688 - amici.sbml_import - INFO - Finished processing SBML_
↳reactions ++ (1.64E-03s)
2021-03-15 08:50:22.693 - amici.sbml_import - INFO - Finished processing SBML rules _
↳ ++ (2.03E-04s)
2021-03-15 08:50:22.698 - amici.sbml_import - INFO - Finished processing SBML initial_
↳assignments++ (7.04E-05s)
2021-03-15 08:50:22.704 - amici.sbml_import - INFO - Finished processing SBML species_
↳references ++ (2.42E-04s)
2021-03-15 08:50:22.704 - amici.sbml_import - INFO - Finished importing SBML _
↳ + (5.85E-02s)
2021-03-15 08:50:22.758 - amici.sbml_import - INFO - Finished processing SBML_
↳observables + (4.68E-02s)
2021-03-15 08:50:22.772 - amici.ode_export - INFO - Finished running smart_multiply _
↳ ++ (1.29E-03s)
2021-03-15 08:50:22.785 - amici.ode_export - INFO - Finished simplifying w _
↳ +++ (1.97E-03s)
2021-03-15 08:50:22.785 - amici.ode_export - INFO - Finished computing w _
↳ ++ (7.49E-03s)
2021-03-15 08:50:22.788 - amici.ode_export - INFO - Finished importing SbmlImporter _
↳ + (2.05E-02s)
2021-03-15 08:50:22.810 - amici.ode_export - INFO - Finished simplifying Jy _
↳ ++++ (6.82E-03s)
2021-03-15 08:50:22.810 - amici.ode_export - INFO - Finished computing Jy _
↳ +++ (1.05E-02s)
2021-03-15 08:50:22.832 - amici.ode_export - INFO - Finished writing Jy.cpp _
↳ ++ (3.50E-02s)
2021-03-15 08:50:22.854 - amici.ode_export - INFO - Finished running smart_jacobian _
↳ ++++ (1.02E-02s)
2021-03-15 08:50:22.863 - amici.ode_export - INFO - Finished simplifying dJydsigma _
↳ ++++ (3.55E-03s)
2021-03-15 08:50:22.863 - amici.ode_export - INFO - Finished computing dJydsigma _
↳ +++ (2.29E-02s)

```

(continues on next page)

(continued from previous page)

```

2021-03-15 08:50:22.867 - amici.ode_export - INFO - Finished writing dJydsigmay.cpp ↵
↵      ++ (3.04E-02s)
2021-03-15 08:50:22.884 - amici.ode_export - INFO - Finished running smart_jacobian ↵
↵      ++++ (5.70E-03s)
2021-03-15 08:50:22.895 - amici.ode_export - INFO - Finished simplifying dJydy ↵
↵      ++++ (5.63E-03s)
2021-03-15 08:50:22.897 - amici.ode_export - INFO - Finished computing dJydy ↵
↵      +++ (2.16E-02s)
2021-03-15 08:50:22.904 - amici.ode_export - INFO - Finished writing dJydy.cpp ↵
↵      ++ (3.23E-02s)
2021-03-15 08:50:22.921 - amici.ode_export - INFO - Finished simplifying root ↵
↵      ++++ (7.09E-05s)
2021-03-15 08:50:22.922 - amici.ode_export - INFO - Finished computing root ↵
↵      +++ (6.78E-03s)
2021-03-15 08:50:22.923 - amici.ode_export - INFO - Finished writing root.cpp ↵
↵      ++ (1.28E-02s)
2021-03-15 08:50:22.944 - amici.ode_export - INFO - Finished running smart_jacobian ↵
↵      ++++ (3.90E-03s)
2021-03-15 08:50:22.953 - amici.ode_export - INFO - Finished simplifying dwdp ↵
↵      ++++ (1.53E-03s)
2021-03-15 08:50:22.956 - amici.ode_export - INFO - Finished computing dwdp ↵
↵      +++ (2.09E-02s)
2021-03-15 08:50:22.964 - amici.ode_export - INFO - Finished writing dwdp.cpp ↵
↵      ++ (3.48E-02s)
2021-03-15 08:50:22.991 - amici.ode_export - INFO - Finished running smart_jacobian ↵
↵      ++++ (4.88E-03s)
2021-03-15 08:50:22.997 - amici.ode_export - INFO - Finished simplifying dwdx ↵
↵      ++++ (1.64E-03s)
2021-03-15 08:50:23.000 - amici.ode_export - INFO - Finished computing dwdx ↵
↵      +++ (2.08E-02s)
2021-03-15 08:50:23.006 - amici.ode_export - INFO - Finished writing dwdx.cpp ↵
↵      ++ (3.27E-02s)
2021-03-15 08:50:23.022 - amici.ode_export - INFO - Finished running smart_jacobian ↵
↵      ++++ (1.28E-04s)
2021-03-15 08:50:23.028 - amici.ode_export - INFO - Finished simplifying dwdw ↵
↵      ++++ (8.05E-05s)
2021-03-15 08:50:23.029 - amici.ode_export - INFO - Finished computing dwdw ↵
↵      +++ (1.16E-02s)
2021-03-15 08:50:23.032 - amici.ode_export - INFO - Finished writing dwdw.cpp ↵
↵      ++ (2.06E-02s)
2021-03-15 08:50:23.056 - amici.ode_export - INFO - Finished simplifying xdot ↵
↵      ++++ (2.48E-03s)
2021-03-15 08:50:23.057 - amici.ode_export - INFO - Finished computing xdot ↵
↵      +++ (1.02E-02s)
2021-03-15 08:50:23.066 - amici.ode_export - INFO - Finished writing dxdotdw.cpp ↵
↵      ++ (2.14E-02s)
2021-03-15 08:50:23.089 - amici.ode_export - INFO - Finished running smart_jacobian ↵
↵      ++++ (2.54E-03s)
2021-03-15 08:50:23.100 - amici.ode_export - INFO - Finished simplifying dxdotdx_ ↵
↵explicit      ++++ (1.42E-04s)
2021-03-15 08:50:23.102 - amici.ode_export - INFO - Finished computing dxdotdx_ ↵
↵explicit      +++ (2.35E-02s)
2021-03-15 08:50:23.104 - amici.ode_export - INFO - Finished writing dxdotdx_explicit. ↵
↵cpp      ++ (3.17E-02s)
2021-03-15 08:50:23.133 - amici.ode_export - INFO - Finished running smart_jacobian ↵
↵      ++++ (2.19E-04s)
2021-03-15 08:50:23.142 - amici.ode_export - INFO - Finished simplifying dxdotdp_ ↵
↵explicit      ++++ (1.24E-04s)

```

(continues on next page)

(continued from previous page)

```

2021-03-15 08:50:23.143 - amici.ode_export - INFO - Finished computing dxdotdp_
↳explicit      +++ (1.97E-02s)
2021-03-15 08:50:23.146 - amici.ode_export - INFO - Finished writing dxdotdp_explicit.
↳cpp          ++ (3.14E-02s)
2021-03-15 08:50:23.179 - amici.ode_export - INFO - Finished simplifying y
↳          ++++++ (4.50E-05s)
2021-03-15 08:50:23.179 - amici.ode_export - INFO - Finished computing y
↳          +++++ (4.03E-03s)
2021-03-15 08:50:23.188 - amici.ode_export - INFO - Finished running smart_jacobian
↳          +++++ (8.90E-04s)
2021-03-15 08:50:23.194 - amici.ode_export - INFO - Finished simplifying dydx
↳          ++++++ (6.74E-05s)
2021-03-15 08:50:23.195 - amici.ode_export - INFO - Finished computing dydx
↳          +++++ (2.33E-02s)
2021-03-15 08:50:23.211 - amici.ode_export - INFO - Finished running smart_jacobian
↳          +++++ (1.15E-04s)
2021-03-15 08:50:23.218 - amici.ode_export - INFO - Finished simplifying dydw
↳          ++++++ (9.86E-05s)
2021-03-15 08:50:23.219 - amici.ode_export - INFO - Finished computing dydw
↳          +++++ (1.33E-02s)
2021-03-15 08:50:23.225 - amici.ode_export - INFO - Finished simplifying dydx
↳          +++++ (8.66E-05s)
2021-03-15 08:50:23.226 - amici.ode_export - INFO - Finished computing dydx
↳          +++ (5.92E-02s)
2021-03-15 08:50:23.230 - amici.ode_export - INFO - Finished writing dydx.cpp
↳          ++ (6.91E-02s)
2021-03-15 08:50:23.249 - amici.ode_export - INFO - Finished running smart_jacobian
↳          +++++ (1.44E-04s)
2021-03-15 08:50:23.256 - amici.ode_export - INFO - Finished simplifying dydp
↳          ++++++ (6.76E-05s)
2021-03-15 08:50:23.257 - amici.ode_export - INFO - Finished computing dydp
↳          +++++ (1.17E-02s)
2021-03-15 08:50:23.262 - amici.ode_export - INFO - Finished simplifying dydp
↳          +++++ (6.56E-05s)
2021-03-15 08:50:23.262 - amici.ode_export - INFO - Finished computing dydp
↳          +++ (2.19E-02s)
2021-03-15 08:50:23.263 - amici.ode_export - INFO - Finished writing dydp.cpp
↳          ++ (2.69E-02s)
2021-03-15 08:50:23.278 - amici.ode_export - INFO - Finished simplifying sigmay
↳          ++++++ (4.36E-05s)
2021-03-15 08:50:23.278 - amici.ode_export - INFO - Finished computing sigmay
↳          +++++ (3.84E-03s)
2021-03-15 08:50:23.283 - amici.ode_export - INFO - Finished running smart_jacobian
↳          +++++ (2.24E-04s)
2021-03-15 08:50:23.288 - amici.ode_export - INFO - Finished simplifying dsigmaydp
↳          +++++ (6.41E-05s)
2021-03-15 08:50:23.289 - amici.ode_export - INFO - Finished computing dsigmaydp
↳          +++ (1.77E-02s)
2021-03-15 08:50:23.290 - amici.ode_export - INFO - Finished writing dsigmaydp.cpp
↳          ++ (2.23E-02s)
2021-03-15 08:50:23.299 - amici.ode_export - INFO - Finished writing sigmay.cpp
↳          ++ (1.19E-03s)
2021-03-15 08:50:23.308 - amici.ode_export - INFO - Finished computing stau
↳          +++ (1.14E-04s)
2021-03-15 08:50:23.309 - amici.ode_export - INFO - Finished writing stau.cpp
↳          ++ (4.80E-03s)
2021-03-15 08:50:23.317 - amici.ode_export - INFO - Finished computing deltasx
↳          +++ (1.12E-04s)

```

(continues on next page)

(continued from previous page)

```

2021-03-15 08:50:23.318 - amici.ode_export - INFO - Finished writing deltasx.cpp
↳ ++ (4.36E-03s)
2021-03-15 08:50:23.324 - amici.ode_export - INFO - Finished writing w.cpp
↳ ++ (1.32E-03s)
2021-03-15 08:50:23.336 - amici.ode_export - INFO - Finished simplifying x0
↳ ++++ (4.87E-05s)
2021-03-15 08:50:23.337 - amici.ode_export - INFO - Finished computing x0
↳ +++ (4.14E-03s)
2021-03-15 08:50:23.339 - amici.ode_export - INFO - Finished writing x0.cpp
↳ ++ (9.07E-03s)
2021-03-15 08:50:23.351 - amici.ode_export - INFO - Finished simplifying x0_
↳ fixedParameters ++++ (3.09E-05s)
2021-03-15 08:50:23.352 - amici.ode_export - INFO - Finished computing x0_
↳ fixedParameters +++ (4.07E-03s)
2021-03-15 08:50:23.353 - amici.ode_export - INFO - Finished writing x0_
↳ fixedParameters.cpp ++ (9.17E-03s)
2021-03-15 08:50:23.364 - amici.ode_export - INFO - Finished running smart_jacobian
↳ ++++ (2.02E-04s)
2021-03-15 08:50:23.369 - amici.ode_export - INFO - Finished simplifying sx0
↳ ++++ (8.59E-05s)
2021-03-15 08:50:23.370 - amici.ode_export - INFO - Finished computing sx0
↳ +++ (9.57E-03s)
2021-03-15 08:50:23.371 - amici.ode_export - INFO - Finished writing sx0.cpp
↳ ++ (1.38E-02s)
2021-03-15 08:50:23.383 - amici.ode_export - INFO - Finished running smart_jacobian
↳ ++++ (4.07E-05s)
2021-03-15 08:50:23.390 - amici.ode_export - INFO - Finished running smart_jacobian
↳ ++++ (6.25E-05s)
2021-03-15 08:50:23.396 - amici.ode_export - INFO - Finished simplifying sx0_
↳ fixedParameters ++++ (4.51E-05s)
2021-03-15 08:50:23.397 - amici.ode_export - INFO - Finished computing sx0_
↳ fixedParameters +++ (1.78E-02s)
2021-03-15 08:50:23.398 - amici.ode_export - INFO - Finished writing sx0_
↳ fixedParameters.cpp ++ (2.25E-02s)
2021-03-15 08:50:23.407 - amici.ode_export - INFO - Finished writing xdot.cpp
↳ ++ (2.42E-03s)
2021-03-15 08:50:23.412 - amici.ode_export - INFO - Finished writing y.cpp
↳ ++ (5.83E-04s)
2021-03-15 08:50:23.425 - amici.ode_export - INFO - Finished simplifying x_rdata
↳ ++++ (6.01E-05s)
2021-03-15 08:50:23.425 - amici.ode_export - INFO - Finished computing x_rdata
↳ +++ (4.55E-03s)
2021-03-15 08:50:23.427 - amici.ode_export - INFO - Finished writing x_rdata.cpp
↳ ++ (9.85E-03s)
2021-03-15 08:50:23.442 - amici.ode_export - INFO - Finished simplifying total_cl
↳ ++++ (3.69E-05s)
2021-03-15 08:50:23.442 - amici.ode_export - INFO - Finished computing total_cl
↳ +++ (4.29E-03s)
2021-03-15 08:50:23.443 - amici.ode_export - INFO - Finished writing total_cl.cpp
↳ ++ (9.21E-03s)
2021-03-15 08:50:23.459 - amici.ode_export - INFO - Finished simplifying x_solver
↳ ++++ (7.44E-05s)
2021-03-15 08:50:23.460 - amici.ode_export - INFO - Finished computing x_solver
↳ +++ (5.19E-03s)
2021-03-15 08:50:23.462 - amici.ode_export - INFO - Finished writing x_solver.cpp
↳ ++ (1.14E-02s)
2021-03-15 08:50:23.472 - amici.ode_export - INFO - Finished generating cpp code
↳ + (6.78E-01s)

```

(continues on next page)

(continued from previous page)

```

2021-03-15 08:50:55.810 - amici.ode_export - INFO - Finished compiling cpp code
↳ + (3.23E+01s)
2021-03-15 08:50:55.813 - amici.petab_import - INFO - Finished Importing PETab model
↳ (3.32E+01s)

```

```

running build_ext
Changed extra_compile_args for unix to ['-fopenmp', '-std=c++14']
building 'conversion_reaction_0._conversion_reaction_0' extension
Testing SWIG executable swig4.0... FAILED.
Testing SWIG executable swig3.0... SUCCEEDED.
swigging swig/conversion_reaction_0.i to swig/conversion_reaction_0_wrap.cpp
swig3.0 -python -c++ -modern -outdir conversion_reaction_0 -I/usr/local/lib/python3.8/
↳ dist-packages/amici-0.11.13-py3.8-linux-x86_64.egg/amici/swig -I/usr/local/lib/
↳ python3.8/dist-packages/amici-0.11.13-py3.8-linux-x86_64.egg/amici/include -o swig/
↳ conversion_reaction_0_wrap.cpp swig/conversion_reaction_0.i
creating build
creating build/temp.linux-x86_64-3.8
creating build/temp.linux-x86_64-3.8/swig
x86_64-linux-gnu-gcc -pthread -Wno-unused-result -Wsign-compare -DNDEBUG -g -fwrapv -
↳ O2 -Wall -g -fstack-protector-strong -Wformat -Werror=format-security -g -fwrapv -
↳ O2 -g -fstack-protector-strong -Wformat -Werror=format-security -Wdate-time -D_
↳ FORTIFY_SOURCE=2 -fPIC -I/home/elba/Downloads/pyPESTO/doc/example/amici_models/
↳ conversion_reaction_0 -I/usr/local/lib/python3.8/dist-packages/amici-0.11.13-py3.8-
↳ linux-x86_64.egg/amici/include -I/usr/local/lib/python3.8/dist-packages/amici-0.11.
↳ 13-py3.8-linux-x86_64.egg/amici/ThirdParty/gsl -I/usr/local/lib/python3.8/dist-
↳ packages/amici-0.11.13-py3.8-linux-x86_64.egg/amici/ThirdParty/sundials/include -I/
↳ usr/local/lib/python3.8/dist-packages/amici-0.11.13-py3.8-linux-x86_64.egg/amici/
↳ ThirdParty/SuiteSparse/include -I/usr/include/hdf5/serial -I/usr/include/python3.8 -
↳ c swig/conversion_reaction_0_wrap.cpp -o build/temp.linux-x86_64-3.8/swig/
↳ conversion_reaction_0_wrap.o -fopenmp -std=c++14
x86_64-linux-gnu-gcc -pthread -Wno-unused-result -Wsign-compare -DNDEBUG -g -fwrapv -
↳ O2 -Wall -g -fstack-protector-strong -Wformat -Werror=format-security -g -fwrapv -
↳ O2 -g -fstack-protector-strong -Wformat -Werror=format-security -Wdate-time -D_
↳ FORTIFY_SOURCE=2 -fPIC -I/home/elba/Downloads/pyPESTO/doc/example/amici_models/
↳ conversion_reaction_0 -I/usr/local/lib/python3.8/dist-packages/amici-0.11.13-py3.8-
↳ linux-x86_64.egg/amici/include -I/usr/local/lib/python3.8/dist-packages/amici-0.11.
↳ 13-py3.8-linux-x86_64.egg/amici/ThirdParty/gsl -I/usr/local/lib/python3.8/dist-
↳ packages/amici-0.11.13-py3.8-linux-x86_64.egg/amici/ThirdParty/sundials/include -I/
↳ usr/local/lib/python3.8/dist-packages/amici-0.11.13-py3.8-linux-x86_64.egg/amici/
↳ ThirdParty/SuiteSparse/include -I/usr/include/hdf5/serial -I/usr/include/python3.8 -
↳ c conversion_reaction_0_Jy.cpp -o build/temp.linux-x86_64-3.8/conversion_reaction_0_
↳ Jy.o -fopenmp -std=c++14
x86_64-linux-gnu-gcc -pthread -Wno-unused-result -Wsign-compare -DNDEBUG -g -fwrapv -
↳ O2 -Wall -g -fstack-protector-strong -Wformat -Werror=format-security -g -fwrapv -
↳ O2 -g -fstack-protector-strong -Wformat -Werror=format-security -Wdate-time -D_
↳ FORTIFY_SOURCE=2 -fPIC -I/home/elba/Downloads/pyPESTO/doc/example/amici_models/
↳ conversion_reaction_0 -I/usr/local/lib/python3.8/dist-packages/amici-0.11.13-py3.8-
↳ linux-x86_64.egg/amici/include -I/usr/local/lib/python3.8/dist-packages/amici-0.11.
↳ 13-py3.8-linux-x86_64.egg/amici/ThirdParty/gsl -I/usr/local/lib/python3.8/dist-
↳ packages/amici-0.11.13-py3.8-linux-x86_64.egg/amici/ThirdParty/sundials/include -I/
↳ usr/local/lib/python3.8/dist-packages/amici-0.11.13-py3.8-linux-x86_64.egg/amici/
↳ ThirdParty/SuiteSparse/include -I/usr/include/hdf5/serial -I/usr/include/python3.8 -
↳ c conversion_reaction_0_deltasx.cpp -o build/temp.linux-x86_64-3.8/conversion_
↳ reaction_0_deltasx.o -fopenmp -std=c++14
x86_64-linux-gnu-gcc -pthread -Wno-unused-result -Wsign-compare -DNDEBUG -g -fwrapv -
↳ O2 -Wall -g -fstack-protector-strong -Wformat -Werror=format-security -g -fwrapv -
↳ O2 -g -fstack-protector-strong -Wformat -Werror=format-security -Wdate-time -D_
↳ FORTIFY_SOURCE=2 -fPIC -I/home/elba/Downloads/pyPESTO/doc/example/amici_models/
↳ conversion_reaction_0 -I/usr/local/lib/python3.8/dist-packages/amici-0.11.13-py3.8-
↳ linux-x86_64.egg/amici/include -I/usr/local/lib/python3.8/dist-packages/amici-0.11.
↳ 13-py3.8-linux-x86_64.egg/amici/ThirdParty/gsl -I/usr/local/lib/python3.8/dist-
↳ packages/amici-0.11.13-py3.8-linux-x86_64.egg/amici/ThirdParty/sundials/include -I/
↳ usr/local/lib/python3.8/dist-packages/amici-0.11.13-py3.8-linux-x86_64.egg/amici/
↳ ThirdParty/SuiteSparse/include -I/usr/include/hdf5/serial -I/usr/include/python3.8 -
↳ c conversion_reaction_0_dxdotdp_explicit_rowvals.cpp -o build/temp.linux-x86_64-3.8/

```

(continues on next page)

(continued from previous page)

```

x86_64-linux-gnu-gcc -pthread -Wno-unused-result -Wsign-compare -DNDEBUG -g -fwrapv -
↳O2 -Wall -g -fstack-protector-strong -Wformat -Werror=format-security -g -fwrapv -
↳O2 -g -fstack-protector-strong -Wformat -Werror=format-security -Wdate-time -D_
↳FORTIFY_SOURCE=2 -fPIC -I/home/elba/Downloads/pyPESTO/doc/example/amici_models/
↳conversion_reaction_0 -I/usr/local/lib/python3.8/dist-packages/amici-0.11.13-py3.8-
↳linux-x86_64.egg/amici/include -I/usr/local/lib/python3.8/dist-packages/amici-0.11.
↳13-py3.8-linux-x86_64.egg/amici/ThirdParty/gsl -I/usr/local/lib/python3.8/dist-
↳packages/amici-0.11.13-py3.8-linux-x86_64.egg/amici/ThirdParty/sundials/include -I/
↳usr/local/lib/python3.8/dist-packages/amici-0.11.13-py3.8-linux-x86_64.egg/amici/
↳ThirdParty/SuiteSparse/include -I/usr/include/hdf5/serial -I/usr/include/python3.8 -
↳c conversion_reaction_0_dxdotdw.cpp -o build/temp.linux-x86_64-3.8/conversion_
↳reaction_0_dxdotdw.o -fopenmp -std=c++14
x86_64-linux-gnu-gcc -pthread -Wno-unused-result -Wsign-compare -DNDEBUG -g -fwrapv -
↳O2 -Wall -g -fstack-protector-strong -Wformat -Werror=format-security -g -fwrapv -
↳O2 -g -fstack-protector-strong -Wformat -Werror=format-security -Wdate-time -D_
↳FORTIFY_SOURCE=2 -fPIC -I/home/elba/Downloads/pyPESTO/doc/example/amici_models/
↳conversion_reaction_0 -I/usr/local/lib/python3.8/dist-packages/amici-0.11.13-py3.8-
↳linux-x86_64.egg/amici/include -I/usr/local/lib/python3.8/dist-packages/amici-0.11.
↳13-py3.8-linux-x86_64.egg/amici/ThirdParty/gsl -I/usr/local/lib/python3.8/dist-
↳packages/amici-0.11.13-py3.8-linux-x86_64.egg/amici/ThirdParty/sundials/include -I/
↳usr/local/lib/python3.8/dist-packages/amici-0.11.13-py3.8-linux-x86_64.egg/amici/
↳ThirdParty/SuiteSparse/include -I/usr/include/hdf5/serial -I/usr/include/python3.8 -
↳c conversion_reaction_0_dwdp_rowvals.cpp -o build/temp.linux-x86_64-3.8/conversion_
↳reaction_0_dwdp_rowvals.o -fopenmp -std=c++14
x86_64-linux-gnu-gcc -pthread -Wno-unused-result -Wsign-compare -DNDEBUG -g -fwrapv -
↳O2 -Wall -g -fstack-protector-strong -Wformat -Werror=format-security -g -fwrapv -
↳O2 -g -fstack-protector-strong -Wformat -Werror=format-security -Wdate-time -D_
↳FORTIFY_SOURCE=2 -fPIC -I/home/elba/Downloads/pyPESTO/doc/example/amici_models/
↳conversion_reaction_0 -I/usr/local/lib/python3.8/dist-packages/amici-0.11.13-py3.8-
↳linux-x86_64.egg/amici/include -I/usr/local/lib/python3.8/dist-packages/amici-0.11.
↳13-py3.8-linux-x86_64.egg/amici/ThirdParty/gsl -I/usr/local/lib/python3.8/dist-
↳packages/amici-0.11.13-py3.8-linux-x86_64.egg/amici/ThirdParty/sundials/include -I/
↳usr/local/lib/python3.8/dist-packages/amici-0.11.13-py3.8-linux-x86_64.egg/amici/
↳ThirdParty/SuiteSparse/include -I/usr/include/hdf5/serial -I/usr/include/python3.8 -
↳c conversion_reaction_0_w.cpp -o build/temp.linux-x86_64-3.8/conversion_reaction_0_
↳w.o -fopenmp -std=c++14
x86_64-linux-gnu-gcc -pthread -Wno-unused-result -Wsign-compare -DNDEBUG -g -fwrapv -
↳O2 -Wall -g -fstack-protector-strong -Wformat -Werror=format-security -g -fwrapv -
↳O2 -g -fstack-protector-strong -Wformat -Werror=format-security -Wdate-time -D_
↳FORTIFY_SOURCE=2 -fPIC -I/home/elba/Downloads/pyPESTO/doc/example/amici_models/
↳conversion_reaction_0 -I/usr/local/lib/python3.8/dist-packages/amici-0.11.13-py3.8-
↳linux-x86_64.egg/amici/include -I/usr/local/lib/python3.8/dist-packages/amici-0.11.
↳13-py3.8-linux-x86_64.egg/amici/ThirdParty/gsl -I/usr/local/lib/python3.8/dist-
↳packages/amici-0.11.13-py3.8-linux-x86_64.egg/amici/ThirdParty/sundials/include -I/
↳usr/local/lib/python3.8/dist-packages/amici-0.11.13-py3.8-linux-x86_64.egg/amici/
↳ThirdParty/SuiteSparse/include -I/usr/include/hdf5/serial -I/usr/include/python3.8 -
↳c conversion_reaction_0_dydx.cpp -o build/temp.linux-x86_64-3.8/conversion_reaction_
↳0_dydx.o -fopenmp -std=c++14
x86_64-linux-gnu-gcc -pthread -Wno-unused-result -Wsign-compare -DNDEBUG -g -fwrapv -
↳O2 -Wall -g -fstack-protector-strong -Wformat -Werror=format-security -g -fwrapv -
↳O2 -g -fstack-protector-strong -Wformat -Werror=format-security -Wdate-time -D_
↳FORTIFY_SOURCE=2 -fPIC -I/home/elba/Downloads/pyPESTO/doc/example/amici_models/
↳conversion_reaction_0 -I/usr/local/lib/python3.8/dist-packages/amici-0.11.13-py3.8-
↳linux-x86_64.egg/amici/include -I/usr/local/lib/python3.8/dist-packages/amici-0.11.
↳13-py3.8-linux-x86_64.egg/amici/ThirdParty/gsl -I/usr/local/lib/python3.8/dist-
↳packages/amici-0.11.13-py3.8-linux-x86_64.egg/amici/ThirdParty/sundials/include -I/
↳usr/local/lib/python3.8/dist-packages/amici-0.11.13-py3.8-linux-x86_64.egg/amici/
↳ThirdParty/SuiteSparse/include -I/usr/include/hdf5/serial -I/usr/include/python3.8 -
↳c conversion_reaction_0_stau.cpp -o build/temp.linux-x86_64-3.8/conversion_reaction_
↳0_stau.o -fopenmp -std=c++14

```


(continued from previous page)

```

x86_64-linux-gnu-gcc -pthread -Wno-unused-result -Wsign-compare -DNDEBUG -g -fwrapv -
↳O2 -Wall -g -fstack-protector-strong -Wformat -Werror=format-security -g -fwrapv -
↳O2 -g -fstack-protector-strong -Wformat -Werror=format-security -Wdate-time -D_
↳FORTIFY_SOURCE=2 -fPIC -I/home/elba/Downloads/pyPESTO/doc/example/amici_models/
↳conversion_reaction_0 -I/usr/local/lib/python3.8/dist-packages/amici-0.11.13-py3.8-
↳linux-x86_64.egg/amici/include -I/usr/local/lib/python3.8/dist-packages/amici-0.11.
↳13-py3.8-linux-x86_64.egg/amici/ThirdParty/gsl -I/usr/local/lib/python3.8/dist-
↳packages/amici-0.11.13-py3.8-linux-x86_64.egg/amici/ThirdParty/sundials/include -I/
↳usr/local/lib/python3.8/dist-packages/amici-0.11.13-py3.8-linux-x86_64.egg/amici/
↳ThirdParty/SuiteSparse/include -I/usr/include/hdf5/serial -I/usr/include/python3.8 -
↳c conversion_reaction_0_x0.cpp -o build/temp.linux-x86_64-3.8/conversion_reaction_0_
↳x0.o -fopenmp -std=c++14
x86_64-linux-gnu-gcc -pthread -Wno-unused-result -Wsign-compare -DNDEBUG -g -fwrapv -
↳O2 -Wall -g -fstack-protector-strong -Wformat -Werror=format-security -g -fwrapv -
↳O2 -g -fstack-protector-strong -Wformat -Werror=format-security -Wdate-time -D_
↳FORTIFY_SOURCE=2 -fPIC -I/home/elba/Downloads/pyPESTO/doc/example/amici_models/
↳conversion_reaction_0 -I/usr/local/lib/python3.8/dist-packages/amici-0.11.13-py3.8-
↳linux-x86_64.egg/amici/include -I/usr/local/lib/python3.8/dist-packages/amici-0.11.
↳13-py3.8-linux-x86_64.egg/amici/ThirdParty/gsl -I/usr/local/lib/python3.8/dist-
↳packages/amici-0.11.13-py3.8-linux-x86_64.egg/amici/ThirdParty/sundials/include -I/
↳usr/local/lib/python3.8/dist-packages/amici-0.11.13-py3.8-linux-x86_64.egg/amici/
↳ThirdParty/SuiteSparse/include -I/usr/include/hdf5/serial -I/usr/include/python3.8 -
↳c conversion_reaction_0_total_cl.cpp -o build/temp.linux-x86_64-3.8/conversion_
↳reaction_0_total_cl.o -fopenmp -std=c++14
x86_64-linux-gnu-gcc -pthread -Wno-unused-result -Wsign-compare -DNDEBUG -g -fwrapv -
↳O2 -Wall -g -fstack-protector-strong -Wformat -Werror=format-security -g -fwrapv -
↳O2 -g -fstack-protector-strong -Wformat -Werror=format-security -Wdate-time -D_
↳FORTIFY_SOURCE=2 -fPIC -I/home/elba/Downloads/pyPESTO/doc/example/amici_models/
↳conversion_reaction_0 -I/usr/local/lib/python3.8/dist-packages/amici-0.11.13-py3.8-
↳linux-x86_64.egg/amici/include -I/usr/local/lib/python3.8/dist-packages/amici-0.11.
↳13-py3.8-linux-x86_64.egg/amici/ThirdParty/gsl -I/usr/local/lib/python3.8/dist-
↳packages/amici-0.11.13-py3.8-linux-x86_64.egg/amici/ThirdParty/sundials/include -I/
↳usr/local/lib/python3.8/dist-packages/amici-0.11.13-py3.8-linux-x86_64.egg/amici/
↳ThirdParty/SuiteSparse/include -I/usr/include/hdf5/serial -I/usr/include/python3.8 -
↳c conversion_reaction_0_dwdw_colptrs.cpp -o build/temp.linux-x86_64-3.8/conversion_
↳reaction_0_dwdw_colptrs.o -fopenmp -std=c++14
x86_64-linux-gnu-gcc -pthread -Wno-unused-result -Wsign-compare -DNDEBUG -g -fwrapv -
↳O2 -Wall -g -fstack-protector-strong -Wformat -Werror=format-security -g -fwrapv -
↳O2 -g -fstack-protector-strong -Wformat -Werror=format-security -Wdate-time -D_
↳FORTIFY_SOURCE=2 -fPIC -I/home/elba/Downloads/pyPESTO/doc/example/amici_models/
↳conversion_reaction_0 -I/usr/local/lib/python3.8/dist-packages/amici-0.11.13-py3.8-
↳linux-x86_64.egg/amici/include -I/usr/local/lib/python3.8/dist-packages/amici-0.11.
↳13-py3.8-linux-x86_64.egg/amici/ThirdParty/gsl -I/usr/local/lib/python3.8/dist-
↳packages/amici-0.11.13-py3.8-linux-x86_64.egg/amici/ThirdParty/sundials/include -I/
↳usr/local/lib/python3.8/dist-packages/amici-0.11.13-py3.8-linux-x86_64.egg/amici/
↳ThirdParty/SuiteSparse/include -I/usr/include/hdf5/serial -I/usr/include/python3.8 -
↳c conversion_reaction_0_dJydsigmay.cpp -o build/temp.linux-x86_64-3.8/conversion_
↳reaction_0_dJydsigmay.o -fopenmp -std=c++14
x86_64-linux-gnu-gcc -pthread -Wno-unused-result -Wsign-compare -DNDEBUG -g -fwrapv -
↳O2 -Wall -g -fstack-protector-strong -Wformat -Werror=format-security -g -fwrapv -
↳O2 -g -fstack-protector-strong -Wformat -Werror=format-security -Wdate-time -D_
↳FORTIFY_SOURCE=2 -fPIC -I/home/elba/Downloads/pyPESTO/doc/example/amici_models/
↳conversion_reaction_0 -I/usr/local/lib/python3.8/dist-packages/amici-0.11.13-py3.8-
↳linux-x86_64.egg/amici/include -I/usr/local/lib/python3.8/dist-packages/amici-0.11.
↳13-py3.8-linux-x86_64.egg/amici/ThirdParty/gsl -I/usr/local/lib/python3.8/dist-
↳packages/amici-0.11.13-py3.8-linux-x86_64.egg/amici/ThirdParty/sundials/include -I/
↳usr/local/lib/python3.8/dist-packages/amici-0.11.13-py3.8-linux-x86_64.egg/amici/
↳ThirdParty/SuiteSparse/include -I/usr/include/hdf5/serial -I/usr/include/python3.8 -
↳c conversion_reaction_0_dxdotdx_explicit.cpp -o build/temp.linux-x86_64-3.8/
↳conversion_reaction_0_dxdotdx_explicit.o -fopenmp -std=c++14

```


(continued from previous page)

```

x86_64-linux-gnu-gcc -pthread -Wno-unused-result -Wsign-compare -DNDEBUG -g -fwrapv -
↳O2 -Wall -g -fstack-protector-strong -Wformat -Werror=format-security -g -fwrapv -
↳O2 -g -fstack-protector-strong -Wformat -Werror=format-security -Wdate-time -D_
↳FORTIFY_SOURCE=2 -fPIC -I/home/elba/Downloads/pyPESTO/doc/example/amici_models/
↳conversion_reaction_0 -I/usr/local/lib/python3.8/dist-packages/amici-0.11.13-py3.8-
↳linux-x86_64.egg/amici/include -I/usr/local/lib/python3.8/dist-packages/amici-0.11.
↳13-py3.8-linux-x86_64.egg/amici/ThirdParty/gsl -I/usr/local/lib/python3.8/dist-
↳packages/amici-0.11.13-py3.8-linux-x86_64.egg/amici/ThirdParty/sundials/include -I/
↳usr/local/lib/python3.8/dist-packages/amici-0.11.13-py3.8-linux-x86_64.egg/amici/
↳ThirdParty/SuiteSparse/include -I/usr/include/hdf5/serial -I/usr/include/python3.8 -
↳c conversion_reaction_0_dydp.cpp -o build/temp.linux-x86_64-3.8/conversion_reaction_
↳0_dydp.o -fopenmp -std=c++14
x86_64-linux-gnu-gcc -pthread -Wno-unused-result -Wsign-compare -DNDEBUG -g -fwrapv -
↳O2 -Wall -g -fstack-protector-strong -Wformat -Werror=format-security -g -fwrapv -
↳O2 -g -fstack-protector-strong -Wformat -Werror=format-security -Wdate-time -D_
↳FORTIFY_SOURCE=2 -fPIC -I/home/elba/Downloads/pyPESTO/doc/example/amici_models/
↳conversion_reaction_0 -I/usr/local/lib/python3.8/dist-packages/amici-0.11.13-py3.8-
↳linux-x86_64.egg/amici/include -I/usr/local/lib/python3.8/dist-packages/amici-0.11.
↳13-py3.8-linux-x86_64.egg/amici/ThirdParty/gsl -I/usr/local/lib/python3.8/dist-
↳packages/amici-0.11.13-py3.8-linux-x86_64.egg/amici/ThirdParty/sundials/include -I/
↳usr/local/lib/python3.8/dist-packages/amici-0.11.13-py3.8-linux-x86_64.egg/amici/
↳ThirdParty/SuiteSparse/include -I/usr/include/hdf5/serial -I/usr/include/python3.8 -
↳c conversion_reaction_0_sigmay.cpp -o build/temp.linux-x86_64-3.8/conversion_
↳reaction_0_sigmay.o -fopenmp -std=c++14
x86_64-linux-gnu-gcc -pthread -Wno-unused-result -Wsign-compare -DNDEBUG -g -fwrapv -
↳O2 -Wall -g -fstack-protector-strong -Wformat -Werror=format-security -g -fwrapv -
↳O2 -g -fstack-protector-strong -Wformat -Werror=format-security -Wdate-time -D_
↳FORTIFY_SOURCE=2 -fPIC -I/home/elba/Downloads/pyPESTO/doc/example/amici_models/
↳conversion_reaction_0 -I/usr/local/lib/python3.8/dist-packages/amici-0.11.13-py3.8-
↳linux-x86_64.egg/amici/include -I/usr/local/lib/python3.8/dist-packages/amici-0.11.
↳13-py3.8-linux-x86_64.egg/amici/ThirdParty/gsl -I/usr/local/lib/python3.8/dist-
↳packages/amici-0.11.13-py3.8-linux-x86_64.egg/amici/ThirdParty/sundials/include -I/
↳usr/local/lib/python3.8/dist-packages/amici-0.11.13-py3.8-linux-x86_64.egg/amici/
↳ThirdParty/SuiteSparse/include -I/usr/include/hdf5/serial -I/usr/include/python3.8 -
↳c conversion_reaction_0.cpp -o build/temp.linux-x86_64-3.8/conversion_reaction_0.o -
↳fopenmp -std=c++14
x86_64-linux-gnu-gcc -pthread -Wno-unused-result -Wsign-compare -DNDEBUG -g -fwrapv -
↳O2 -Wall -g -fstack-protector-strong -Wformat -Werror=format-security -g -fwrapv -
↳O2 -g -fstack-protector-strong -Wformat -Werror=format-security -Wdate-time -D_
↳FORTIFY_SOURCE=2 -fPIC -I/home/elba/Downloads/pyPESTO/doc/example/amici_models/
↳conversion_reaction_0 -I/usr/local/lib/python3.8/dist-packages/amici-0.11.13-py3.8-
↳linux-x86_64.egg/amici/include -I/usr/local/lib/python3.8/dist-packages/amici-0.11.
↳13-py3.8-linux-x86_64.egg/amici/ThirdParty/gsl -I/usr/local/lib/python3.8/dist-
↳packages/amici-0.11.13-py3.8-linux-x86_64.egg/amici/ThirdParty/sundials/include -I/
↳usr/local/lib/python3.8/dist-packages/amici-0.11.13-py3.8-linux-x86_64.egg/amici/
↳ThirdParty/SuiteSparse/include -I/usr/include/hdf5/serial -I/usr/include/python3.8 -
↳c conversion_reaction_0_dJdy_colptrs.cpp -o build/temp.linux-x86_64-3.8/conversion_
↳reaction_0_dJdy_colptrs.o -fopenmp -std=c++14
x86_64-linux-gnu-gcc -pthread -Wno-unused-result -Wsign-compare -DNDEBUG -g -fwrapv -
↳O2 -Wall -g -fstack-protector-strong -Wformat -Werror=format-security -g -fwrapv -
↳O2 -g -fstack-protector-strong -Wformat -Werror=format-security -Wdate-time -D_
↳FORTIFY_SOURCE=2 -fPIC -I/home/elba/Downloads/pyPESTO/doc/example/amici_models/
↳conversion_reaction_0 -I/usr/local/lib/python3.8/dist-packages/amici-0.11.13-py3.8-
↳linux-x86_64.egg/amici/include -I/usr/local/lib/python3.8/dist-packages/amici-0.11.
↳13-py3.8-linux-x86_64.egg/amici/ThirdParty/gsl -I/usr/local/lib/python3.8/dist-
↳packages/amici-0.11.13-py3.8-linux-x86_64.egg/amici/ThirdParty/sundials/include -I/
↳usr/local/lib/python3.8/dist-packages/amici-0.11.13-py3.8-linux-x86_64.egg/amici/
↳ThirdParty/SuiteSparse/include -I/usr/include/hdf5/serial -I/usr/include/python3.8 -
↳c conversion_reaction_0_dxdotdx_explicit_colptrs.cpp -o build/temp.linux-x86_64-3.8/
↳conversion_reaction_0_dxdotdx_explicit_colptrs.o -fopenmp -std=c++14

```

(continued from previous page)

```

x86_64-linux-gnu-gcc -pthread -Wno-unused-result -Wsign-compare -DNDEBUG -g -fwrapv -
↳O2 -Wall -g -fstack-protector-strong -Wformat -Werror=format-security -g -fwrapv -
↳O2 -g -fstack-protector-strong -Wformat -Werror=format-security -Wdate-time -D_
↳FORTIFY_SOURCE=2 -fPIC -I/home/elba/Downloads/pyPESTO/doc/example/amici_models/
↳conversion_reaction_0 -I/usr/local/lib/python3.8/dist-packages/amici-0.11.13-py3.8-
↳linux-x86_64.egg/amici/include -I/usr/local/lib/python3.8/dist-packages/amici-0.11.
↳13-py3.8-linux-x86_64.egg/amici/ThirdParty/gsl -I/usr/local/lib/python3.8/dist-
↳packages/amici-0.11.13-py3.8-linux-x86_64.egg/amici/ThirdParty/sundials/include -I/
↳usr/local/lib/python3.8/dist-packages/amici-0.11.13-py3.8-linux-x86_64.egg/amici/
↳ThirdParty/SuiteSparse/include -I/usr/include/hdf5/serial -I/usr/include/python3.8 -
↳c conversion_reaction_0_xdot.cpp -o build/temp.linux-x86_64-3.8/conversion_reaction_
↳0_xdot.o -fopenmp -std=c++14
x86_64-linux-gnu-gcc -pthread -Wno-unused-result -Wsign-compare -DNDEBUG -g -fwrapv -
↳O2 -Wall -g -fstack-protector-strong -Wformat -Werror=format-security -g -fwrapv -
↳O2 -g -fstack-protector-strong -Wformat -Werror=format-security -Wdate-time -D_
↳FORTIFY_SOURCE=2 -fPIC -I/home/elba/Downloads/pyPESTO/doc/example/amici_models/
↳conversion_reaction_0 -I/usr/local/lib/python3.8/dist-packages/amici-0.11.13-py3.8-
↳linux-x86_64.egg/amici/include -I/usr/local/lib/python3.8/dist-packages/amici-0.11.
↳13-py3.8-linux-x86_64.egg/amici/ThirdParty/gsl -I/usr/local/lib/python3.8/dist-
↳packages/amici-0.11.13-py3.8-linux-x86_64.egg/amici/ThirdParty/sundials/include -I/
↳usr/local/lib/python3.8/dist-packages/amici-0.11.13-py3.8-linux-x86_64.egg/amici/
↳ThirdParty/SuiteSparse/include -I/usr/include/hdf5/serial -I/usr/include/python3.8 -
↳c conversion_reaction_0_dwdx.cpp -o build/temp.linux-x86_64-3.8/conversion_reaction_
↳0_dwdx.o -fopenmp -std=c++14
x86_64-linux-gnu-gcc -pthread -Wno-unused-result -Wsign-compare -DNDEBUG -g -fwrapv -
↳O2 -Wall -g -fstack-protector-strong -Wformat -Werror=format-security -g -fwrapv -
↳O2 -g -fstack-protector-strong -Wformat -Werror=format-security -Wdate-time -D_
↳FORTIFY_SOURCE=2 -fPIC -I/home/elba/Downloads/pyPESTO/doc/example/amici_models/
↳conversion_reaction_0 -I/usr/local/lib/python3.8/dist-packages/amici-0.11.13-py3.8-
↳linux-x86_64.egg/amici/include -I/usr/local/lib/python3.8/dist-packages/amici-0.11.
↳13-py3.8-linux-x86_64.egg/amici/ThirdParty/gsl -I/usr/local/lib/python3.8/dist-
↳packages/amici-0.11.13-py3.8-linux-x86_64.egg/amici/ThirdParty/sundials/include -I/
↳usr/local/lib/python3.8/dist-packages/amici-0.11.13-py3.8-linux-x86_64.egg/amici/
↳ThirdParty/SuiteSparse/include -I/usr/include/hdf5/serial -I/usr/include/python3.8 -
↳c conversion_reaction_0_dwdp.cpp -o build/temp.linux-x86_64-3.8/conversion_reaction_
↳0_dwdp.o -fopenmp -std=c++14
x86_64-linux-gnu-gcc -pthread -Wno-unused-result -Wsign-compare -DNDEBUG -g -fwrapv -
↳O2 -Wall -g -fstack-protector-strong -Wformat -Werror=format-security -g -fwrapv -
↳O2 -g -fstack-protector-strong -Wformat -Werror=format-security -Wdate-time -D_
↳FORTIFY_SOURCE=2 -fPIC -I/home/elba/Downloads/pyPESTO/doc/example/amici_models/
↳conversion_reaction_0 -I/usr/local/lib/python3.8/dist-packages/amici-0.11.13-py3.8-
↳linux-x86_64.egg/amici/include -I/usr/local/lib/python3.8/dist-packages/amici-0.11.
↳13-py3.8-linux-x86_64.egg/amici/ThirdParty/gsl -I/usr/local/lib/python3.8/dist-
↳packages/amici-0.11.13-py3.8-linux-x86_64.egg/amici/ThirdParty/sundials/include -I/
↳usr/local/lib/python3.8/dist-packages/amici-0.11.13-py3.8-linux-x86_64.egg/amici/
↳ThirdParty/SuiteSparse/include -I/usr/include/hdf5/serial -I/usr/include/python3.8 -
↳c conversion_reaction_0_dwdw.cpp -o build/temp.linux-x86_64-3.8/conversion_reaction_
↳0_dwdw.o -fopenmp -std=c++14
x86_64-linux-gnu-gcc -pthread -Wno-unused-result -Wsign-compare -DNDEBUG -g -fwrapv -
↳O2 -Wall -g -fstack-protector-strong -Wformat -Werror=format-security -g -fwrapv -
↳O2 -g -fstack-protector-strong -Wformat -Werror=format-security -Wdate-time -D_
↳FORTIFY_SOURCE=2 -fPIC -I/home/elba/Downloads/pyPESTO/doc/example/amici_models/
↳conversion_reaction_0 -I/usr/local/lib/python3.8/dist-packages/amici-0.11.13-py3.8-
↳linux-x86_64.egg/amici/include -I/usr/local/lib/python3.8/dist-packages/amici-0.11.
↳13-py3.8-linux-x86_64.egg/amici/ThirdParty/gsl -I/usr/local/lib/python3.8/dist-
↳packages/amici-0.11.13-py3.8-linux-x86_64.egg/amici/ThirdParty/sundials/include -I/
↳usr/local/lib/python3.8/dist-packages/amici-0.11.13-py3.8-linux-x86_64.egg/amici/
↳ThirdParty/SuiteSparse/include -I/usr/include/hdf5/serial -I/usr/include/python3.8 -
↳c conversion_reaction_0_y.cpp -o build/temp.linux-x86_64-3.8/conversion_reaction_0_
↳y.o -fopenmp -std=c++14

```

(continues on next page)

(continued from previous page)

```

x86_64-linux-gnu-gcc -pthread -Wno-unused-result -Wsign-compare -DNDEBUG -g -fwrapv -
↳O2 -Wall -g -fstack-protector-strong -Wformat -Werror=format-security -g -fwrapv -
↳O2 -g -fstack-protector-strong -Wformat -Werror=format-security -Wdate-time -D_
↳FORTIFY_SOURCE=2 -fPIC -I/home/elba/Downloads/pyPESTO/doc/example/amici_models/
↳conversion_reaction_0 -I/usr/local/lib/python3.8/dist-packages/amici-0.11.13-py3.8-
↳linux-x86_64.egg/amici/include -I/usr/local/lib/python3.8/dist-packages/amici-0.11.
↳13-py3.8-linux-x86_64.egg/amici/ThirdParty/gsl -I/usr/local/lib/python3.8/dist-
↳packages/amici-0.11.13-py3.8-linux-x86_64.egg/amici/ThirdParty/sundials/include -I/
↳usr/local/lib/python3.8/dist-packages/amici-0.11.13-py3.8-linux-x86_64.egg/amici/
↳ThirdParty/SuiteSparse/include -I/usr/include/hdf5/serial -I/usr/include/python3.8 -
↳c conversion_reaction_0_x_solver.cpp -o build/temp.linux-x86_64-3.8/conversion_
↳reaction_0_x_solver.o -fopenmp -std=c++14
x86_64-linux-gnu-gcc -pthread -Wno-unused-result -Wsign-compare -DNDEBUG -g -fwrapv -
↳O2 -Wall -g -fstack-protector-strong -Wformat -Werror=format-security -g -fwrapv -
↳O2 -g -fstack-protector-strong -Wformat -Werror=format-security -Wdate-time -D_
↳FORTIFY_SOURCE=2 -fPIC -I/home/elba/Downloads/pyPESTO/doc/example/amici_models/
↳conversion_reaction_0 -I/usr/local/lib/python3.8/dist-packages/amici-0.11.13-py3.8-
↳linux-x86_64.egg/amici/include -I/usr/local/lib/python3.8/dist-packages/amici-0.11.
↳13-py3.8-linux-x86_64.egg/amici/ThirdParty/gsl -I/usr/local/lib/python3.8/dist-
↳packages/amici-0.11.13-py3.8-linux-x86_64.egg/amici/ThirdParty/sundials/include -I/
↳usr/local/lib/python3.8/dist-packages/amici-0.11.13-py3.8-linux-x86_64.egg/amici/
↳ThirdParty/SuiteSparse/include -I/usr/include/hdf5/serial -I/usr/include/python3.8 -
↳c conversion_reaction_0_dJydy_rowvals.cpp -o build/temp.linux-x86_64-3.8/conversion_
↳reaction_0_dJydy_rowvals.o -fopenmp -std=c++14
x86_64-linux-gnu-gcc -pthread -Wno-unused-result -Wsign-compare -DNDEBUG -g -fwrapv -
↳O2 -Wall -g -fstack-protector-strong -Wformat -Werror=format-security -g -fwrapv -
↳O2 -g -fstack-protector-strong -Wformat -Werror=format-security -Wdate-time -D_
↳FORTIFY_SOURCE=2 -fPIC -I/home/elba/Downloads/pyPESTO/doc/example/amici_models/
↳conversion_reaction_0 -I/usr/local/lib/python3.8/dist-packages/amici-0.11.13-py3.8-
↳linux-x86_64.egg/amici/include -I/usr/local/lib/python3.8/dist-packages/amici-0.11.
↳13-py3.8-linux-x86_64.egg/amici/ThirdParty/gsl -I/usr/local/lib/python3.8/dist-
↳packages/amici-0.11.13-py3.8-linux-x86_64.egg/amici/ThirdParty/sundials/include -I/
↳usr/local/lib/python3.8/dist-packages/amici-0.11.13-py3.8-linux-x86_64.egg/amici/
↳ThirdParty/SuiteSparse/include -I/usr/include/hdf5/serial -I/usr/include/python3.8 -
↳c conversion_reaction_0_sx0.cpp -o build/temp.linux-x86_64-3.8/conversion_reaction_
↳0_sx0.o -fopenmp -std=c++14
x86_64-linux-gnu-gcc -pthread -Wno-unused-result -Wsign-compare -DNDEBUG -g -fwrapv -
↳O2 -Wall -g -fstack-protector-strong -Wformat -Werror=format-security -g -fwrapv -
↳O2 -g -fstack-protector-strong -Wformat -Werror=format-security -Wdate-time -D_
↳FORTIFY_SOURCE=2 -fPIC -I/home/elba/Downloads/pyPESTO/doc/example/amici_models/
↳conversion_reaction_0 -I/usr/local/lib/python3.8/dist-packages/amici-0.11.13-py3.8-
↳linux-x86_64.egg/amici/include -I/usr/local/lib/python3.8/dist-packages/amici-0.11.
↳13-py3.8-linux-x86_64.egg/amici/ThirdParty/gsl -I/usr/local/lib/python3.8/dist-
↳packages/amici-0.11.13-py3.8-linux-x86_64.egg/amici/ThirdParty/sundials/include -I/
↳usr/local/lib/python3.8/dist-packages/amici-0.11.13-py3.8-linux-x86_64.egg/amici/
↳ThirdParty/SuiteSparse/include -I/usr/include/hdf5/serial -I/usr/include/python3.8 -
↳c conversion_reaction_0_dsigmaydp.cpp -o build/temp.linux-x86_64-3.8/conversion_
↳reaction_0_dsigmaydp.o -fopenmp -std=c++14
x86_64-linux-gnu-gcc -pthread -Wno-unused-result -Wsign-compare -DNDEBUG -g -fwrapv -
↳O2 -Wall -g -fstack-protector-strong -Wformat -Werror=format-security -g -fwrapv -
↳O2 -g -fstack-protector-strong -Wformat -Werror=format-security -Wdate-time -D_
↳FORTIFY_SOURCE=2 -fPIC -I/home/elba/Downloads/pyPESTO/doc/example/amici_models/
↳conversion_reaction_0 -I/usr/local/lib/python3.8/dist-packages/amici-0.11.13-py3.8-
↳linux-x86_64.egg/amici/include -I/usr/local/lib/python3.8/dist-packages/amici-0.11.
↳13-py3.8-linux-x86_64.egg/amici/ThirdParty/gsl -I/usr/local/lib/python3.8/dist-
↳packages/amici-0.11.13-py3.8-linux-x86_64.egg/amici/ThirdParty/sundials/include -I/
↳usr/local/lib/python3.8/dist-packages/amici-0.11.13-py3.8-linux-x86_64.egg/amici/
↳ThirdParty/SuiteSparse/include -I/usr/include/hdf5/serial -I/usr/include/python3.8 -
↳c wrapfunctions.cpp -o build/temp.linux-x86_64-3.8/wrapfunctions.o -fopenmp -
↳std=c++14

```

(continued from previous page)

```

x86_64-linux-gnu-gcc -pthread -Wno-unused-result -Wsign-compare -DNDEBUG -g -fwrapv -
↳O2 -Wall -g -fstack-protector-strong -Wformat -Werror=format-security -g -fwrapv -
↳O2 -g -fstack-protector-strong -Wformat -Werror=format-security -Wdate-time -D_
↳FORTIFY_SOURCE=2 -fPIC -I/home/elba/Downloads/pyPESTO/doc/example/amici_models/
↳conversion_reaction_0 -I/usr/local/lib/python3.8/dist-packages/amici-0.11.13-py3.8-
↳linux-x86_64.egg/amici/include -I/usr/local/lib/python3.8/dist-packages/amici-0.11.
↳13-py3.8-linux-x86_64.egg/amici/ThirdParty/gsl -I/usr/local/lib/python3.8/dist-
↳packages/amici-0.11.13-py3.8-linux-x86_64.egg/amici/ThirdParty/sundials/include -I/
↳usr/local/lib/python3.8/dist-packages/amici-0.11.13-py3.8-linux-x86_64.egg/amici/
↳ThirdParty/SuiteSparse/include -I/usr/include/hdf5/serial -I/usr/include/python3.8 -
↳c conversion_reaction_0_dxdotdx_explicit_rowvals.cpp -o build/temp.linux-x86_64-3.8/
↳conversion_reaction_0_dxdotdx_explicit_rowvals.o -fopenmp -std=c++14
x86_64-linux-gnu-gcc -pthread -Wno-unused-result -Wsign-compare -DNDEBUG -g -fwrapv -
↳O2 -Wall -g -fstack-protector-strong -Wformat -Werror=format-security -g -fwrapv -
↳O2 -g -fstack-protector-strong -Wformat -Werror=format-security -Wdate-time -D_
↳FORTIFY_SOURCE=2 -fPIC -I/home/elba/Downloads/pyPESTO/doc/example/amici_models/
↳conversion_reaction_0 -I/usr/local/lib/python3.8/dist-packages/amici-0.11.13-py3.8-
↳linux-x86_64.egg/amici/include -I/usr/local/lib/python3.8/dist-packages/amici-0.11.
↳13-py3.8-linux-x86_64.egg/amici/ThirdParty/gsl -I/usr/local/lib/python3.8/dist-
↳packages/amici-0.11.13-py3.8-linux-x86_64.egg/amici/ThirdParty/sundials/include -I/
↳usr/local/lib/python3.8/dist-packages/amici-0.11.13-py3.8-linux-x86_64.egg/amici/
↳ThirdParty/SuiteSparse/include -I/usr/include/hdf5/serial -I/usr/include/python3.8 -
↳c conversion_reaction_0_dxdotdw_colptrs.cpp -o build/temp.linux-x86_64-3.8/
↳conversion_reaction_0_dxdotdw_colptrs.o -fopenmp -std=c++14
x86_64-linux-gnu-gcc -pthread -Wno-unused-result -Wsign-compare -DNDEBUG -g -fwrapv -
↳O2 -Wall -g -fstack-protector-strong -Wformat -Werror=format-security -g -fwrapv -
↳O2 -g -fstack-protector-strong -Wformat -Werror=format-security -Wdate-time -D_
↳FORTIFY_SOURCE=2 -fPIC -I/home/elba/Downloads/pyPESTO/doc/example/amici_models/
↳conversion_reaction_0 -I/usr/local/lib/python3.8/dist-packages/amici-0.11.13-py3.8-
↳linux-x86_64.egg/amici/include -I/usr/local/lib/python3.8/dist-packages/amici-0.11.
↳13-py3.8-linux-x86_64.egg/amici/ThirdParty/gsl -I/usr/local/lib/python3.8/dist-
↳packages/amici-0.11.13-py3.8-linux-x86_64.egg/amici/ThirdParty/sundials/include -I/
↳usr/local/lib/python3.8/dist-packages/amici-0.11.13-py3.8-linux-x86_64.egg/amici/
↳ThirdParty/SuiteSparse/include -I/usr/include/hdf5/serial -I/usr/include/python3.8 -
↳c conversion_reaction_0_x_rdata.cpp -o build/temp.linux-x86_64-3.8/conversion_
↳reaction_0_x_rdata.o -fopenmp -std=c++14
x86_64-linux-gnu-gcc -pthread -Wno-unused-result -Wsign-compare -DNDEBUG -g -fwrapv -
↳O2 -Wall -g -fstack-protector-strong -Wformat -Werror=format-security -g -fwrapv -
↳O2 -g -fstack-protector-strong -Wformat -Werror=format-security -Wdate-time -D_
↳FORTIFY_SOURCE=2 -fPIC -I/home/elba/Downloads/pyPESTO/doc/example/amici_models/
↳conversion_reaction_0 -I/usr/local/lib/python3.8/dist-packages/amici-0.11.13-py3.8-
↳linux-x86_64.egg/amici/include -I/usr/local/lib/python3.8/dist-packages/amici-0.11.
↳13-py3.8-linux-x86_64.egg/amici/ThirdParty/gsl -I/usr/local/lib/python3.8/dist-
↳packages/amici-0.11.13-py3.8-linux-x86_64.egg/amici/ThirdParty/sundials/include -I/
↳usr/local/lib/python3.8/dist-packages/amici-0.11.13-py3.8-linux-x86_64.egg/amici/
↳ThirdParty/SuiteSparse/include -I/usr/include/hdf5/serial -I/usr/include/python3.8 -
↳c conversion_reaction_0_dxdotdp_explicit.cpp -o build/temp.linux-x86_64-3.8/
↳conversion_reaction_0_dxdotdp_explicit.o -fopenmp -std=c++14
x86_64-linux-gnu-gcc -pthread -Wno-unused-result -Wsign-compare -DNDEBUG -g -fwrapv -
↳O2 -Wall -g -fstack-protector-strong -Wformat -Werror=format-security -g -fwrapv -
↳O2 -g -fstack-protector-strong -Wformat -Werror=format-security -Wdate-time -D_
↳FORTIFY_SOURCE=2 -fPIC -I/home/elba/Downloads/pyPESTO/doc/example/amici_models/
↳conversion_reaction_0 -I/usr/local/lib/python3.8/dist-packages/amici-0.11.13-py3.8-
↳linux-x86_64.egg/amici/include -I/usr/local/lib/python3.8/dist-packages/amici-0.11.
↳13-py3.8-linux-x86_64.egg/amici/ThirdParty/gsl -I/usr/local/lib/python3.8/dist-
↳packages/amici-0.11.13-py3.8-linux-x86_64.egg/amici/ThirdParty/sundials/include -I/
↳usr/local/lib/python3.8/dist-packages/amici-0.11.13-py3.8-linux-x86_64.egg/amici/
↳ThirdParty/SuiteSparse/include -I/usr/include/hdf5/serial -I/usr/include/python3.8 -
↳c conversion_reaction_0_sx0_fixedParameters.cpp -o build/temp.linux-x86_64-3.8/
↳conversion_reaction_0_sx0_fixedParameters.o -fopenmp -std=c++14

```

(continues on next page)

(continued from previous page)

```

x86_64-linux-gnu-gcc -pthread -Wno-unused-result -Wsign-compare -DNDEBUG -g -fwrapv -
↳O2 -Wall -g -fstack-protector-strong -Wformat -Werror=format-security -g -fwrapv -
↳O2 -g -fstack-protector-strong -Wformat -Werror=format-security -Wdate-time -D_
↳FORTIFY_SOURCE=2 -fPIC -I/home/elba/Downloads/pyPESTO/doc/example/amici_models/
↳conversion_reaction_0 -I/usr/local/lib/python3.8/dist-packages/amici-0.11.13-py3.8-
↳linux-x86_64.egg/amici/include -I/usr/local/lib/python3.8/dist-packages/amici-0.11.
↳13-py3.8-linux-x86_64.egg/amici/ThirdParty/gsl -I/usr/local/lib/python3.8/dist-
↳packages/amici-0.11.13-py3.8-linux-x86_64.egg/amici/ThirdParty/sundials/include -I/
↳usr/local/lib/python3.8/dist-packages/amici-0.11.13-py3.8-linux-x86_64.egg/amici/
↳ThirdParty/SuiteSparse/include -I/usr/include/hdf5/serial -I/usr/include/python3.8 -
↳c conversion_reaction_0_dxdotdp_explicit_colptrs.cpp -o build/temp.linux-x86_64-3.8/
↳conversion_reaction_0_dxdotdp_explicit_colptrs.o -fopenmp -std=c++14
x86_64-linux-gnu-gcc -pthread -Wno-unused-result -Wsign-compare -DNDEBUG -g -fwrapv -
↳O2 -Wall -g -fstack-protector-strong -Wformat -Werror=format-security -g -fwrapv -
↳O2 -g -fstack-protector-strong -Wformat -Werror=format-security -Wdate-time -D_
↳FORTIFY_SOURCE=2 -fPIC -I/home/elba/Downloads/pyPESTO/doc/example/amici_models/
↳conversion_reaction_0 -I/usr/local/lib/python3.8/dist-packages/amici-0.11.13-py3.8-
↳linux-x86_64.egg/amici/include -I/usr/local/lib/python3.8/dist-packages/amici-0.11.
↳13-py3.8-linux-x86_64.egg/amici/ThirdParty/gsl -I/usr/local/lib/python3.8/dist-
↳packages/amici-0.11.13-py3.8-linux-x86_64.egg/amici/ThirdParty/sundials/include -I/
↳usr/local/lib/python3.8/dist-packages/amici-0.11.13-py3.8-linux-x86_64.egg/amici/
↳ThirdParty/SuiteSparse/include -I/usr/include/hdf5/serial -I/usr/include/python3.8 -
↳c conversion_reaction_0_dwdx_colptrs.cpp -o build/temp.linux-x86_64-3.8/conversion_
↳reaction_0_dwdx_colptrs.o -fopenmp -std=c++14
x86_64-linux-gnu-gcc -pthread -Wno-unused-result -Wsign-compare -DNDEBUG -g -fwrapv -
↳O2 -Wall -g -fstack-protector-strong -Wformat -Werror=format-security -g -fwrapv -
↳O2 -g -fstack-protector-strong -Wformat -Werror=format-security -Wdate-time -D_
↳FORTIFY_SOURCE=2 -fPIC -I/home/elba/Downloads/pyPESTO/doc/example/amici_models/
↳conversion_reaction_0 -I/usr/local/lib/python3.8/dist-packages/amici-0.11.13-py3.8-
↳linux-x86_64.egg/amici/include -I/usr/local/lib/python3.8/dist-packages/amici-0.11.
↳13-py3.8-linux-x86_64.egg/amici/ThirdParty/gsl -I/usr/local/lib/python3.8/dist-
↳packages/amici-0.11.13-py3.8-linux-x86_64.egg/amici/ThirdParty/sundials/include -I/
↳usr/local/lib/python3.8/dist-packages/amici-0.11.13-py3.8-linux-x86_64.egg/amici/
↳ThirdParty/SuiteSparse/include -I/usr/include/hdf5/serial -I/usr/include/python3.8 -
↳c conversion_reaction_0_dwdp_colptrs.cpp -o build/temp.linux-x86_64-3.8/conversion_
↳reaction_0_dwdp_colptrs.o -fopenmp -std=c++14
x86_64-linux-gnu-gcc -pthread -Wno-unused-result -Wsign-compare -DNDEBUG -g -fwrapv -
↳O2 -Wall -g -fstack-protector-strong -Wformat -Werror=format-security -g -fwrapv -
↳O2 -g -fstack-protector-strong -Wformat -Werror=format-security -Wdate-time -D_
↳FORTIFY_SOURCE=2 -fPIC -I/home/elba/Downloads/pyPESTO/doc/example/amici_models/
↳conversion_reaction_0 -I/usr/local/lib/python3.8/dist-packages/amici-0.11.13-py3.8-
↳linux-x86_64.egg/amici/include -I/usr/local/lib/python3.8/dist-packages/amici-0.11.
↳13-py3.8-linux-x86_64.egg/amici/ThirdParty/gsl -I/usr/local/lib/python3.8/dist-
↳packages/amici-0.11.13-py3.8-linux-x86_64.egg/amici/ThirdParty/sundials/include -I/
↳usr/local/lib/python3.8/dist-packages/amici-0.11.13-py3.8-linux-x86_64.egg/amici/
↳ThirdParty/SuiteSparse/include -I/usr/include/hdf5/serial -I/usr/include/python3.8 -
↳c conversion_reaction_0_x0_fixedParameters.cpp -o build/temp.linux-x86_64-3.8/
↳conversion_reaction_0_x0_fixedParameters.o -fopenmp -std=c++14
x86_64-linux-gnu-gcc -pthread -Wno-unused-result -Wsign-compare -DNDEBUG -g -fwrapv -
↳O2 -Wall -g -fstack-protector-strong -Wformat -Werror=format-security -g -fwrapv -
↳O2 -g -fstack-protector-strong -Wformat -Werror=format-security -Wdate-time -D_
↳FORTIFY_SOURCE=2 -fPIC -I/home/elba/Downloads/pyPESTO/doc/example/amici_models/
↳conversion_reaction_0 -I/usr/local/lib/python3.8/dist-packages/amici-0.11.13-py3.8-
↳linux-x86_64.egg/amici/include -I/usr/local/lib/python3.8/dist-packages/amici-0.11.
↳13-py3.8-linux-x86_64.egg/amici/ThirdParty/gsl -I/usr/local/lib/python3.8/dist-
↳packages/amici-0.11.13-py3.8-linux-x86_64.egg/amici/ThirdParty/sundials/include -I/
↳usr/local/lib/python3.8/dist-packages/amici-0.11.13-py3.8-linux-x86_64.egg/amici/
↳ThirdParty/SuiteSparse/include -I/usr/include/hdf5/serial -I/usr/include/python3.8 -
↳c conversion_reaction_0_dxdotdw_rowvals.cpp -o build/temp.linux-x86_64-3.8/
↳conversion_reaction_0_dxdotdw_rowvals.o -fopenmp -std=c++14

```



```

x86_64-linux-gnu-g++ -pthread -shared -Wl,-O1 -Wl,-Bsymbolic-functions -Wl,-Bsymbolic-
functions -Wl,-z,relro -g -fwrapv -O2 -Wl,-Bsymbolic-functions -Wl,-z,relro -g -
fwrapv -O2 -g -fstack-protector-strong -Wformat -Werror=format-security -Wdate-time
-D_FORTIFY_SOURCE=2 build/temp.linux-x86_64-3.8/swig/conversion_reaction_0_wrap.o
build/temp.linux-x86_64-3.8/conversion_reaction_0_Jy.o build/temp.linux-x86_64-3.8/
conversion_reaction_0_deltasx.o build/temp.linux-x86_64-3.8/conversion_reaction_0
dxdotdp_explicit_rowvals.o build/temp.linux-x86_64-3.8/conversion_reaction_0
dxdotdw.o build/temp.linux-x86_64-3.8/conversion_reaction_0_dwdp_rowvals.o build/
temp.linux-x86_64-3.8/conversion_reaction_0_w.o build/temp.linux-x86_64-3.8/
conversion_reaction_0_dydx.o build/temp.linux-x86_64-3.8/conversion_reaction_0_status
.o build/temp.linux-x86_64-3.8/conversion_reaction_0_x0.o build/temp.linux-x86_64-3.
8/conversion_reaction_0_total.o build/temp.linux-x86_64-3.8/conversion_reaction_0

```

```
66 8/conversion_reaction_0_total_ci.0 build/temp.linux-x86_64-3.8/conversion_reaction_0
67 0 dwdw colptrs.0 build/temp.linux-x86_64-3.8/conversion_reaction_0 dwdw colptrs.0
```

(continued from previous page)

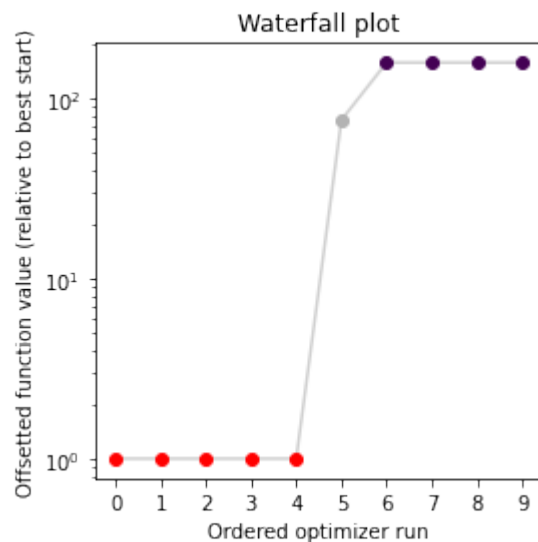
Commonly, as a first step, optimization is performed, in order to find good parameter point estimates.

```
[2]: %%time
result = optimize.minimize(problem, n_starts=10)

Parameters obtained from history and optimizer do not match: [ -0.91617976 -10.
↪39367452], [ -0.9161923 -10.39367204]

CPU times: user 2.21 s, sys: 406 ms, total: 2.62 s
Wall time: 2.06 s
```

```
[3]: ax = visualize.waterfall(result, size=(4,4))
```



Next, we perform sampling. Here, we employ a `pypesto.sample.AdaptiveParallelTemperingSampler` sampler, which runs Markov Chain Monte Carlo (MCMC) chains on different temperatures. For each chain, we employ a `pypesto.sample.AdaptiveMetropolisSampler`. For more on the samplers see below or the API documentation.

```
[4]: sampler = sample.AdaptiveParallelTemperingSampler(
    internal_sampler=sample.AdaptiveMetropolisSampler(),
    n_chains=3)
```

For the actual sampling, we call the `pypesto.sample.sample` function. By passing the result object to the function, the previously found global optimum is used as starting point for the MCMC sampling.

```
[5]: %%time
result = sample.sample(problem, n_samples=10000, sampler=sampler, result=result)

100%|| 10000/10000 [00:55<00:00, 179.06it/s]

CPU times: user 1min, sys: 9.35 s, total: 1min 9s
Wall time: 55.9 s
```

When the sampling is finished, we can analyse our results. A first thing to do is to analyze the sampling burn-in:

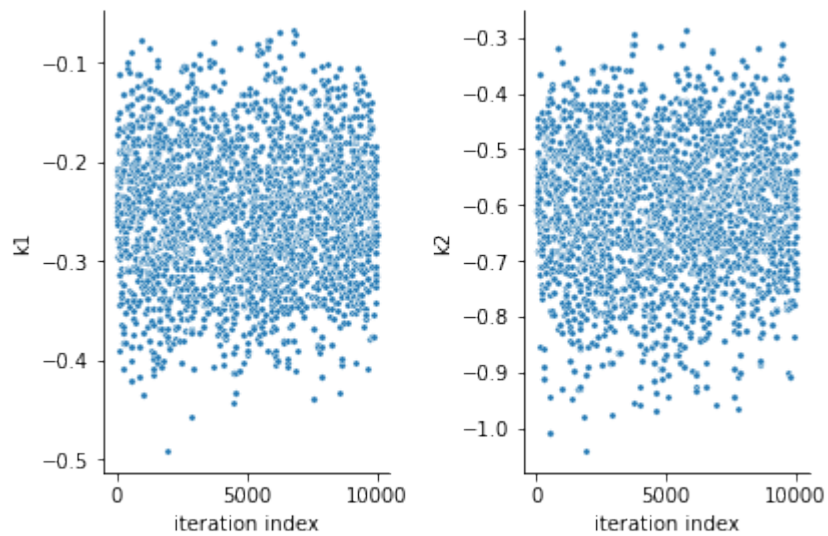
```
[6]: sample.geweke_test(result)
```

```
[6]: 0
```

pyPESTO provides functions to analyse both the sampling process as well as the obtained sampling result. Visualizing the traces e.g. allows to detect burn-in phases, or fine-tune hyperparameters. First, the parameter trajectories can be visualized:

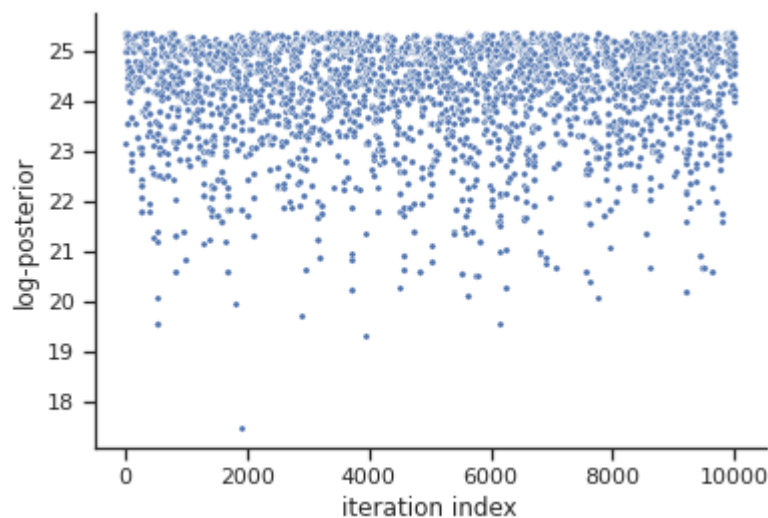
```
[7]: sample.geweke_test(result)
```

```
ax = visualize.sampling_parameter_traces(result, use_problem_bounds=False)
```



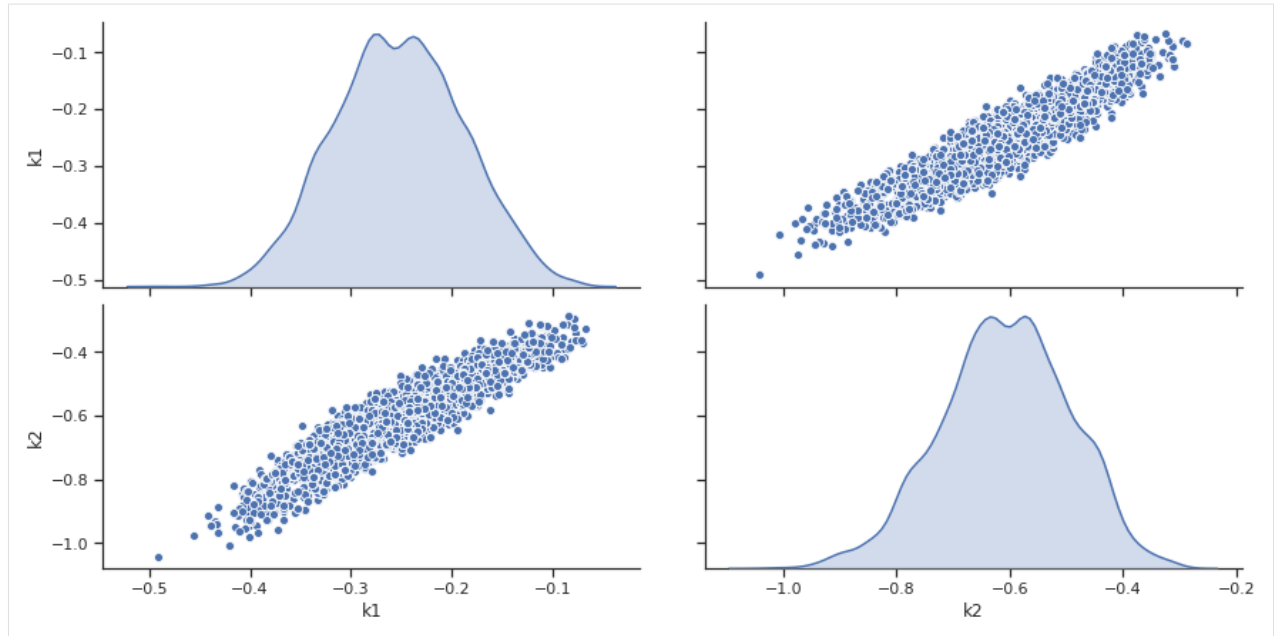
Next, also the log posterior trace can be visualized:

```
[8]: ax = visualize.sampling_fval_traces(result)
```



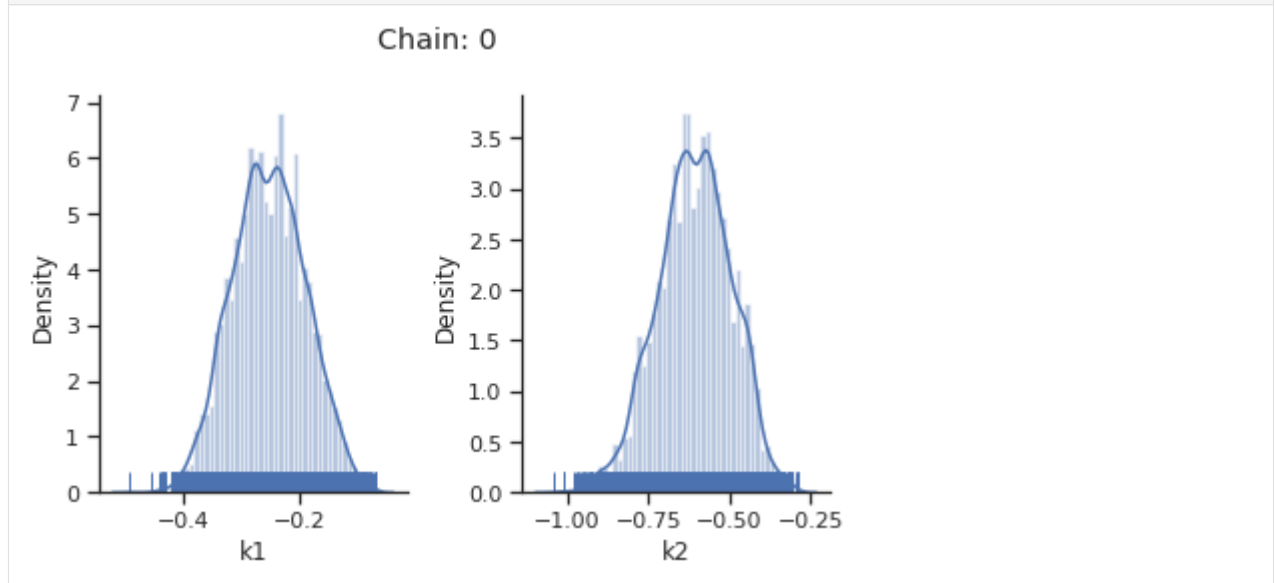
To visualize the result, there are various options. The scatter plot shows histograms of 1-dim parameter marginals and scatter plots of 2-dimensional parameter combinations:

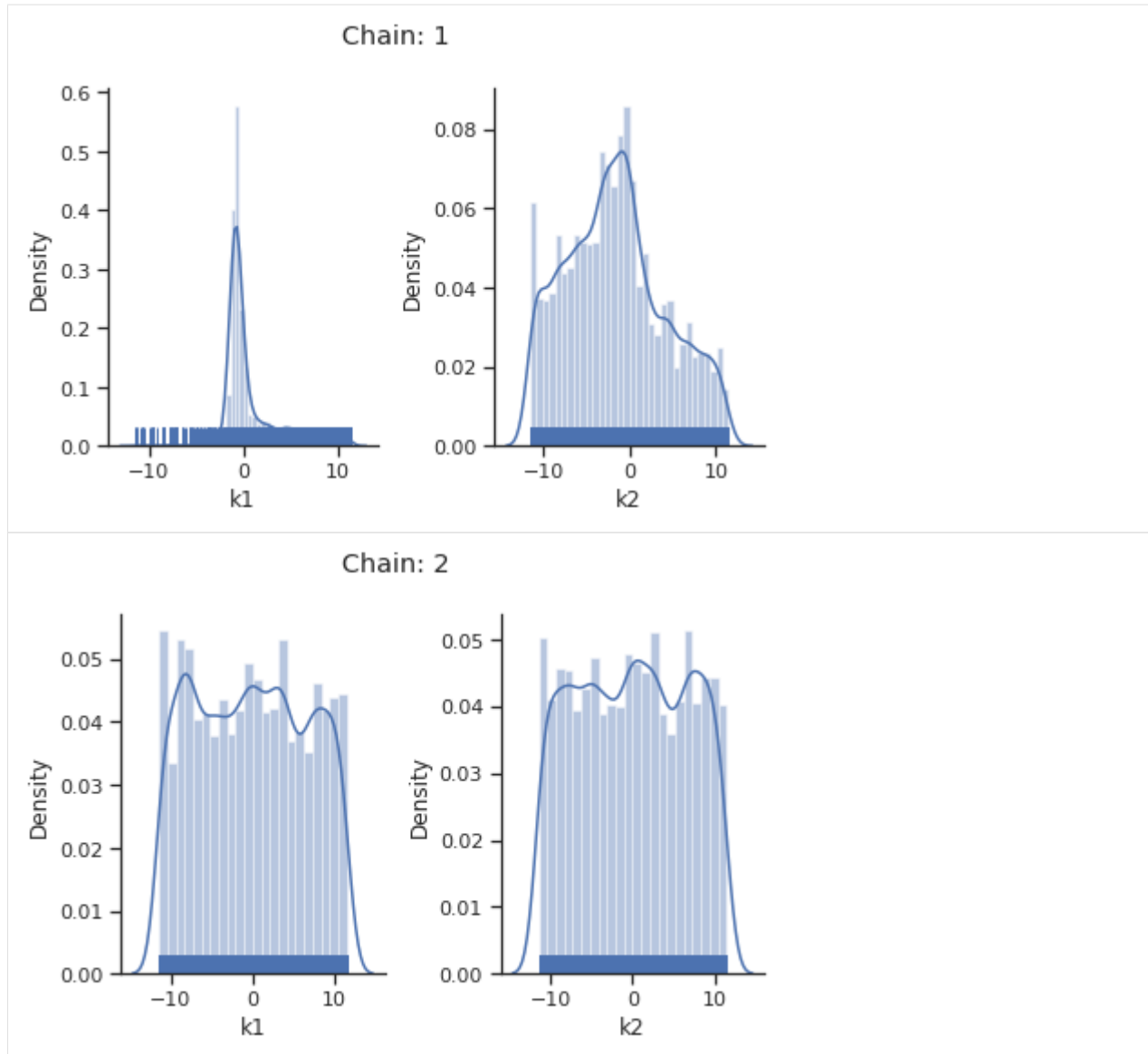
```
[9]: ax = visualize.sampling_scatter(result, size=[13, 6])
```

`sampling_1d_marginals` allows to plot e.g. kernel density estimates or histograms (internally using `seaborn`):

```
[10]: for i_chain in range(len(result.sample_result.betas)):
        visualize.sampling_1d_marginals(
            result, i_chain=i_chain, suptitle=f"Chain: {i_chain}")
```





That's it for the moment on using the sampling pipeline.

2.7.2 1-dim test problem

To compare and test the various implemented samplers, we first study a 1-dimensional test problem of a gaussian mixture density, together with a flat prior.

```
[1]: import numpy as np
from scipy.stats import multivariate_normal
import seaborn as sns
import pypesto
import pypesto.sample as sample
import pypesto.visualize as visualize

def density(x):
    return 0.3*multivariate_normal.pdf(x, mean=-1.5, cov=0.1) + \
```

(continues on next page)

(continued from previous page)

```

0.7*multivariate_normal.pdf(x, mean=2.5, cov=0.2)

def nllh(x):
    return - np.log(density(x))

objective = pypesto.Objective(fun=nllh)
problem = pypesto.Problem(
    objective=objective, lb=-4, ub=5, x_names=['x'])

```

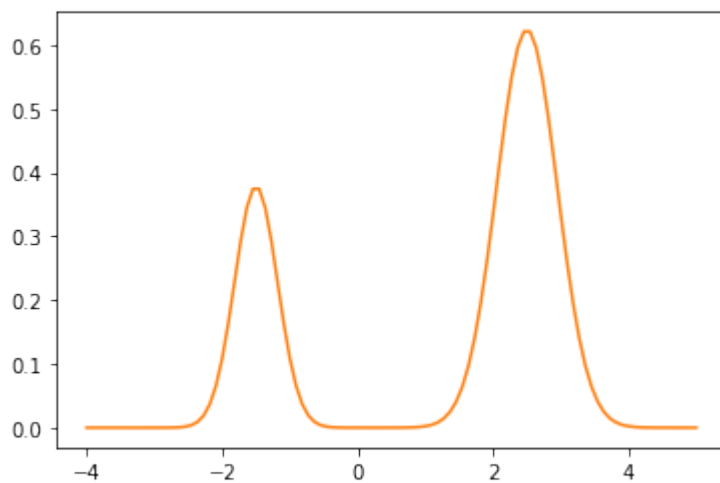
The likelihood has two separate modes:

```

[2]: xs = np.linspace(-4, 5, 100)
ys = [density(x) for x in xs]

ax = sns.lineplot(xs, ys, color='C1')

```



Metropolis sampler

For this problem, let us try out the simplest sampler, the `pypesto.sample.MetropolisSampler`.

```

[13]: %%time
sampler = sample.MetropolisSampler({'std': 0.5})
result = sample.sample(problem, 1e4, sampler, x0=np.array([0.5]))

100%|| 10000/10000 [00:03<00:00, 2774.43it/s]

CPU times: user 3.65 s, sys: 194 ms, total: 3.84 s
Wall time: 3.62 s

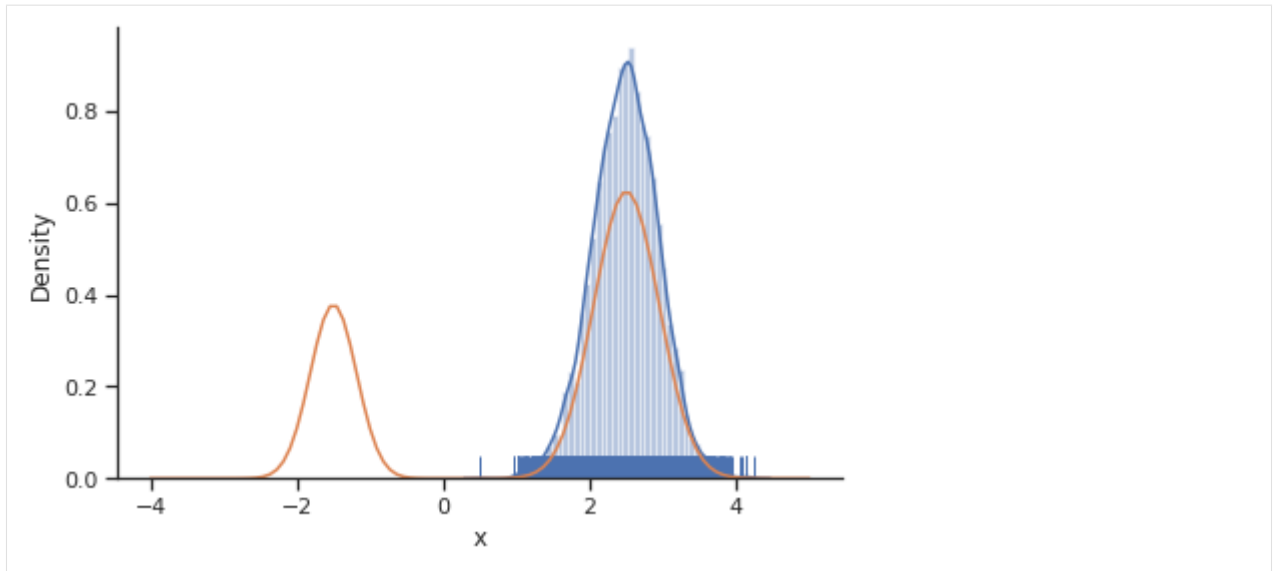
```

```

[14]: sample.geweke_test(result)
ax = visualize.sampling_1d_marginals(result)
ax[0][0].plot(xs, ys)

[14]: [<matplotlib.lines.Line2D at 0x7f8466613f40>]

```



The obtained posterior does not accurately represent the distribution, often only capturing one mode. This is because it is hard for the Markov chain to jump between the distribution's two modes. This can be fixed by choosing a higher proposal variation `std`:

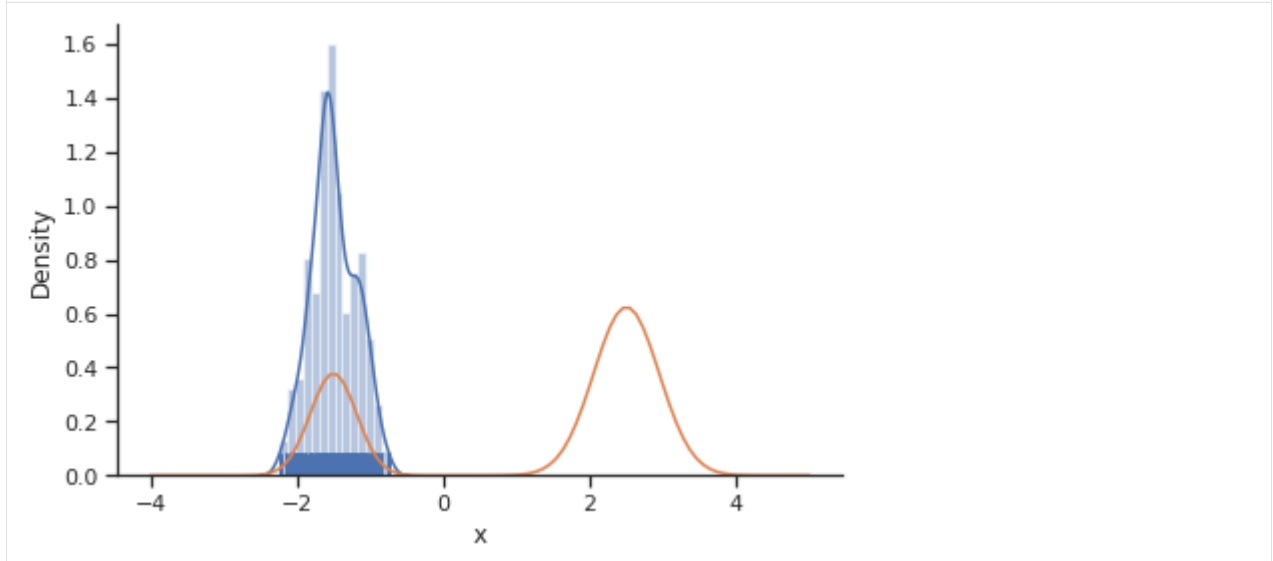
```
[15]: %%time
sampler = sample.MetropolisSampler({'std': 1})
result = sample.sample(problem, 1e4, sampler, x0=np.array([0.5]))

100%| 10000/10000 [00:03<00:00, 2849.08it/s]

CPU times: user 3.55 s, sys: 190 ms, total: 3.74 s
Wall time: 3.52 s
```

```
[16]: sample.geweke_test(result)
ax = visualize.sampling_1d_marginals(result)
ax[0][0].plot(xs, ys)
```

```
[16]: [<matplotlib.lines.Line2D at 0x7f844ffffcdf0>]
```



In general, MCMC have difficulties exploring multimodal landscapes. One way to overcome this is to use parallel tempering. There, various chains are run, lifting the densities to different temperatures. At high temperatures, proposed steps are more likely to get accepted and thus jumps between modes more likely.

Parallel tempering sampler

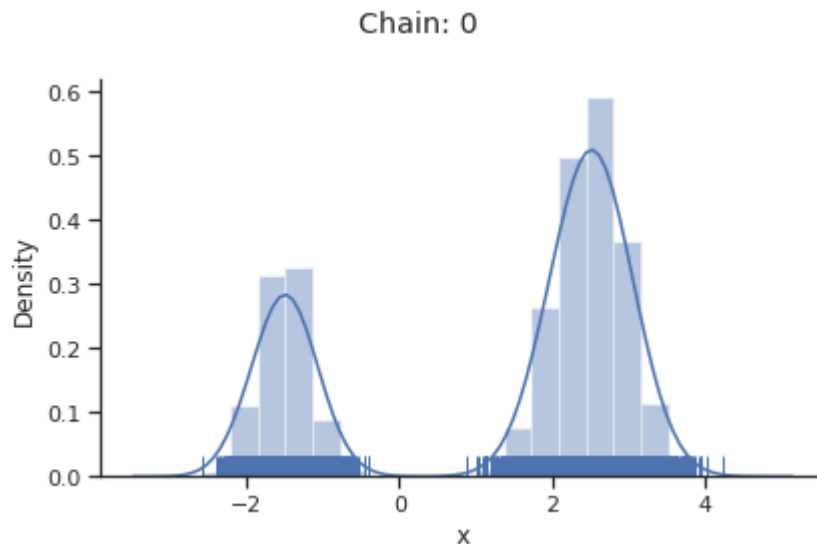
In pyPESTO, the most basic parallel tempering algorithm is the `pypesto.sample.ParallelTemperingSampler`. It takes an `internal_sampler` parameter, to specify what sampler to use for performing sampling the different chains. Further, we can directly specify what inverse temperatures `betas` to use. When not specifying the `betas` explicitly but just the number of chains `n_chains`, an established near-exponential decay scheme is used.

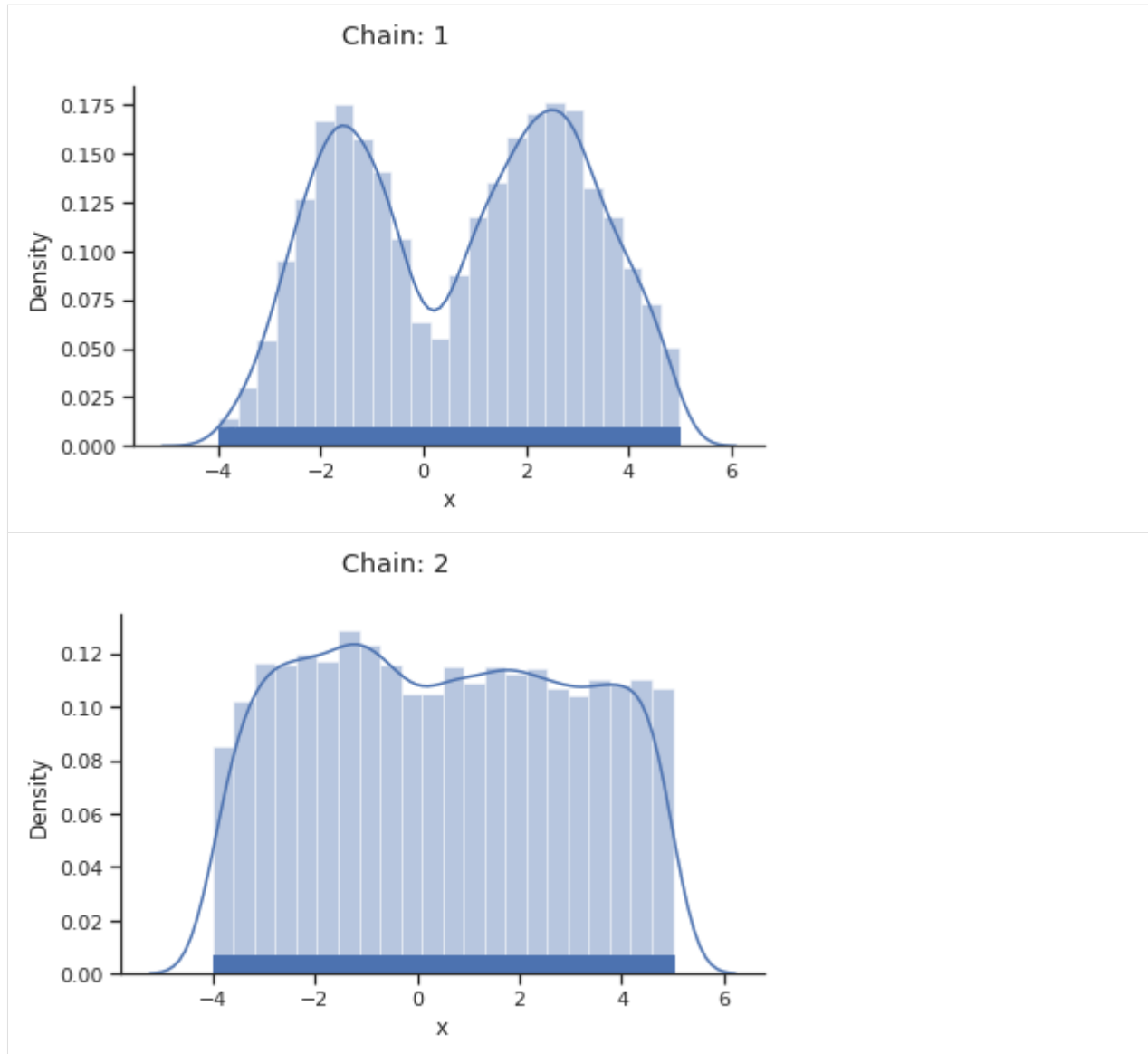
```
[17]: %%time
sampler = sample.ParallelTemperingSampler(
    internal_sampler=sample.MetropolisSampler(),
    betas=[1, 1e-1, 1e-2])
result = sample.sample(problem, 1e4, sampler, x0=np.array([0.5]))

100%|| 10000/10000 [00:11<00:00, 863.05it/s]

CPU times: user 11.8 s, sys: 621 ms, total: 12.4 s
Wall time: 11.6 s
```

```
[18]: sample.geweke_test(result)
for i_chain in range(len(result.sample_result.betas)):
    visualize.sampling_1d_marginals(
        result, i_chain=i_chain, suptitle=f"Chain: {i_chain}")
```





Of interest is here finally the first chain at index `i_chain=0`, which approximates the posterior well.

Adaptive Metropolis sampler

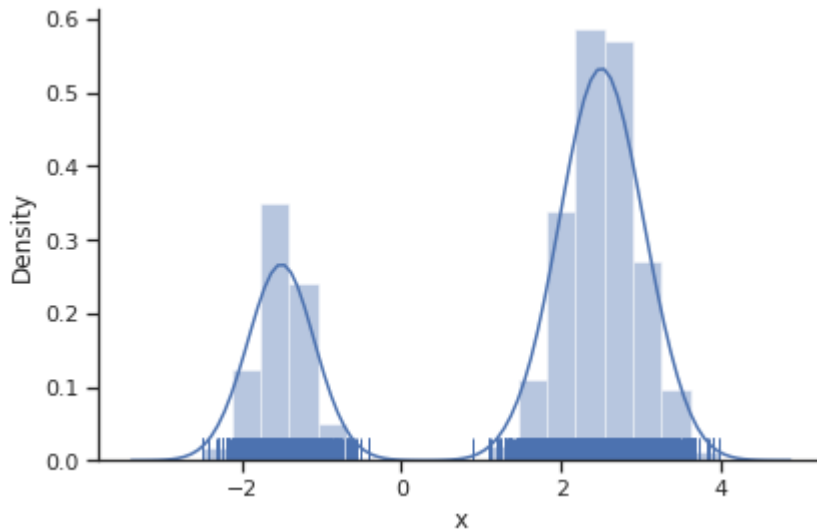
The problem of having to specify the proposal step variation manually can be overcome by using the `pypesto.sample.AdaptiveMetropolisSampler`, which iteratively adjusts the proposal steps to the function landscape.

```
[19]: %%time
sampler = sample.AdaptiveMetropolisSampler()
result = sample.sample(problem, 1e4, sampler, x0=np.array([0.5]))

100%| 10000/10000 [00:04<00:00, 2337.47it/s]

CPU times: user 4.35 s, sys: 55.4 ms, total: 4.41 s
Wall time: 4.3 s
```

```
[20]: sample.geweke_test(result)
ax = visualize.sampling_1d_marginals(result)
```



Adaptive parallel tempering sampler

The `pypesto.sample.AdaptiveParallelTemperingSampler` iteratively adjusts the temperatures to obtain good swapping rates between chains.

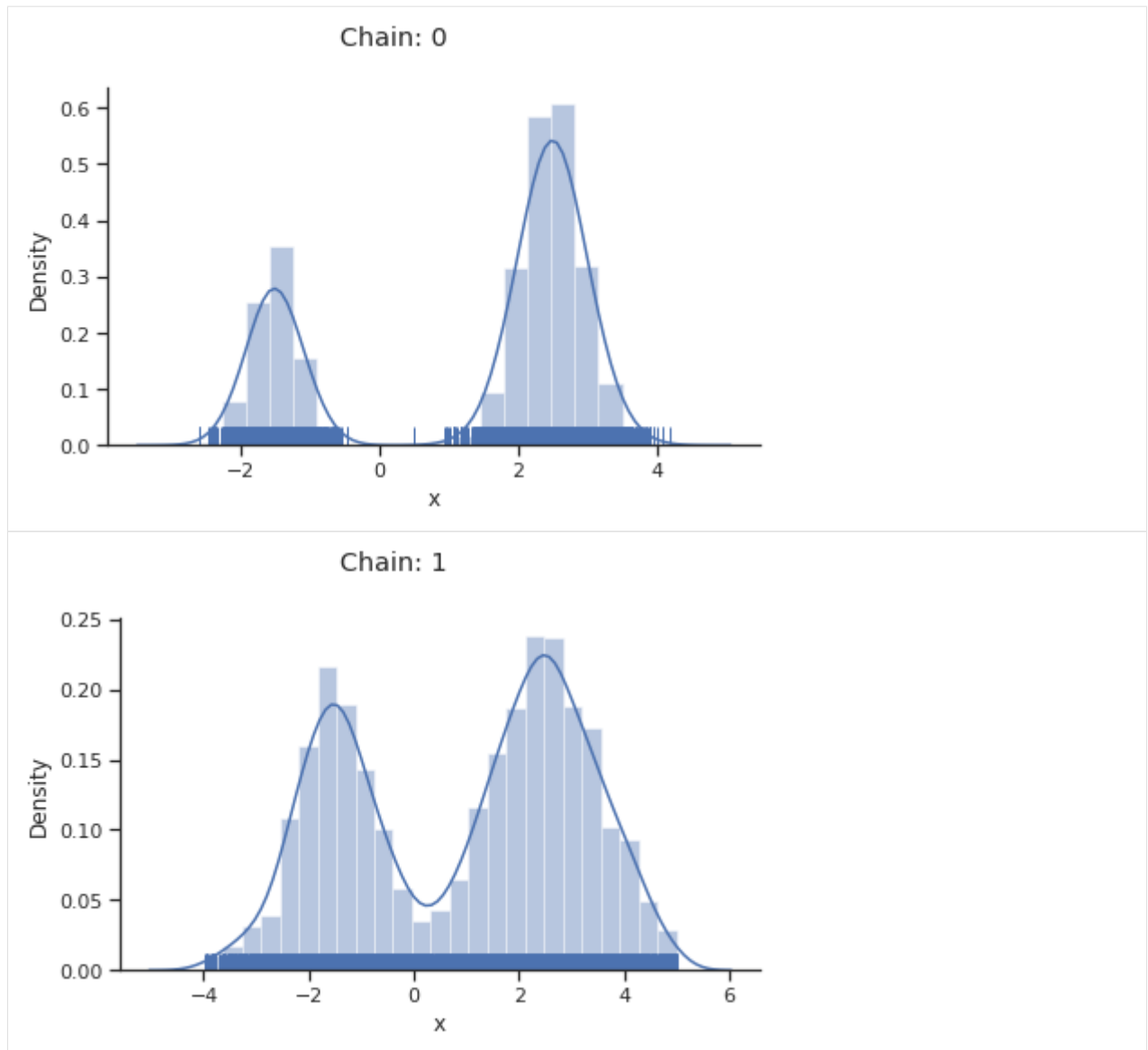
```
[21]: %%time
sampler = sample.AdaptiveParallelTemperingSampler(
    internal_sampler=sample.AdaptiveMetropolisSampler(), n_chains=3)
result = sample.sample(problem, 1e4, sampler, x0=np.array([0.5]))
```

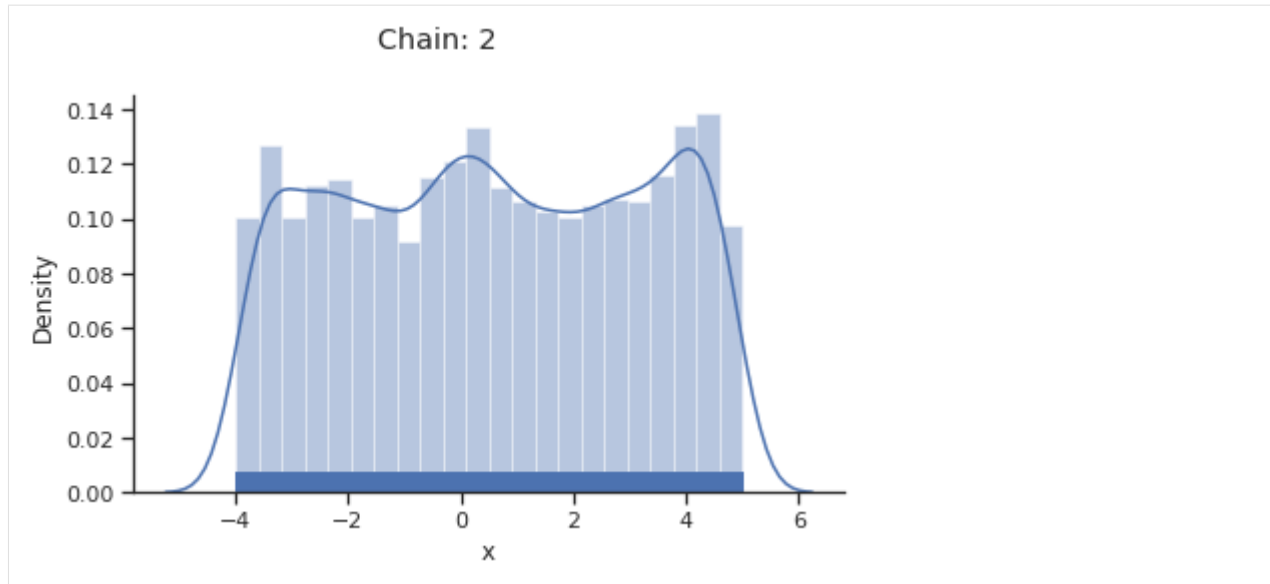
```
100%|| 10000/10000 [00:13<00:00, 752.49it/s]
```

```
CPU times: user 13.3 s, sys: 91 ms, total: 13.4 s
```

```
Wall time: 13.3 s
```

```
[22]: sample.geweke_test(result)
for i_chain in range(len(result.sample_result.betas)):
    visualize.sampling_1d_marginals(
        result, i_chain=i_chain, suptitle=f"Chain: {i_chain}")
```





```
[23]: result.sample_result.betas
```

```
[23]: array([1.0000000e+00, 2.1503801e-01, 2.0000000e-05])
```

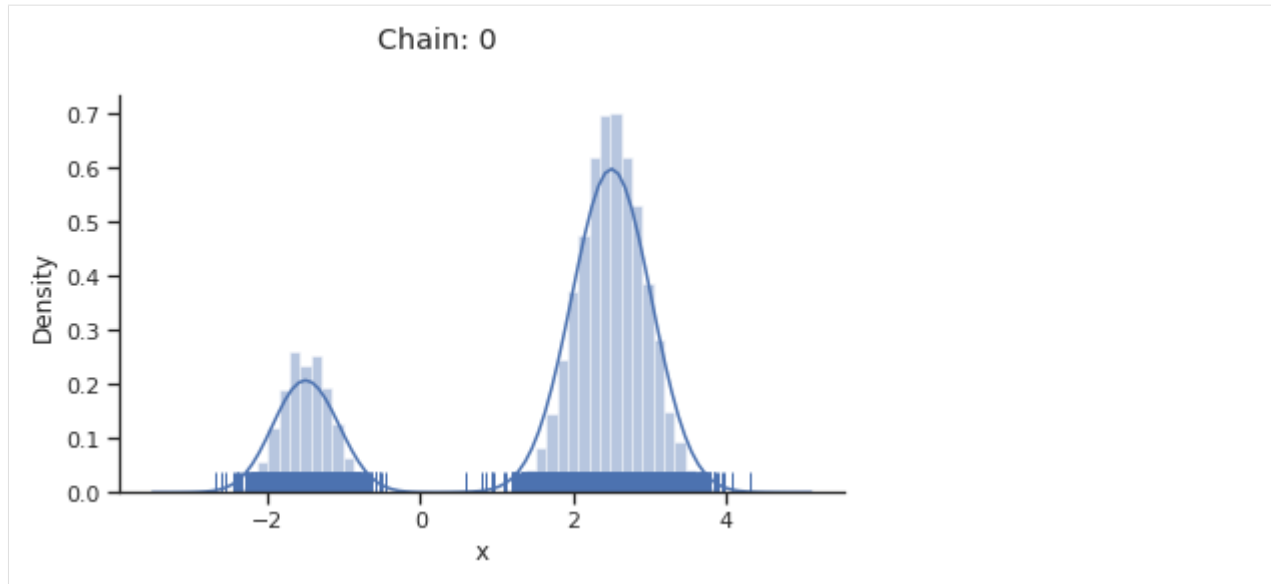
Pymc3 sampler

```
[24]: %%time
sampler = sample.Pymc3Sampler()
result = sample.sample(problem, 1e4, sampler, x0=np.array([0.5]))

Auto-assigning NUTS sampler...
Initializing NUTS using jitter+adapt_diag...
Initializing NUTS failed. Falling back to elementwise auto-assignment.
Sequential sampling (1 chains in 1 job)
Slice: [x]
Sampling chain 0, 0 divergences: 100%| 10500/10500 [00:25<00:00, 407.36it/s]
Only one chain was sampled, this makes it impossible to run some convergence checks

CPU times: user 29.2 s, sys: 860 ms, total: 30.1 s
Wall time: 30.8 s
```

```
[25]: sample.geweke_test(result)
for i_chain in range(len(result.sample_result.betas)):
    visualize.sampling_1d_marginals(
        result, i_chain=i_chain, suptitle=f"Chain: {i_chain}")
```



If not specified, pymc3 chooses an adequate sampler automatically.

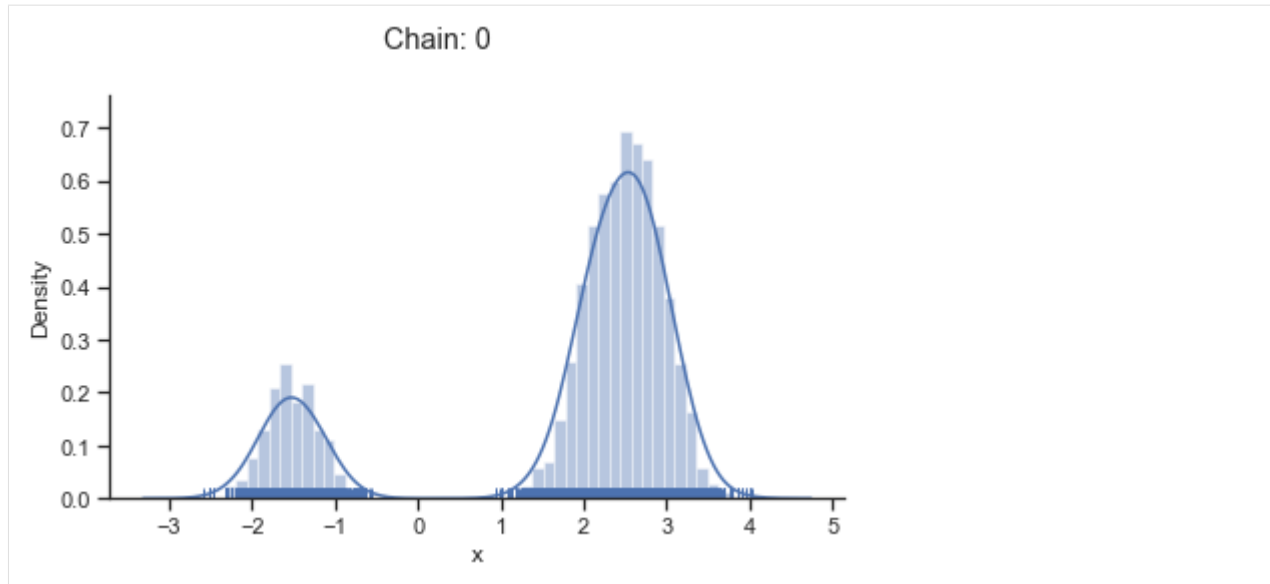
Emcee sampler

```
[4]: %%time
sampler = sample.EmceeSampler(nwalkers=10, run_args={'progress': True})
result = sample.sample(problem, 1e4, sampler, x0=np.array([0.5]))

100%|| 10000/10000 [00:35<00:00, 278.38it/s]

CPU times: user 35.8 s, sys: 344 ms, total: 36.2 s
Wall time: 35.9 s
```

```
[5]: sample.geweke_test(result)
for i_chain in range(len(result.sample_result.betas)):
    visualize.sampling_1d_marginals(
        result, i_chain=i_chain, suptitle=f"Chain: {i_chain}")
```



2.7.3 2-dim test problem: Rosenbrock banana

The adaptive parallel tempering sampler with chains running adaptive Metropolis samplers is also able to sample from more challenging posterior distributions. To illustrate this shortly, we use the Rosenbrock function.

```
[26]: import scipy.optimize as so
import pypesto

# first type of objective
objective = pypesto.Objective(fun=so.rosen)

dim_full = 4
lb = -5 * np.ones((dim_full, 1))
ub = 5 * np.ones((dim_full, 1))

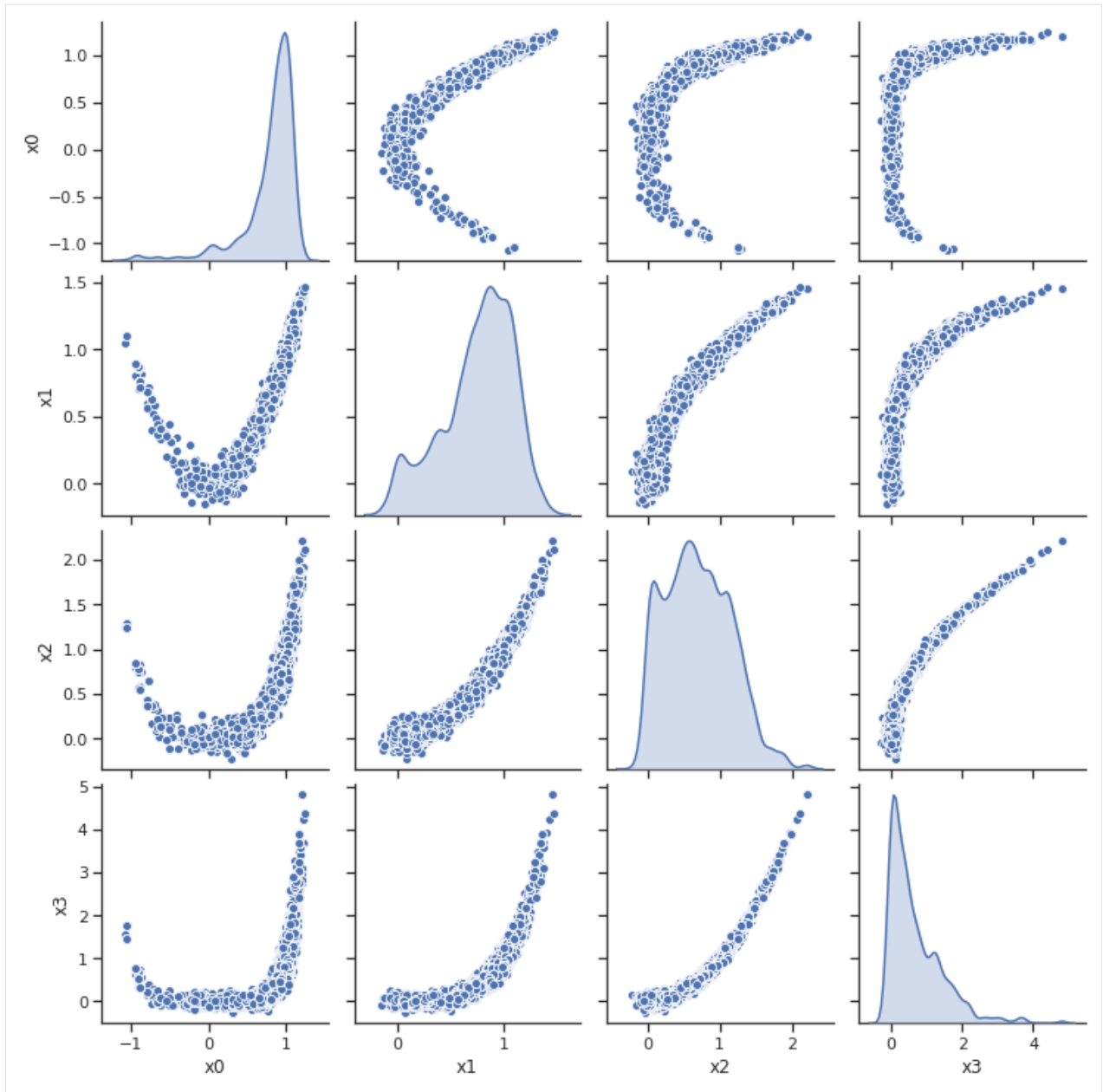
problem = pypesto.Problem(objective=objective, lb=lb, ub=ub)

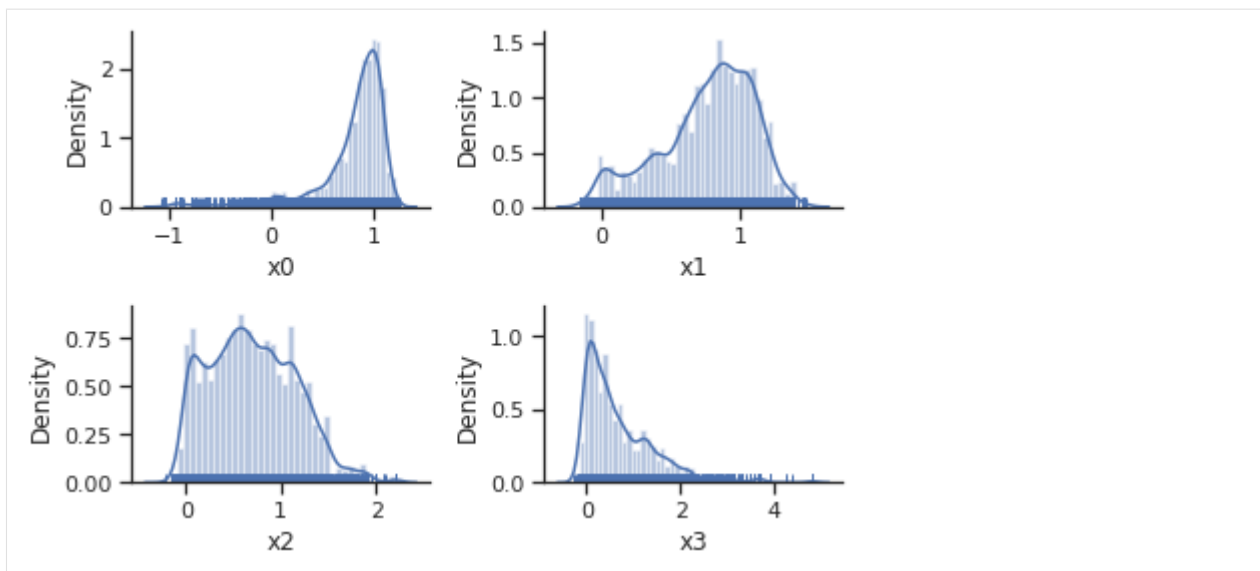
[27]: %%time
sampler = sample.AdaptiveParallelTemperingSampler(
    internal_sampler=sample.AdaptiveMetropolisSampler(), n_chains=10)
result = sample.sample(problem, 1e4, sampler, x0=np.zeros(dim_full))

100%| 10000/10000 [00:35<00:00, 279.44it/s]

CPU times: user 35.6 s, sys: 47.5 ms, total: 35.7 s
Wall time: 35.9 s

[28]: sample.geweke_test(result)
ax = visualize.sampling_scatter(result)
ax = visualize.sampling_1d_marginals(result)
```





2.8 MCMC sampling diagnostics

In this notebook, we illustrate how to assess the quality of your MCMC samples, e.g. convergence and auto-correlation, in pyPESTO.

```
[ ]: # install if not done yet
# !apt install libatlas-base-dev swig
# %pip install pypesto[amici,petab] --quiet
```

2.8.1 The pipeline

First, we load the model and data to generate the MCMC samples from. In this example we show a toy example of a conversion reaction, loaded as a `PETab` problem.

```
[1]: import pypesto
import pypesto.petab
import pypesto.optimize as optimize
import pypesto.sample as sample
import pypesto.visualize as visualize

import petab
import numpy as np
import logging
import matplotlib.pyplot as plt

# log diagnostics
logger = logging.getLogger("pypesto.sample.diagnostics")
logger.setLevel(logging.INFO)
logger.addHandler(logging.StreamHandler())

# import to petab
petab_problem = petab.Problem.from_yaml(
    "conversion_reaction/multiple_conditions/conversion_reaction.yaml")
```

(continues on next page)

(continued from previous page)

```
# import to pypesto
importer = pypesto.petab.PetabImporter(petab_problem)
# create problem
problem = importer.create_problem()
```

Create the sampler object, in this case we will use adaptive parallel tempering with 3 temperatures.

```
[2]: sampler = sample.AdaptiveParallelTemperingSampler(
    internal_sampler=sample.AdaptiveMetropolisSampler(),
    n_chains=3)
```

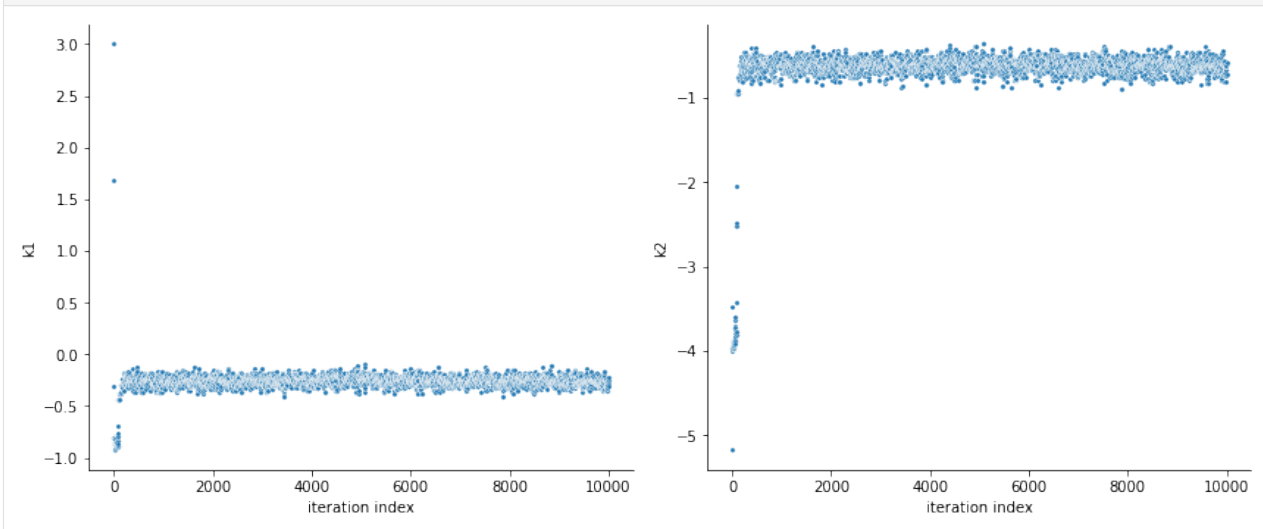
First, we will initiate the MCMC chain at a “random” point in parameter space, e.g. $\theta_{start} = [3, -4]$

```
[3]: result = sample.sample(problem, n_samples=10000, sampler=sampler, x0=np.array([3, -4]))
elapsed_time = result.sample_result.time
print(f'Elapsed time: {round(elapsed_time, 2)}')
```

```
100%|| 10000/10000 [00:44<00:00, 225.23it/s]
```

```
Elapsed time: 54.85
```

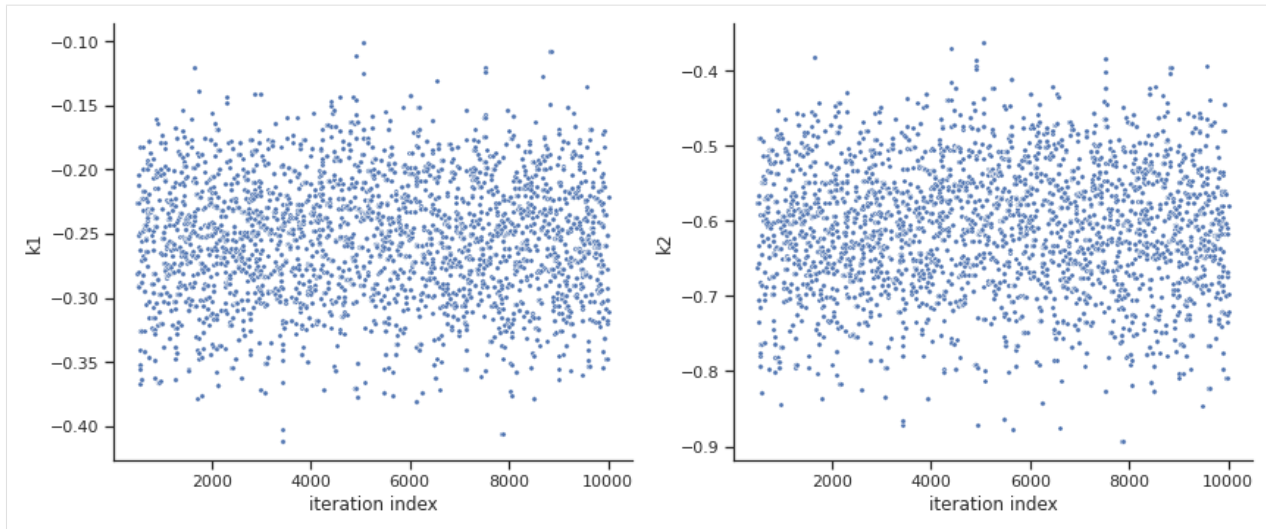
```
[4]: ax = visualize.sampling_parameter_traces(result, use_problem_bounds=False, size=(12,
    ↪ 5))
```



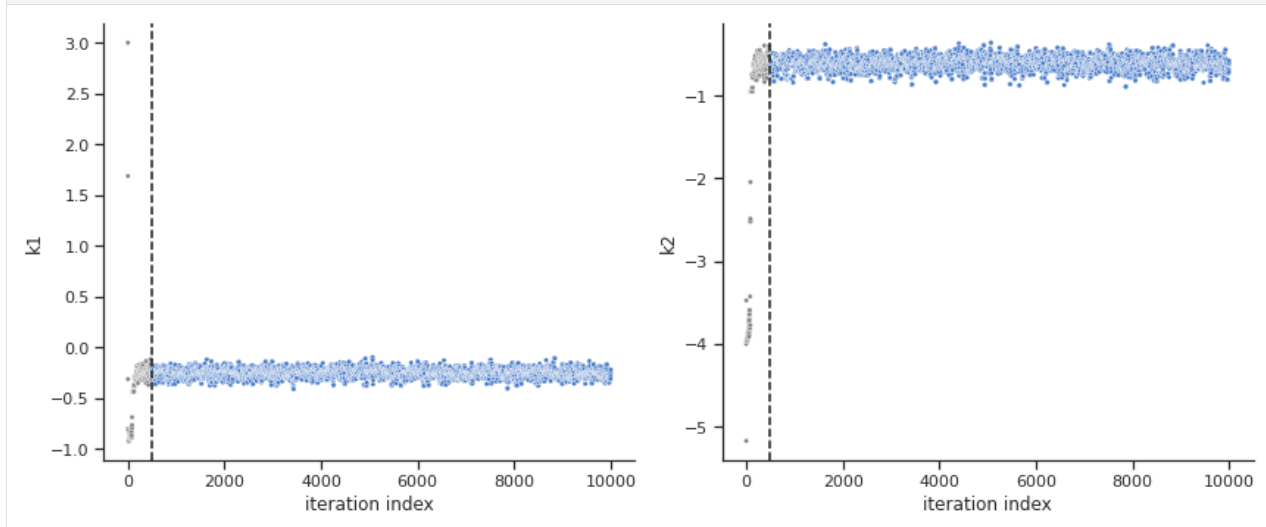
By visualizing the chains, we can see a warm up phase occurring until convergence of the chain is reached. This is commonly known as “burn in” phase and should be discarded. An automatic way to evaluate and find the index of the chain in which the warm up is finished can be done by using the Geweke test.

```
[5]: sample.geweke_test(result=result)
ax = visualize.sampling_parameter_traces(result, use_problem_bounds=False, size=(12,
    ↪ 5))
```

```
Geweke burn-in index: 500
```



```
[6]: ax = visualize.sampling_parameter_traces(result, use_problem_bounds=False, full_
      ↪ trace=True, size=(12,5))
```



Calculate the effective sample size per computation time. We save the results in a variable as we will compare them later.

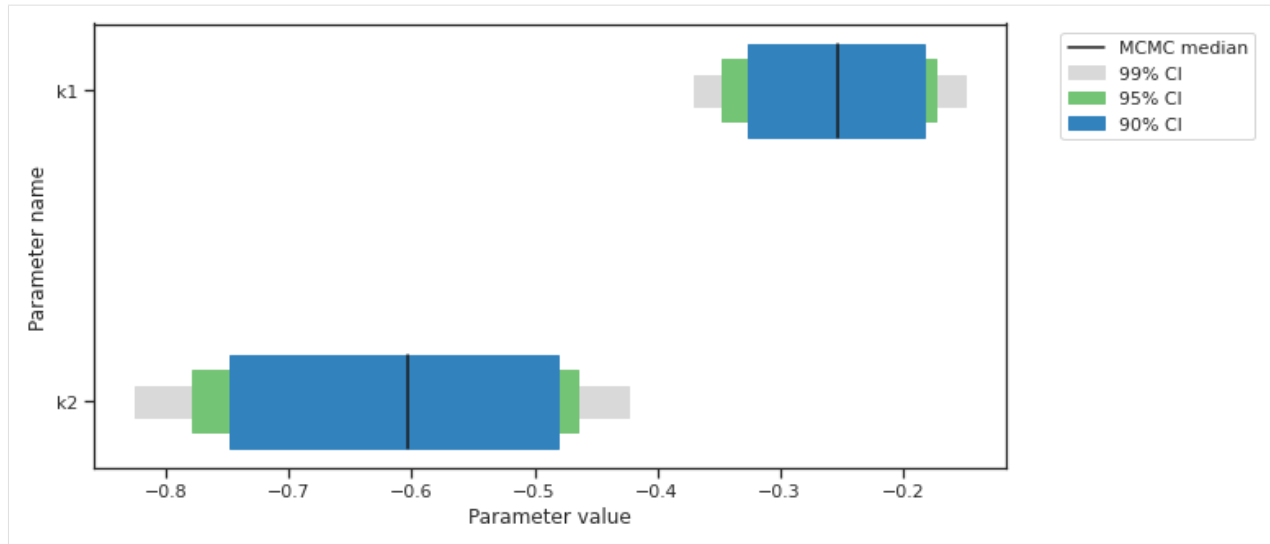
```
[7]: sample.effective_sample_size(result=result)
     ess = result.sample_result.effective_sample_size
     print(f'Effective sample size per computation time: {round(ess/elapsed_time,2)}')
```

```
Estimated chain autocorrelation: 8.482536903793251
```

```
Estimated effective sample size: 1001.947062942551
```

```
Effective sample size per computation time: 18.27
```

```
[8]: alpha = [99, 95, 90]
     ax = visualize.sampling_parameter_cis(result, alpha=alpha, size=(10,5))
```



Predictions can be performed by creating a parameter ensemble from the sample, then applying a predictor to the ensemble. The predictor requires a simulation tool. Here, [AMICI](#) is used. First, the predictor is setup.

```
[9]: from pypesto.predict.constants import AMICI_STATUS, AMICI_T, AMICI_X, AMICI_Y
from pypesto.predict import AmiciPredictor

# This post_processor will transform the output of the simulation tool
# such that the output is compatible with the next steps.
def post_processor(amici_outputs, output_type, output_ids):
    outputs = [
        amici_output[output_type] if amici_output[AMICI_STATUS] == 0
        else np.full((len(amici_output[AMICI_T]), len(output_ids)), np.nan)
        for amici_output in amici_outputs
    ]
    return outputs

# Setup post-processors for both states and observables.
from functools import partial
amici_objective = result.problem.objective
state_ids = amici_objective.amici_model.getStateIds()
observable_ids = amici_objective.amici_model.getObservableIds()
post_processor_x = partial(
    post_processor,
    output_type=AMICI_X,
    output_ids=state_ids,
)
post_processor_y = partial(
    post_processor,
    output_type=AMICI_Y,
    output_ids=observable_ids,
)

# Create pyPESTO predictors for states and observables
predictor_x = AmiciPredictor(
    amici_objective,
    post_processor=post_processor_x,
```

(continues on next page)

(continued from previous page)

```

        output_ids=state_ids,
    )
    predictor_y = AmiciPredictor(
        amici_objective,
        post_processor=post_processor_y,
        output_ids=observable_ids,
    )

```

Next, the ensemble is created.

```

[10]: from pypesto.ensemble import Ensemble, EnsembleType

# corresponds to only the estimated parameters
x_names = result.problem.get_reduced_vector(result.problem.x_names)

# Create the ensemble with the MCMC chain from parallel tempering with the real_
↳ temperature.
ensemble = Ensemble.from_sample(
    result,
    chain_slice=slice(None, None, 2), # Optional argument: only use every second_
↳ vector in the chain.
    x_names=x_names,
    ensemble_type=EnsembleType.sample,
    lower_bound=result.problem.lb,
    upper_bound=result.problem.ub
)

```

The predictor is then applied to the ensemble to generate predictions.

```

[11]: from pypesto.engine import MultiProcessEngine

# Currently, parallelization of predictions is supported with the
# `pypesto.engine.MultiProcessEngine` and `pypesto.engine.MultiThreadEngine`
# engines. If no engine is specified, the `pypesto.engine.SingleCoreEngine`
# engine is used.
engine = MultiProcessEngine()

ensemble_prediction = ensemble.predict(predictor_x, prediction_id=AMICI_X,
↳ engine=engine)

Engine set up to use up to 8 processes in total. The number was automatically_
↳ determined and might not be appropriate on some systems.
100%|| 8/8 [00:00<00:00, 641.55it/s]

```

```

[12]: from pypesto.predict.constants import CONDITION, OUTPUT

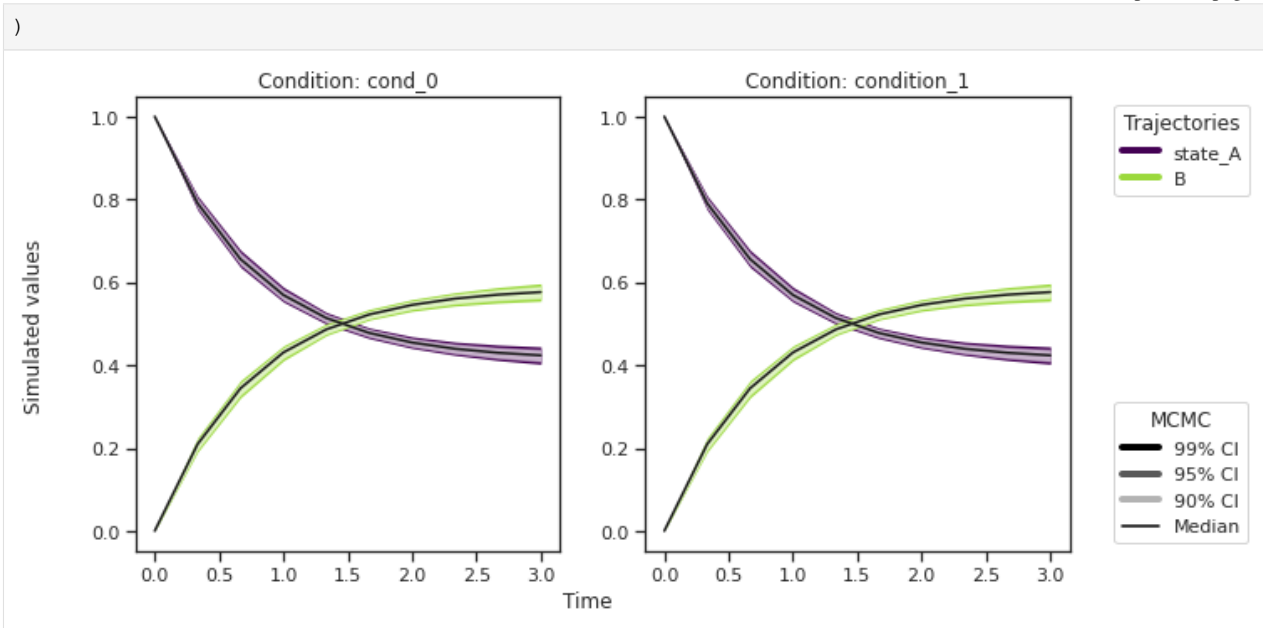
credibility_interval_levels = [90, 95, 99]

ax = visualize.sampling_prediction_trajectories(
    ensemble_prediction,
    levels=credibility_interval_levels,
    size=(10, 5),
    labels={'A': 'state_A', 'condition_0': 'cond_0'},
    axis_label_padding=60,
    groupby=CONDITION,
    condition_ids=['condition_0', 'condition_1'], # `None` for all conditions
    output_ids=['A', 'B'], # `None` for all outputs
)

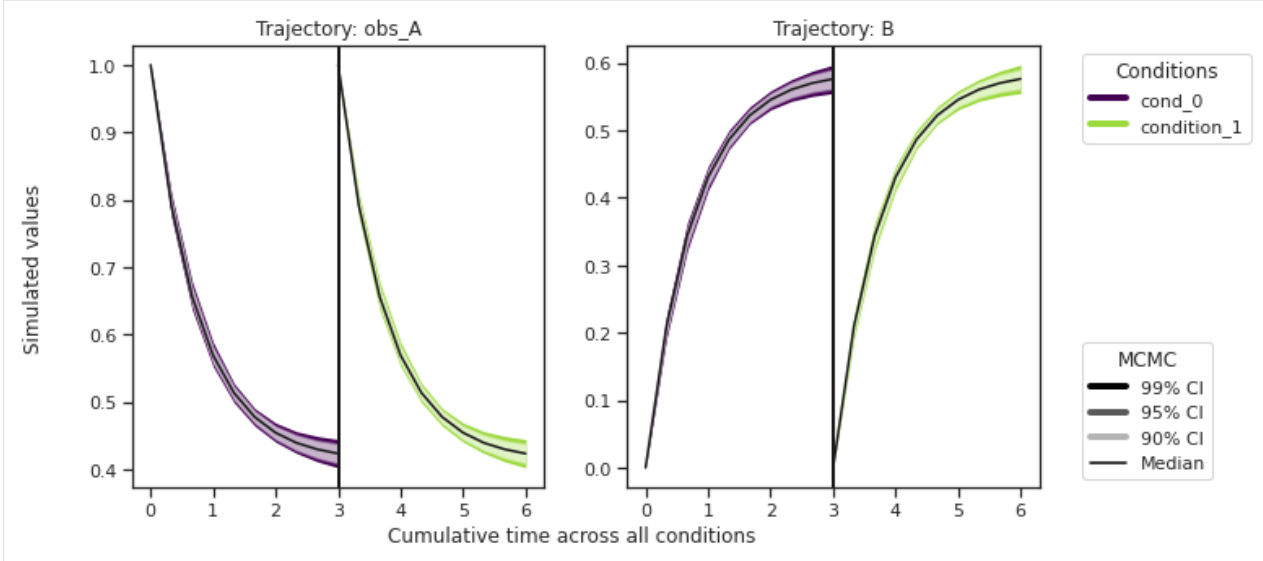
```

(continues on next page)

(continued from previous page)



```
[13]: ax = visualize.sampling_prediction_trajectories(
    ensemble_prediction,
    levels=credibility_interval_levels,
    size=(10,5),
    labels={'A': 'obs_A', 'condition_0': 'cond_0'},
    axis_label_padding=60,
    groupby=OUTPUT,
)
```



Predictions are stored in `ensemble_prediction.prediction_summary`.

Commonly, as a first step, optimization is performed, in order to find good parameter point estimates.

```
[14]: res = optimize.minimize(problem, n_starts=10)
```

```
100%|| 10/10 [00:02<00:00, 4.72it/s]
```

By passing the result object to the function, the previously found global optimum is used as starting point for the MCMC sampling.

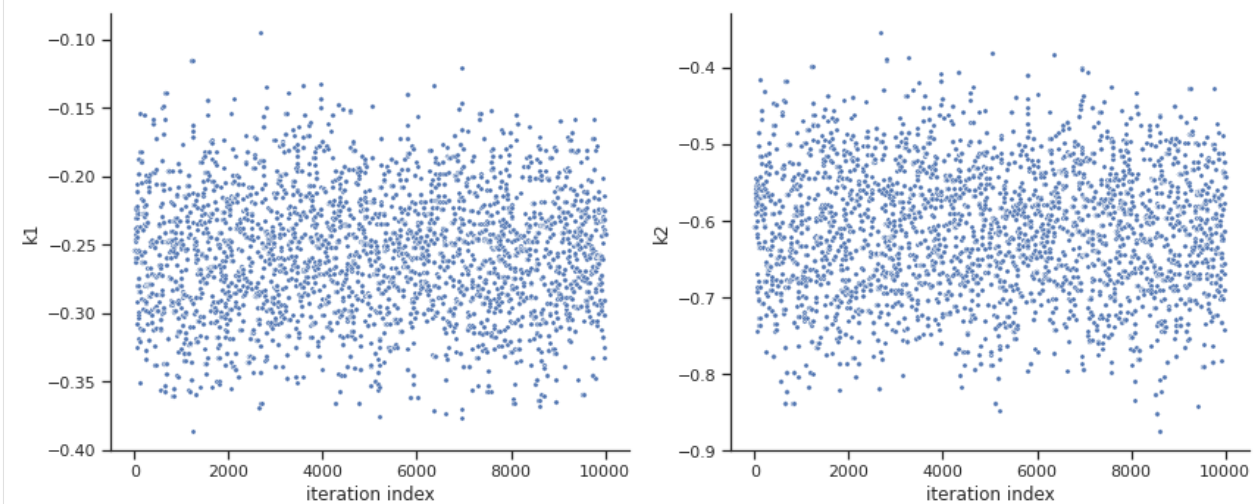
```
[15]: res = sample.sample(problem, n_samples=10000, sampler=sampler, result=res)
elapsed_time = res.sample_result.time
print('Elapsed time: '+str(round(elapsed_time,2)))
```

```
100%|| 10000/10000 [00:42<00:00, 237.21it/s]
```

```
Elapsed time: 52.21
```

When the sampling is finished, we can analyse our results. pyPESTO provides functions to analyse both the sampling process as well as the obtained sampling result. Visualizing the traces e.g. allows to detect burn-in phases, or fine-tune hyperparameters. First, the parameter trajectories can be visualized:

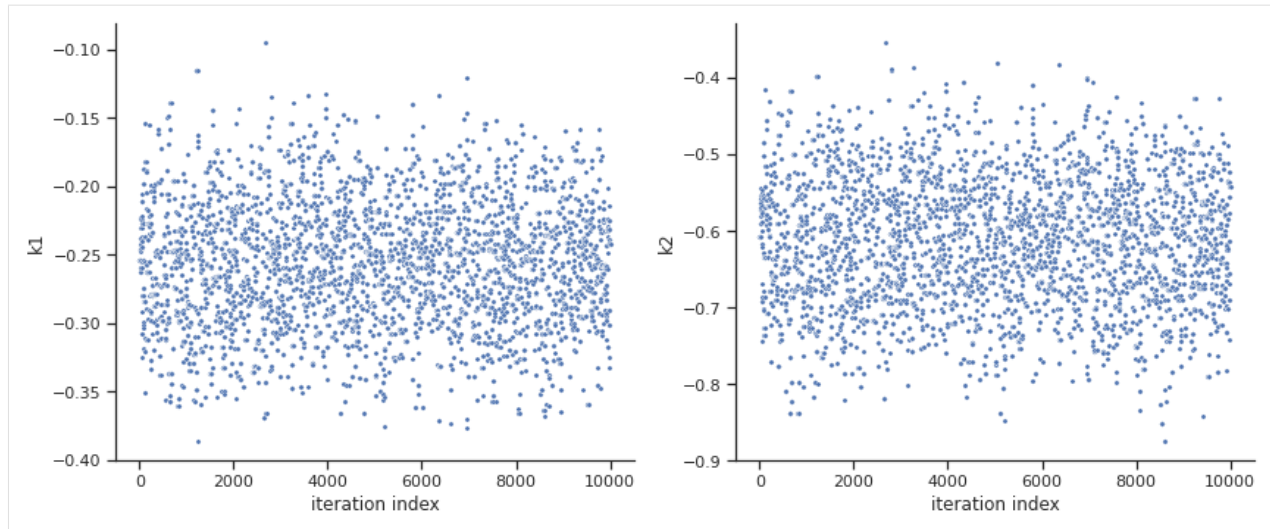
```
[16]: ax = visualize.sampling_parameter_traces(res, use_problem_bounds=False, size=(12,5))
```



By visual inspection one can see that the chain is already converged from the start. This is already showing the benefit of initiating the chain at the optimal parameter vector. However, this may not be always the case.

```
[17]: sample.geweke_test(result=res)
ax = visualize.sampling_parameter_traces(res, use_problem_bounds=False, size=(12,5))
```

```
Geweke burn-in index: 0
```

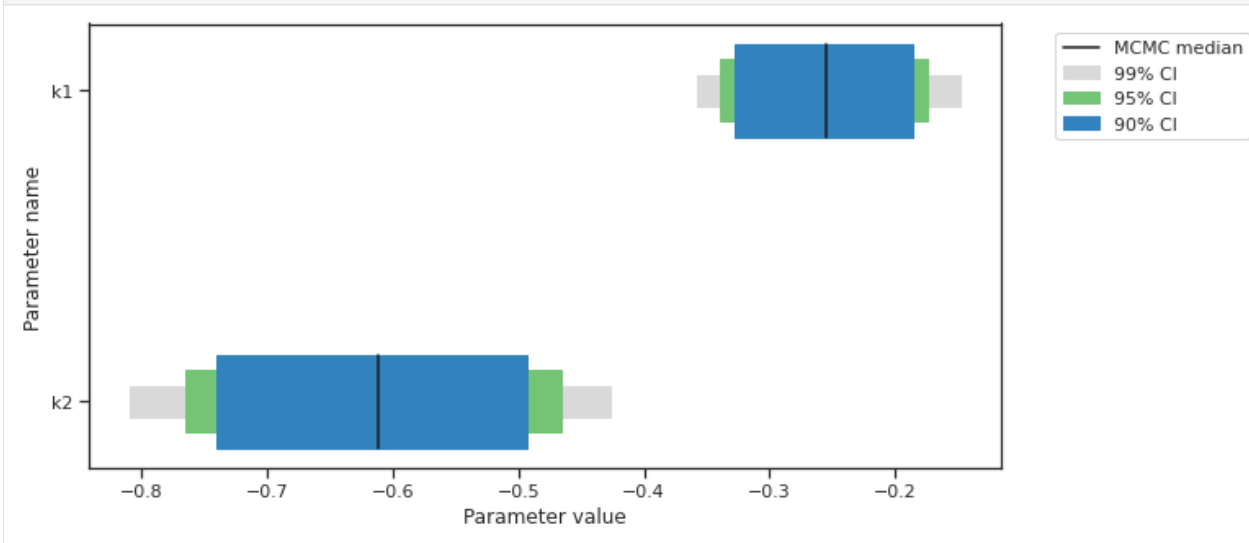


```
[18]: sample.effective_sample_size(result=res)
      ess = res.sample_result.effective_sample_size
      print(f'Effective sample size per computation time: {round(ess/elapsed_time,2)}')
```

```
Estimated chain autocorrelation: 7.213987603646274
Estimated effective sample size: 1217.5572307365612
```

```
Effective sample size per computation time: 23.32
```

```
[19]: percentiles = [99, 95, 90]
      ax = visualize.sampling_parameter_cis(res, alpha=percentiles, size=(10,5))
```



```
[20]: # Create the ensemble with the MCMC chain from parallel tempering with the real_
      ↪ temperature.
      ensemble = Ensemble.from_sample(
          res,
          x_names=x_names,
          ensemble_type=EnsembleType.sample,
          lower_bound=res.problem.lb,
          upper_bound=res.problem.ub
```

(continues on next page)

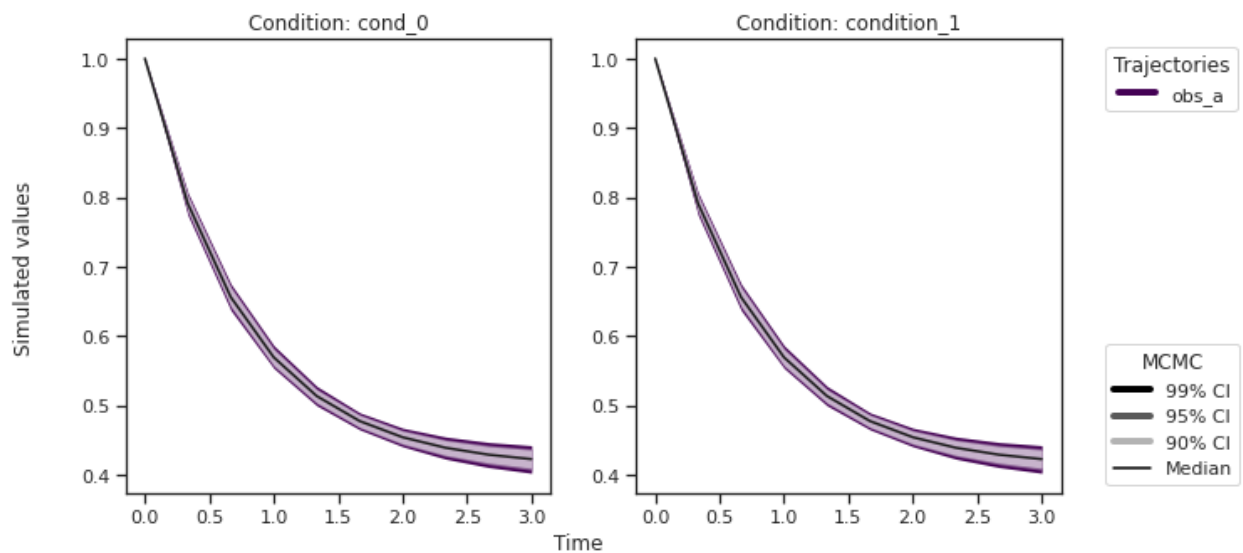
(continued from previous page)

```
)

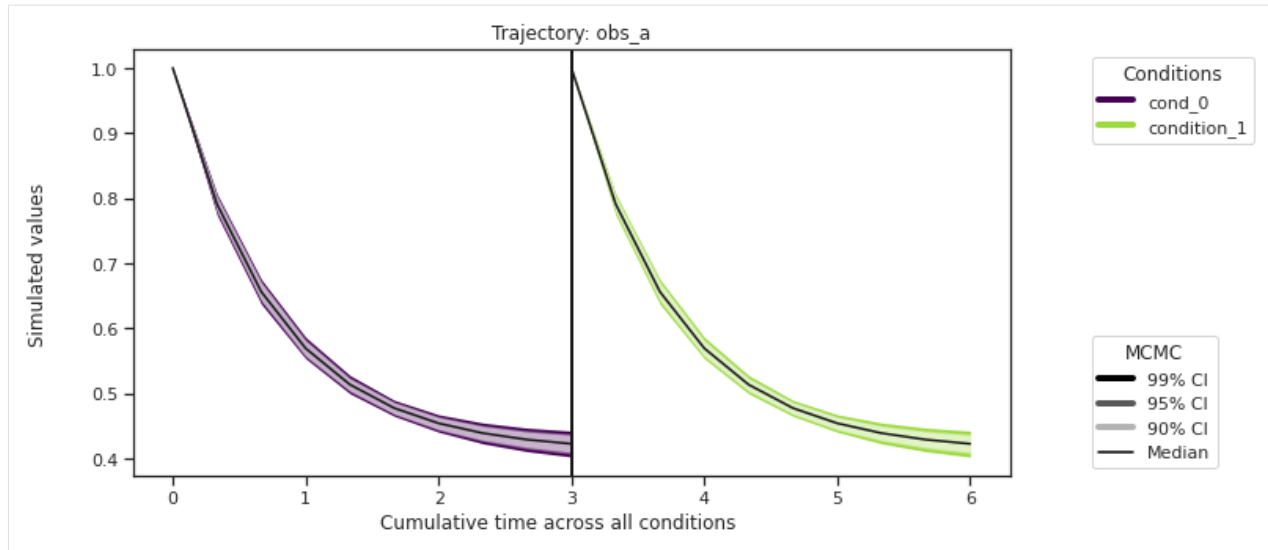
ensemble_prediction = ensemble.predict(predictor_y, prediction_id=AMICI_Y,
↪engine=engine)
```

```
100%|| 8/8 [00:00<00:00, 2219.21it/s]
```

```
[21]: ax = visualize.sampling_prediction_trajectories(
    ensemble_prediction,
    levels=credibility_interval_levels,
    size=(10,5),
    labels={'A': 'obs_A', 'condition_0': 'cond_0'},
    axis_label_padding=60,
    groupby=CONDITION,
)
```



```
[22]: ax = visualize.sampling_prediction_trajectories(
    ensemble_prediction,
    levels=credibility_interval_levels,
    size=(10,5),
    labels={'A': 'obs_A', 'condition_0': 'cond_0'},
    axis_label_padding=60,
    groupby=OUTPUT,
)
```



Custom timepoints can also be specified, either for each condition - `amici_objective.set_custom_timepoints(..., timepoints=...)`

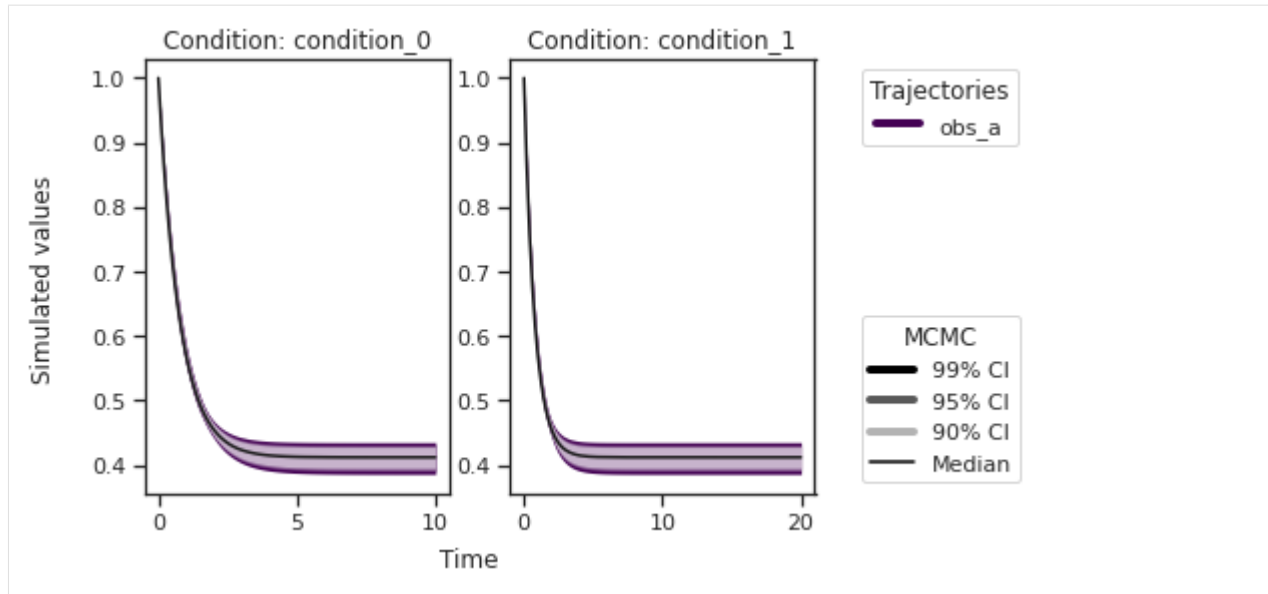
or for all conditions - `amici_objective.set_custom_timepoints(..., timepoints_global=...)`.

```
[23]: # Create a custom objective with new output timepoints.
timepoints = [np.linspace(0, 10, 100), np.linspace(0, 20, 200)]
amici_objective_custom = amici_objective.set_custom_timepoints(timepoints=timepoints)

# Create an observable predictor with the custom objective.
predictor_y_custom = AmiciPredictor(
    amici_objective_custom,
    post_processor=post_processor_y,
    output_ids=observable_ids,
)

# Predict then plot.
ensemble_prediction = ensemble.predict(predictor_y_custom, prediction_id=AMICI_Y,
    ↪engine=engine)
ax = visualize.sampling_prediction_trajectories(
    ensemble_prediction,
    levels=credibility_interval_levels,
    groupby=CONDITION,
)
```

```
100%|| 8/8 [00:00<00:00, 1193.09it/s]
```



2.9 Optimization with Synthetic Data

In this notebook, optimization is performed with an SBML model and [PEtab](#) parameter estimation problem, which includes some measurements.

Next, optimization is performed with synthetic data as measurements, which is generated using [PEtab](#) and [AMICI](#). The ability to recover the parameter vector that was used to generate the synthetic data is demonstrated.

2.9.1 Requirements

Additional requirements for this notebook can be installed with `pip install amici petab`.

```
[ ]: # install if not done yet
# !apt install libatlas-base-dev swig
# %pip install pypesto[amici,petab] --quiet
```

1. Load required packages. [PEtab](#) provides a base class that is designed to be easily extended to support simulation with different tools. Here, the [AMICI](#) implementation of this base class is used.

```
[1]: import amici.petab_simulate
import matplotlib.pyplot as plt
import petab
import pypesto.optimize
import pypesto.petab
import pypesto.visualize

# Helper function to get the maximum likelihood estimate as a dictionary from a
↳ pypesto optimization result.
def get_x_mle(optimize_result, pypesto_problem, petab_problem, scaled=True):
    if not scaled:
        scaling = petab.parameters.get_optimization_parameter_scaling(petab_problem.
↳ parameter_df)
    return {
```

(continues on next page)

(continued from previous page)

```

        x_id: (petab.parameters.unscale(x_value, scaling[x_id]) if not scaled else x_
↪value)
        for x_id, x_value in zip(pypesto_problem.x_names, optimize_result.list[0]['x
↪'])
            #if x_id in scaling
    }

```

2.10 Standard Optimization

The PETab problem is used to generate a pyPESTO problem, which is used to estimate model parameters.

2. Load a PETab problem. The synthetic data returned by the PETab-derived synthetic data generator (later, an instance of `amici.petab_simulate.PetabSimulator`) will be equivalent to switching the measurements in the PETab problem's measurements table with simulated values.

```

[2]: petab_yaml_filename = 'conversion_reaction/conversion_reaction.yaml'
    petab_problem_original = petab.Problem.from_yaml(petab_yaml_filename)

```

3. Create a pyPESTO problem from the PETab problem. Here, the original PETab problem is used for parameter estimation (no synthetic data is generated).

```

[3]: pypesto_importer_original = pypesto.petab.PetabImporter(petab_problem_original)
    pypesto_problem_original = pypesto_importer_original.create_problem()

```

4. Estimate parameters. Multi-start local optimization with 100 starts is used, with the default pyPESTO optimizer.

```

[4]: pypesto_result_original = pypesto.optimize.minimize(pypesto_problem_original, n_
↪starts=100)

```

```

Parameters obtained from history and optimizer do not match: [-0.25418068 -0.
↪60837086], [-0.25416788 -0.60834112]

```

5. Visualize parameter estimation. Here, estimated values for `k1` and `k2` are shown, then a waterfall plot to indicate optimization quality, then a plot of the estimated parameters from the different starts to indicate identifiability.

Here, parameter estimation appears to have been successful. In the case of problematic parameter estimation, synthetic data can be used to determine whether parameter estimation can be used to identify known parameter values.

```

[5]: x_mle_unscaled_original = get_x_mle(pypesto_result_original.optimize_result,
    pypesto_problem_original,
    petab_problem_original,
    scaled=False)

print('Parameters are estimated to be (linear scale):')
print('\n'.join([f'{x_id}: {x_value}' for x_id, x_value in x_mle_unscaled_original.
↪items()]])

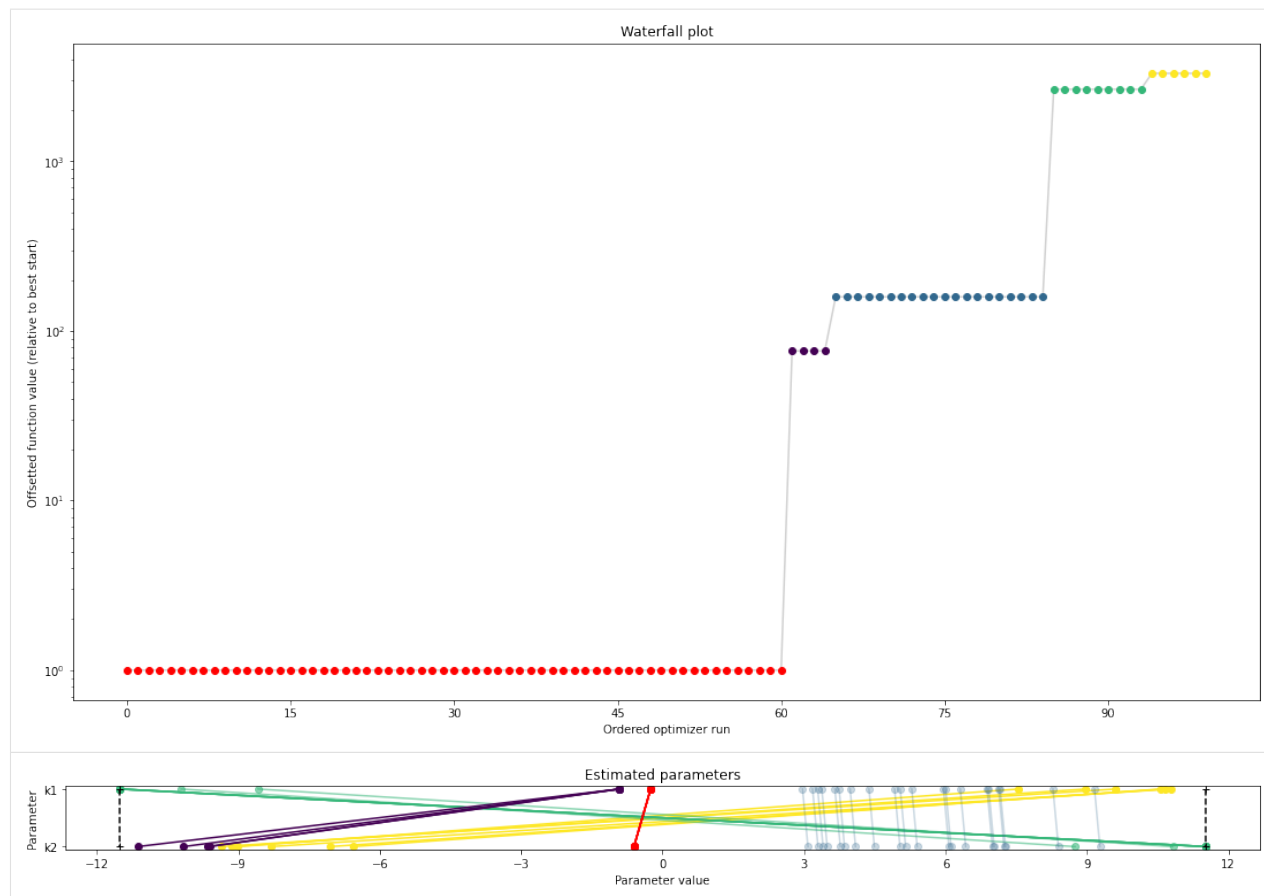
pypesto.visualize.waterfall(pypesto_result_original);
pypesto.visualize.parameters(pypesto_result_original);

```

```

Parameters are estimated to be (linear scale):
k1: 0.7755615818811391
k2: 0.5442529577589637

```

2.11 Synthetic Optimization

Similar to the standard optimization, except the PESTab measurements table is replaced with synthetic data that is generated from specified parameters, with noise, and then used for optimization.

Here, parameters are specified with a dictionary that is used to update the original PESTab parameters table. An alternative is use a second PESTab YAML file that is identical to the original, except for the parameters table, which would now contain the parameter values to be used for synthetic data generation.

2.11.1 Noise

Noise is added to the simulated data according to the: - noise distribution in the PESTab observables table; - noise formula in the PESTab observables table, which is used to calculate the scale of the noise distribution; and - noise parameters in the PESTab measurements table, which are substituted into the noise formula for measurement-specific noise distribution scales.

6. As before, load a PESTab problem. This time, the parameters table is edited to contain parameters values that will be used for synthetic data generation (`synthetic_parameters`). Then, the simulator is used to generate synthetic data, which replaces the measurements table of the PESTab problem for parameter estimation in the next step.

Here, synthetic data also has noise added (`noise=True`), which is defined by the PESTab problem as described above. A noise scaling factor can also be specified (here, a small value - `noise_scaling_factor=0.01` - is used, to reduce noise such that the synthetic parameters are more likely to be recovered with parameter estimation).

The simulator working directory is then deleted along with its contents.

```
[6]: petab_problem_synthetic = petab.Problem.from_yaml(petab_yaml_filename)

synthetic_parameters = {'k1': 1.5, 'k2': 2.5}
petab_problem_synthetic.parameter_df[petab.C.NOMINAL_VALUE].update(synthetic_
    ↪parameters)

simulator = amici.petab_simulate.PetabSimulator(petab_problem_synthetic)
# Optional: the AMICI simulator is provided a model, to avoid recompilation
petab_problem_synthetic.measurement_df = simulator.simulate(
    noise=True,
    noise_scaling_factor=0.01,
    amici_model=pypesto_problem_original.objective.amici_model,
)
simulator.remove_working_dir()
```

7. Create a pyPESTO problem from the edited PETab problem, and estimate parameters.

```
[7]: pypesto_importer_synthetic = pypesto.petab.PetabImporter(petab_problem_synthetic)
pypesto_problem_synthetic = pypesto_importer_synthetic.create_problem()
pypesto_result_synthetic = pypesto.optimize.minimize(pypesto_problem_synthetic, n_
    ↪starts=100)
```

```
Function values from history and optimizer do not match: -24.31965832797165, 1439.
    ↪3853896684805
Parameters obtained from history and optimizer do not match: [0.10235171 0.50828654],
    ↪[-10.9022877 11.51292546]
```

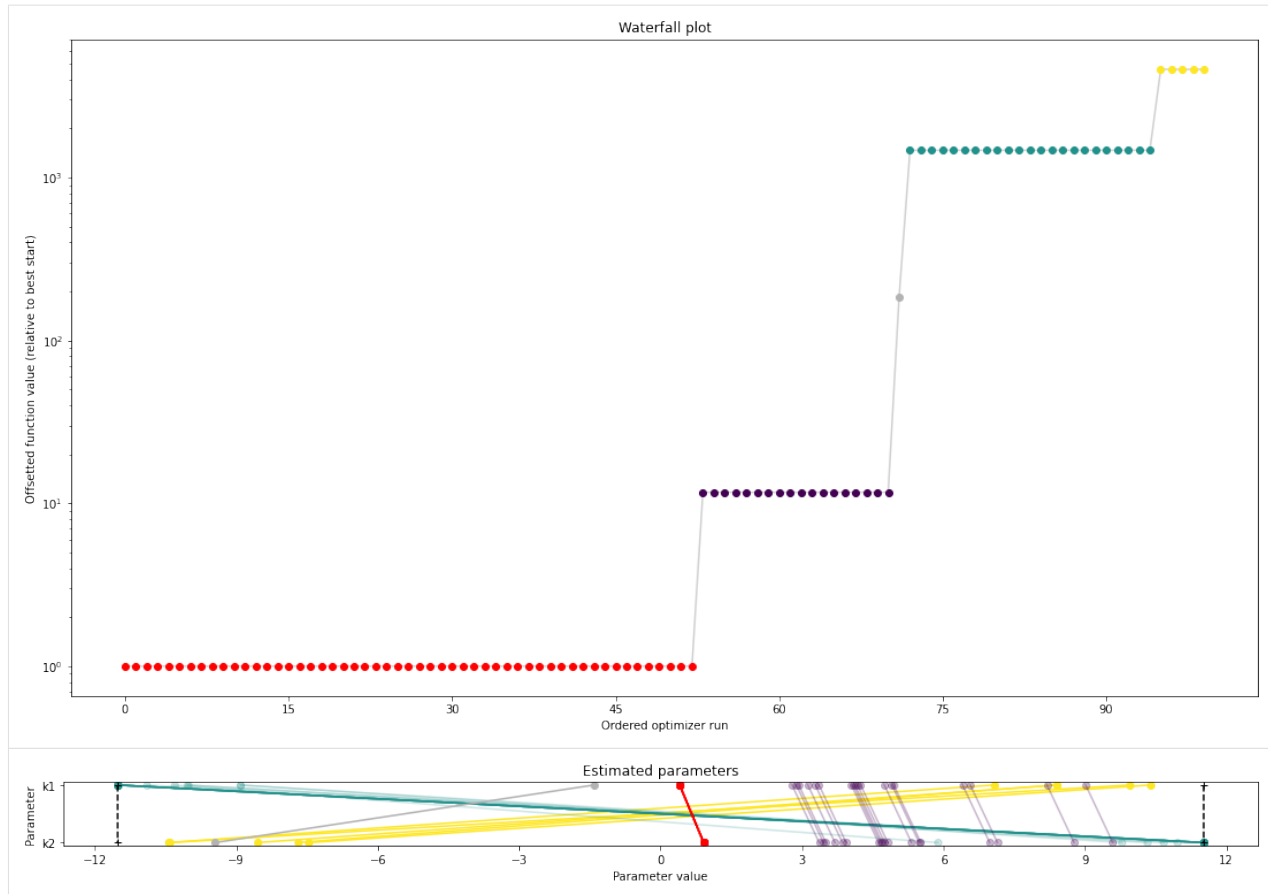
8. Visualize parameter estimation. Here, the estimates for k_1 and k_2 are similar to the synthetic parameters, suggesting that parameter estimation works well with this PETab problem and can be used to identify parameter values successfully (**caveat**: noise is reduced here; parameter estimation can be expected to perform worse with more realistically noisy data).

```
[8]: x_mle_unscaled_synthetic = get_x_mle(pypesto_result_synthetic.optimize_result,
    pypesto_problem_synthetic,
    petab_problem_synthetic,
    scaled=False)

print('Parameters are estimated to be (linear scale):')
print('\n'.join([f'{x_id}: {x_value}' for x_id, x_value in x_mle_unscaled_synthetic.
    ↪items()]))
```

```
pypesto.visualize.waterfall(pypesto_result_synthetic);
pypesto.visualize.parameters(pypesto_result_synthetic);
```

```
Parameters are estimated to be (linear scale):
k1: 1.4969201262521281
k2: 2.494299196042553
```



2.12 Definition of Priors:

In this notebook we demonstrate how to include prior knowledge into a parameter inference problem, in particular how to define (log-)priors for parameters. If you want to maximize your posterior distribution, you need to define

- A (negative log-)likelihood
- A (log-)prior

The posterior is then built as an `AggregatedObjective`. If you import a problem via `PETab` and the priors are contained in the parameter table, the definition of priors is done automatically.

CAUTION: The user needs to specify the **negative** *log-likelihood*, while the *log-prior* is internally multiplied by -1.

```
[ ]: # install if not done yet
    # %pip install pypesto --quiet
```

```
[1]: import numpy as np
import scipy as sp

import pypesto
```

2.12.1 Example: Rosenbrock Banana

We will use the Rosenbrock Banana

$$f(x, \theta) = \sum_{i=1}^N \underbrace{100 \cdot (x_i - x_{i-1}^2)^2}_{\text{"negative log-likelihood"}} + \underbrace{(x_{i-1} - 1)^2}_{\text{"Gaussian log-prior"}} \quad (2.1)$$

as an example. Here we interpret the first term as the *negative log-likelihood* and the second term as Gaussian *log-prior* with mean 1 and standard deviation $1/\sqrt{2}$.

Note that the second term is only equivalent to the negative log-distribution of a Gaussian up to a constant.

Define the negative log-likelihood

```
[2]: n_x = 5

def rosenbrock_part_1(x):
    """
    Calculate obj. fct + gradient of the "likelihood" part.
    """
    obj = sum(100.0*(x[1:] - x[:-1]**2.0)**2.0)

    grad = np.zeros_like(x)
    grad[:-1] += -400 * (x[1:] - x[:-1]**2.0) * x[:-1]
    grad[1:] += 200 * (x[1:] - x[:-1]**2.0)

    return (obj, grad)

neg_log_likelihood = pypesto.Objective(fun=rosenbrock_part_1, grad=True)
```

Define the log-prior

A prior on an individual parameter is defined in a `prior_dict`, which contains the following key-value pairs:

- `index`: Index of the parameter
- `density_fun`: (Log-)posterior. (Scalar function!)
- `density_dx`: d/dx (Log-)posterior (optional)
- `density_ddx`: d²/dx² (Log-)posterior (optional)

A `prior_dict` can be either obtained by `get_parameter_prior_dict` for several common priors, or defined by the user.

```
[3]: from pypesto.objective.priors import get_parameter_prior_dict

# create a list of prior dicts...
prior_list = []
mean = 1
std_dev = 1 / np.sqrt(2)

for i in range(n_x-1):
    prior_list.append(get_parameter_prior_dict(i, 'normal', [mean, std_dev]))
```

(continues on next page)

(continued from previous page)

```
# create the prior
neg_log_prior = pypesto.objective.NegLogParameterPriors(prior_list)
```

Define the negative log-posterior and the problem

The negative log-posterior is defined as an `AggregatedObjective`. Since optimization/visualization is not the main focus of this notebook, the reader is referred to other examples for a more in-depth presentation of these.

```
[4]: neg_log_posterior = pypesto.objective.AggregatedObjective([neg_log_likelihood, neg_
    ↪ log_prior])

lb = -5 * np.ones((n_x, 1))
ub = 5 * np.ones((n_x, 1))

problem = pypesto.Problem(objective=neg_log_posterior,
                           lb=lb,
                           ub=ub)
```

Optimize

```
[5]: import pypesto.optimize as optimize

result = optimize.minimize(problem=problem, n_starts=10)
```

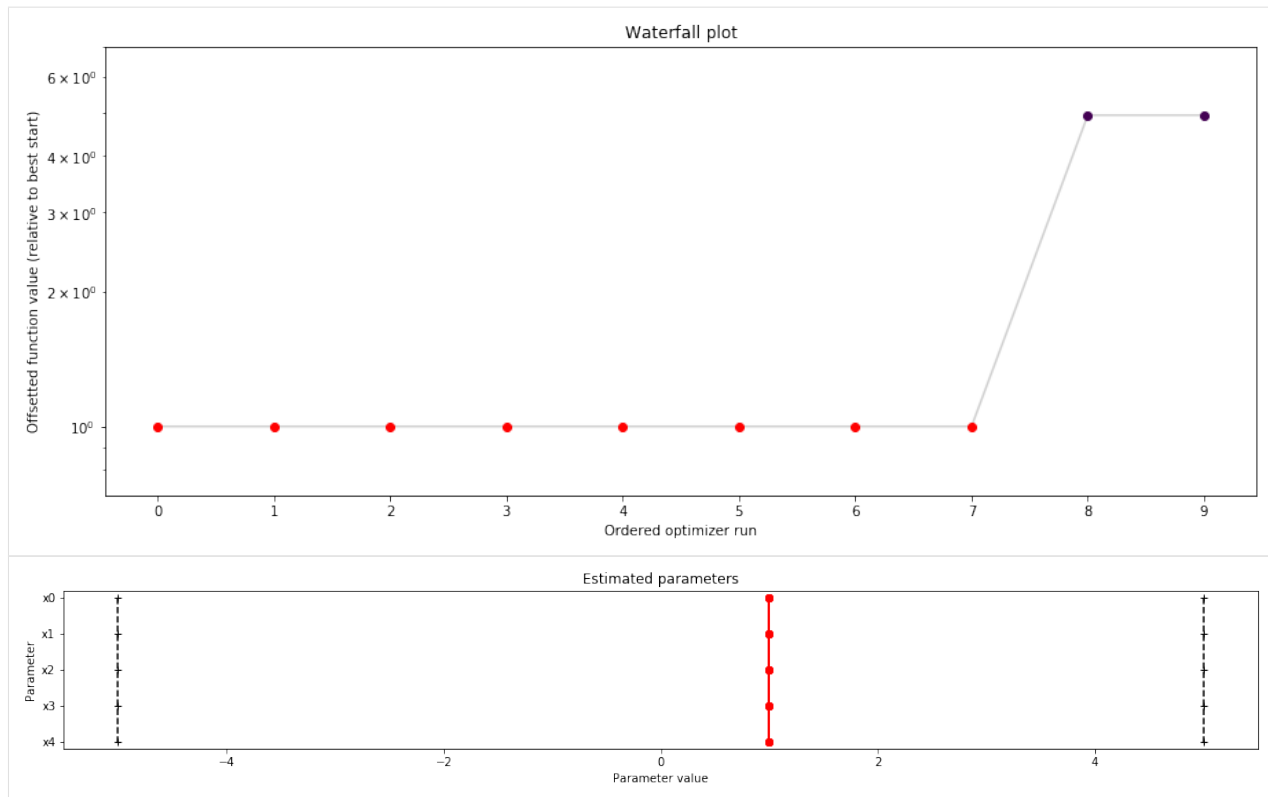
Some basic visualizations

```
[6]: import pypesto.visualize as visualize

visualize.waterfall(result, size=(15,6))

# parallel coordinates plot for best 5 fits
visualize.parameters(result, start_indices=5)
```

```
[6]: <matplotlib.axes._subplots.AxesSubplot at 0x12faa1908>
```



```
[ ]:
```

2.13 Save and load results as HDF5 files

```
[ ]: # install if not done yet
     # %pip install pypesto --quiet
```

```
[24]: import pypesto
import numpy as np
import scipy as sp
import pypesto.optimize as optimize
import matplotlib.pyplot as plt
import pypesto.store as store
import pypesto.profile as profile
import pypesto.sample as sample
import tempfile

%matplotlib inline
```

In this notebook, we will demonstrate how to save and (re-)load optimization results, profile results and sampling results to an `.hdf5` file. The use case of this notebook is to generate visualizations from reloaded result objects.

2.13.1 Define the objective and problem

```
[25]: objective = pypesto.Objective(fun=sp.optimize.rosen,
                                   grad=sp.optimize.rosen_der,
                                   hess=sp.optimize.rosen_hess)

dim_full = 20
lb = -5 * np.ones((dim_full, 1))
ub = 5 * np.ones((dim_full, 1))

problem = pypesto.Problem(objective=objective, lb=lb, ub=ub)
```

2.13.2 Fill result object with profile, sample, optimization

```
[26]: # create optimizers
optimizer = optimize.ScipyOptimizer()

# set number of starts
n_starts = 10

# Optimization
result = pypesto.optimize.minimize(
    problem=problem, optimizer=optimizer,
    n_starts=n_starts)
# Profiling
result = profile.parameter_profile(
    problem=problem, result=result,
    optimizer=optimizer)
# Sampling
sampler = sample.AdaptiveMetropolisSampler()
result = sample.sample(problem=problem,
                       sampler=sampler,
                       n_samples=100000,
                       result=result)

100%|| 100000/100000 [00:29<00:00, 3431.32it/s]
```

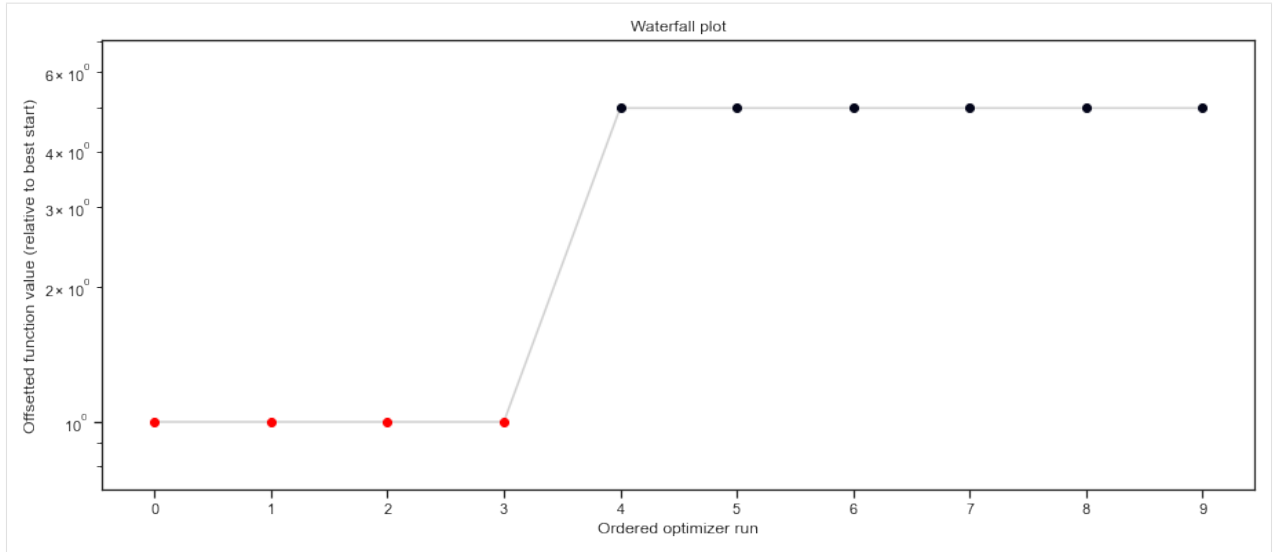
2.13.3 Plot results

We now want to plot the results (before saving).

```
[27]: import pypesto.visualize

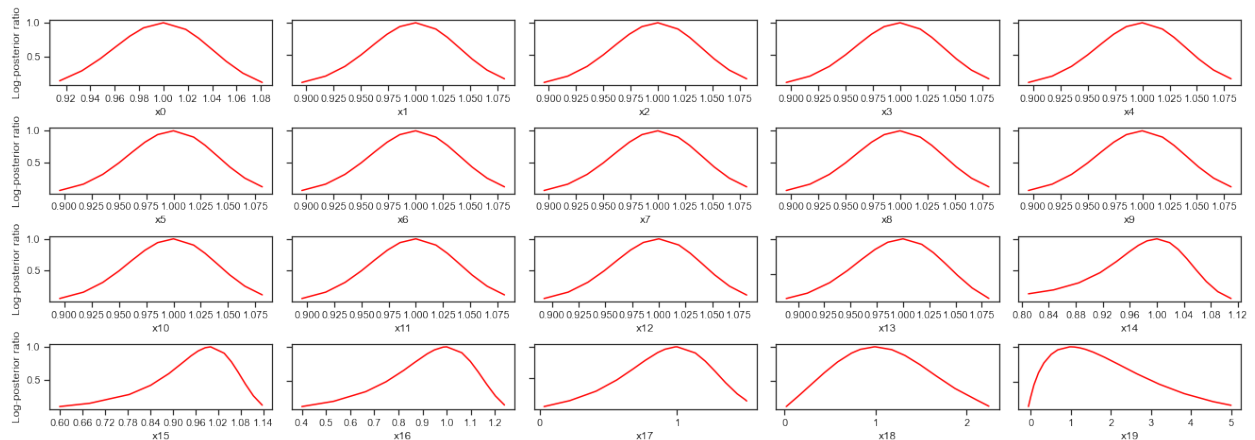
# plot waterfalls
pypesto.visualize.waterfall(result, size=(15,6))

[27]: <AxesSubplot:title={'center':'Waterfall plot'}, xlabel='Ordered optimizer run',
      ylabel='Offsetted function value (relative to best start)'
```



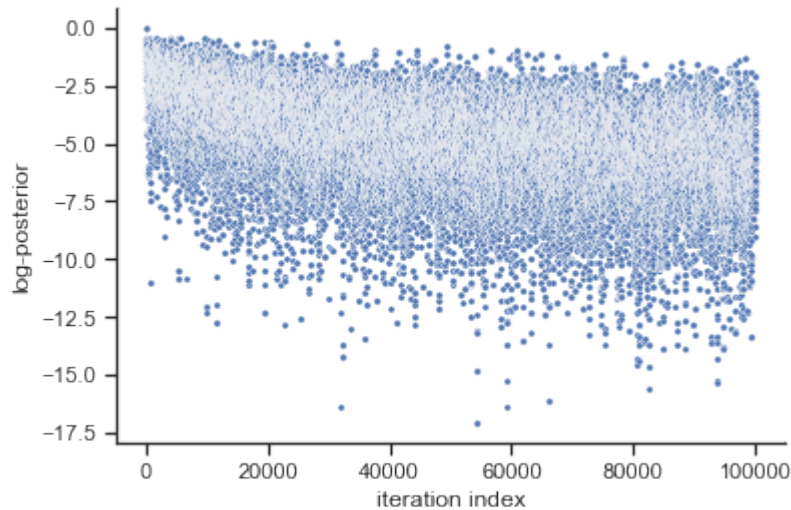
```
[28]: # plot profiles
pypesto.visualize.profiles(result)

[28]: [<AxesSubplot:xlabel='x0', ylabel='Log-posterior ratio'>,
<AxesSubplot:xlabel='x1'>,
<AxesSubplot:xlabel='x2'>,
<AxesSubplot:xlabel='x3'>,
<AxesSubplot:xlabel='x4'>,
<AxesSubplot:xlabel='x5', ylabel='Log-posterior ratio'>,
<AxesSubplot:xlabel='x6'>,
<AxesSubplot:xlabel='x7'>,
<AxesSubplot:xlabel='x8'>,
<AxesSubplot:xlabel='x9'>,
<AxesSubplot:xlabel='x10', ylabel='Log-posterior ratio'>,
<AxesSubplot:xlabel='x11'>,
<AxesSubplot:xlabel='x12'>,
<AxesSubplot:xlabel='x13'>,
<AxesSubplot:xlabel='x14'>,
<AxesSubplot:xlabel='x15', ylabel='Log-posterior ratio'>,
<AxesSubplot:xlabel='x16'>,
<AxesSubplot:xlabel='x17'>,
<AxesSubplot:xlabel='x18'>,
<AxesSubplot:xlabel='x19'>]
```




```
[29]: # plot samples
pypesto.visualize.sampling_fval_traces(result)

[29]: <AxesSubplot:xlabel='iteration index', ylabel='log-posterior'>
```



2.13.4 Save result object in HDF5 File

```
[30]: # create temporary file
fn = tempfile.mktemp(".hdf5")

# write result with write_result function.
# Choose which parts of the result object to save with
# corresponding booleans.
store.write_result(result=result,
                   filename=fn,
                   problem=True,
                   optimize=True,
                   profile=True,
                   sample=True)
```

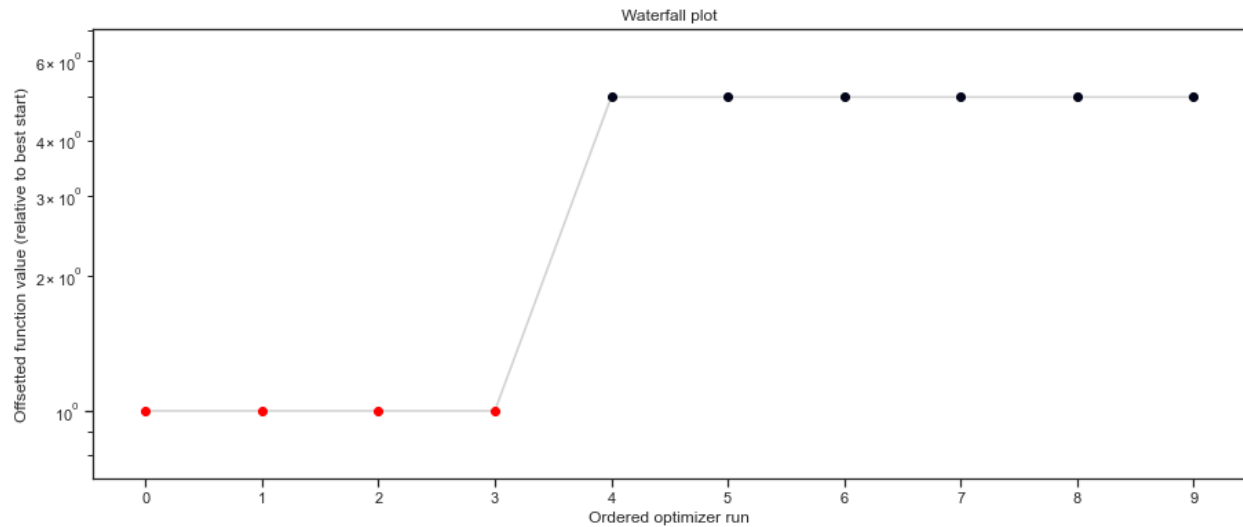
2.13.5 Reload results

```
[31]: # Read result
result2 = store.read_result(fn)
```

2.13.6 Plot (reloaded) results

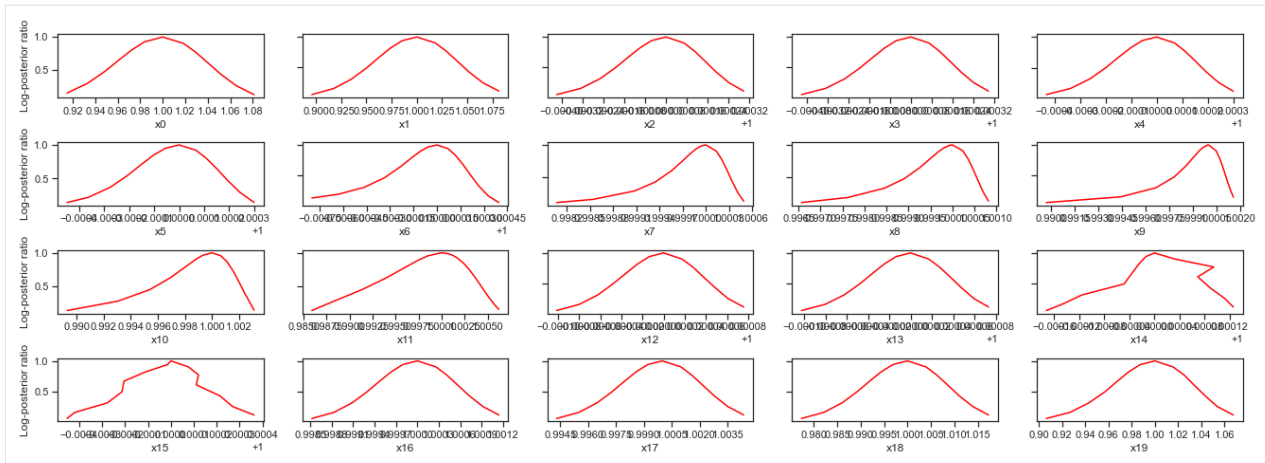
```
[32]: # plot waterfalls
pypesto.visualize.waterfall(result2, size=(15,6))
```

```
[32]: <AxesSubplot:title={'center':'Waterfall plot'}, xlabel='Ordered optimizer run',
      ylabel='Offsetted function value (relative to best start)'\>
```



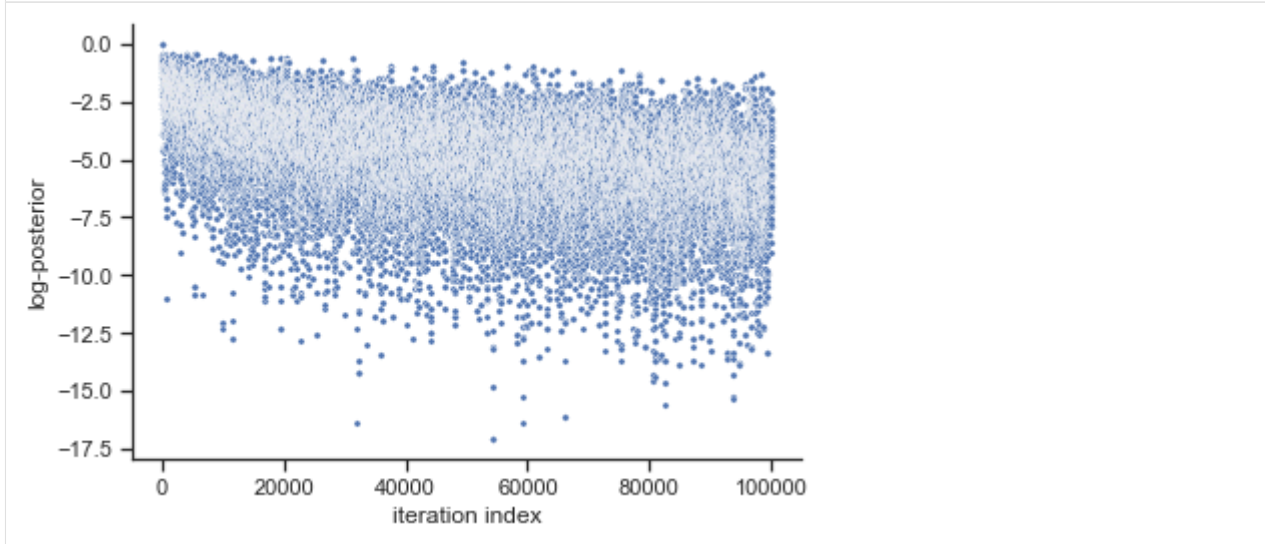
```
[33]: # plot profiles
pypesto.visualize.profiles(result2)
```

```
[33]: [<AxesSubplot:xlabel='x0', ylabel='Log-posterior ratio'\>,
      <AxesSubplot:xlabel='x1'\>,
      <AxesSubplot:xlabel='x2'\>,
      <AxesSubplot:xlabel='x3'\>,
      <AxesSubplot:xlabel='x4'\>,
      <AxesSubplot:xlabel='x5', ylabel='Log-posterior ratio'\>,
      <AxesSubplot:xlabel='x6'\>,
      <AxesSubplot:xlabel='x7'\>,
      <AxesSubplot:xlabel='x8'\>,
      <AxesSubplot:xlabel='x9'\>,
      <AxesSubplot:xlabel='x10', ylabel='Log-posterior ratio'\>,
      <AxesSubplot:xlabel='x11'\>,
      <AxesSubplot:xlabel='x12'\>,
      <AxesSubplot:xlabel='x13'\>,
      <AxesSubplot:xlabel='x14'\>,
      <AxesSubplot:xlabel='x15', ylabel='Log-posterior ratio'\>,
      <AxesSubplot:xlabel='x16'\>,
      <AxesSubplot:xlabel='x17'\>,
      <AxesSubplot:xlabel='x18'\>,
      <AxesSubplot:xlabel='x19'\>]
```



```
[34]: # plot samples
pypesto.visualize.sampling_fval_traces(result2)

[34]: <AxesSubplot:xlabel='iteration index', ylabel='log-posterior'>
```



For the saving of optimization history, we refer to [store.ipynb](#).

2.14 Download the examples as notebooks

- Rosenbrock
- Conversion reaction
- Fixed parameters
- Boehm model
- Petab import
- Storage
- Sampler study
- Sampling diagnostics

- Synthetic data
- Prior definition
- hdf5 storage

Note: Some of the notebooks have extra dependencies.

STORAGE

It is important to be able to store analysis results efficiently, easily accessible, and portable across systems. For this aim, pyPESTO allows to store results in efficient, portable [HDF5](#) files. Further, optimization trajectories can be stored using various backends, including HDF5 and CSV.

In the following, describe the file formats. For detailed information on usage, consult the `doc/example/hdf5_storage.ipynb` and `doc/example/store.ipynb` notebook, and the API documentation for the `pypesto.objective.history` and `pypesto.storage` modules.

3.1 pyPESTO Problem

```
+ /problem/
- Attributes:
  - filled by objective.get_config()
  - ...

- lb [float n_par]
- ub [float n_par]
- lb_full [float n_par_full]
- ub_full [float n_par_full]
- dim [int]
- dim_full [int]
- x_fixed_values [float (n_par_full-n_par)]
- x_fixed_indices [int (n_par_full-n_par)]
- x_free_indices [int n_par]
- x_names [str n_par_full]
```

3.2 Parameter estimation

3.2.1 Parameter estimation settings

Parameter estimation settings are saved in `/optimization/settings`.

3.2.2 Parameter estimation results

Parameter estimation results are saved in `/optimization/results/`.

Results per local optimization

Results of the n 'th multistart are saved in the format

```
+ /optimization/results/$n/
- fval: [float]
    Objective function value of best iteration
- x: [float n_par_full]
    Parameter set of best iteration
- grad: [float n_par_full]
    Gradient of objective function at point x
- hess: [float n_par_full x n_par_full]
    Hessian matrix of objective function at point x
- n_fval: [int]
    Total number of objective function evaluations
- n_grad: [int]
    Number of gradient evaluations
- n_hess: [int]
    Number of Hessian evaluations
- x0: [float n_par_full]
    Initial parameter set
- fval0: [float]
    Objective function value at starting parameters
- exitflag: [str] Some exit flag
- time: [float] Execution time
- message: [str] Some exit message
```

Trace per local optimization

When objective function call histories are saved to HDF5, they are under `/optimization/results/$n/trace/`.

```
+ /optimization/results/$n/trace/
- fval: [float n_iter]
    Objective function value of best iteration
- x: [float n_iter x n_par_full]
    Parameter set of best iteration
- grad: [float n_iter x n_par_full]
    Gradient of objective function at point x
- hess: [float n_iter x n_par_full x n_par_full]
    Hessian matrix of objective function at point x
- time: [float n_iter] Execution time
- chi2: [float n_iter x ...]
- schi2: [float n_iter x ...]
```

3.3 Sampling

3.3.1 Sampling results

Sampling results are saved in `/sampling/results/`.

```
+ /sampling/results/
- betas [float n_chains]
- trace_neglogpost [float n_chains x (n_samples+1)]
- trace_neglogprior [float n_chains x (n_samples+1)]
- trace_x [float n_chains x (n_samples+1) x n_par]
- Attributes:
  - time
```

3.4 Profiling

3.4.1 Profiling results

Profiling results are saved in `/profiling/$profiling_id/`, where `profiling_id` indicates the number of profilings done.

```
+ /profiling/profiling_id/
- $parameter_index/
  - exitflag_path [float n_iter]
  - fval_path [float n_iter]
  - gradnorm_path [float n_iter]
  - ratio_path [float n_iter]
  - time_path [float n_iter]
  - x_path [float n_par x n_iter]
- Attributes:
  - time_total
  - IsNone
  - n_fval
  - n_grad
  - n_hess
```


API REFERENCE

4.1 pyPESTO

Parameter Estimation TOolbox for python.

```
class pypesto.AmiciObjective(amici_model: Union[amici.Model, amici.ModelPtr],
                             amici_solver: Union[amici.Solver, amici.SolverPtr],
                             edatas: Union[Sequence[amici.ExpData], amici.ExpData],
                             max_sensi_order: Optional[int] = None, x_ids: Optional[Sequence[str]] = None,
                             x_names: Optional[Sequence[str]] = None, parameter_mapping: Optional[ParameterMapping] = None,
                             guess_steadystate: Optional[bool] = None, n_threads: Optional[int] = 1, fim_for_hess: Optional[bool] = True,
                             amici_object_builder: Optional[pypesto.objective.amici.AmiciObjectBuilder] = None,
                             calculator: Optional[pypesto.objective.amici_calculator.AmiciCalculator] = None)
```

Bases: `pypesto.objective.base.ObjectiveBase`

Allows to create an objective directly from an amici model.

```
__init__(amici_model: Union[amici.Model, amici.ModelPtr], amici_solver: Union[amici.Solver,
amici.SolverPtr], edatas: Union[Sequence[amici.ExpData], amici.ExpData],
max_sensi_order: Optional[int] = None, x_ids: Optional[Sequence[str]] = None,
x_names: Optional[Sequence[str]] = None, parameter_mapping: Optional[ParameterMapping] = None,
guess_steadystate: Optional[bool] = None, n_threads: Optional[int] = 1, fim_for_hess: Optional[bool] = True,
amici_object_builder: Optional[pypesto.objective.amici.AmiciObjectBuilder] = None,
calculator: Optional[pypesto.objective.amici_calculator.AmiciCalculator] = None)
```

Initialize objective.

Parameters

- **amici_model** – The amici model.
- **amici_solver** – The solver to use for the numeric integration of the model.
- **edatas** – The experimental data. If a list is passed, its entries correspond to multiple experimental conditions.
- **max_sensi_order** – Maximum sensitivity order supported by the model. Defaults to 2 if the model was compiled with o2mode, otherwise 1.
- **x_ids** – Ids of optimization parameters. In the simplest case, this will be the AMICI model parameters (default).

- **x_names** – Names of optimization parameters.
- **parameter_mapping** – Mapping of optimization parameters to model parameters. Format as created by `amici.petab_objective.create_parameter_mapping`. The default is just to assume that optimization and simulation parameters coincide.
- **guess_steadystate** – Whether to guess steadystates based on previous steadystates and respective derivatives. This option may lead to unexpected results for models with conservation laws and should accordingly be deactivated for those models.
- **n_threads** – Number of threads that are used for parallelization over experimental conditions. If amici was not installed with openMP support this option will have no effect.
- **fim_for_hess** – Whether to use the FIM whenever the Hessian is requested. This only applies with forward sensitivities. With adjoint sensitivities, the true Hessian will be used, if available. FIM or Hessian will only be exposed if `max_sensi_order>1`.
- **amici_object_builder** – AMICI object builder. Allows recreating the objective for pickling, required in some parallelization schemes.
- **calculator** – Performs the actual calculation of the function values and derivatives.

apply_custom_timepoints () → `None`

Apply custom timepoints, if applicable.

See the `set_custom_timepoints` method for more information.

apply_steadystate_guess (*condition_ix*: `int`, *x_dct*: `Dict`) → `None`

Apply steady state guess to `edatas[condition_ix].x0`.

Use the stored steadystate as well as the respective sensitivity (if available) and parameter value to approximate the steadystate at the current parameters using a zeroth or first order taylor approximation: $x_{ss}(x') = x_{ss}(x) [+ dx_{ss}/dx(x)*(x'-x)]$

call_unprocessed (*x*: `numpy.ndarray`, *sensi_orders*: `Tuple[int, ...]`, *mode*: `str`, *edatas*: `Sequence[amici.ExpData]` = `None`, *parameter_mapping*: `ParameterMapping` = `None`)

Call objective function without pre- or post-processing and formatting.

Returns A dict containing the results.

Return type `result`

check_gradients_match_finite_differences (*x*: `Optional[numpy.ndarray]` = `None`, **args*, ***kwargs*) → `bool`

Check if gradients match finite differences (FDs).

Parameters *x* (The parameters for which to evaluate the gradient.)–

Returns Indicates whether gradients match (True) FDs or not (False)

Return type `bool`

check_mode (*mode*: `str`) → `bool`

See `ObjectiveBase` documentation.

check_sensi_orders (*sensi_orders*: `Tuple[int, ...]`, *mode*: `str`) → `bool`

See `ObjectiveBase` documentation.

get_config () → `dict`

Return basic information of the objective configuration.

initialize ()

See `ObjectiveBase` documentation.

par_arr_to_dct (*x*: Sequence[float]) → Dict[str, float]

Create dict from parameter vector.

reset_steadystate_guesses () → None

Reset all steadystate guess data.

set_custom_timepoints (*timepoints*: Optional[Sequence[Sequence[Union[float, int]]]] = None, *timepoints_global*: Optional[Sequence[Union[float, int]]] = None) → pypesto.objective.amici.AmiciObjective

Create a copy of this objective that is evaluated at custom timepoints.

The intended use is to aid in predictions at unmeasured timepoints.

Parameters

- **timepoints** – The outer sequence should contain a sequence of timepoints for each experimental condition.
- **timepoints_global** – A sequence of timepoints that will be used for all experimental conditions.

Returns

Return type The customized copy of this objective.

store_steadystate_guess (*condition_ix*: int, *x_dct*: Dict, *rdata*: amici.ReturnData) → None

Store condition parameter, steadystate and steadystate sensitivity.

Stored in `steadystate_guesses` if steadystate guesses are enabled for this condition.

class pypesto.CsvHistory (*file*: str, *x_names*: Optional[Sequence[str]] = None, *options*: Optional[Union[pypesto.objective.history.HistoryOptions, Dict]] = None, *load_from_file*: bool = False)

Bases: pypesto.objective.history.History

Stores a representation of the history in a CSV file.

Parameters

- **file** – CSV file name.
- **x_names** – Parameter names.
- **options** – History options.
- **load_from_file** – If True, history will be initialized from data in the specified file

__init__ (*file*: str, *x_names*: Optional[Sequence[str]] = None, *options*: Optional[Union[pypesto.objective.history.HistoryOptions, Dict]] = None, *load_from_file*: bool = False)

Initialize self. See help(type(self)) for accurate signature.

finalize ()

Finalize history. Called after a run.

get_chi2_trace (*ix*: Optional[Union[Sequence[int], int]] = None, *trim*: bool = False) → Union[Sequence[Union[float, numpy.ndarray, np.nan]], float, numpy.ndarray, np.nan]

Chi2 values.

Takes as parameter an index or indices and returns corresponding trace values. If only a single value is requested, the list is flattened.

get_fval_trace (*ix*: *Optional[Union[Sequence[int], int]] = None*, *trim*: *bool = False*) → Union[Sequence[Union[float, numpy.ndarray, np.nan]], float, numpy.ndarray, np.nan]

Return function values.

Takes as parameter an index or indices and returns corresponding trace values. If only a single value is requested, the list is flattened.

get_grad_trace (*ix*: *Optional[Union[Sequence[int], int]] = None*, *trim*: *bool = False*) → Union[Sequence[Union[float, numpy.ndarray, np.nan]], float, numpy.ndarray, np.nan]

Return gradients.

Takes as parameter an index or indices and returns corresponding trace values. If only a single value is requested, the list is flattened.

get_hess_trace (*ix*: *Optional[Union[Sequence[int], int]] = None*, *trim*: *bool = False*) → Union[Sequence[Union[float, numpy.ndarray, np.nan]], float, numpy.ndarray, np.nan]

Return Hessians.

Takes as parameter an index or indices and returns corresponding trace values. If only a single value is requested, the list is flattened.

get_res_trace (*ix*: *Optional[Union[Sequence[int], int]] = None*, *trim*: *bool = False*) → Union[Sequence[Union[float, numpy.ndarray, np.nan]], float, numpy.ndarray, np.nan]

Residuals.

Takes as parameter an index or indices and returns corresponding trace values. If only a single value is requested, the list is flattened.

get_schi2_trace (*ix*: *Optional[Union[Sequence[int], int]] = None*, *trim*: *bool = False*) → Union[Sequence[Union[float, numpy.ndarray, np.nan]], float, numpy.ndarray, np.nan]

Chi2 sensitivities.

Takes as parameter an index or indices and returns corresponding trace values. If only a single value is requested, the list is flattened.

get_sres_trace (*ix*: *Optional[Union[Sequence[int], int]] = None*, *trim*: *bool = False*) → Union[Sequence[Union[float, numpy.ndarray, np.nan]], float, numpy.ndarray, np.nan]

Residual sensitivities.

Takes as parameter an index or indices and returns corresponding trace values. If only a single value is requested, the list is flattened.

get_time_trace (*ix*: *Optional[Union[Sequence[int], int]] = None*, *trim*: *bool = False*) → Union[Sequence[Union[float, numpy.ndarray, np.nan]], float, numpy.ndarray, np.nan]

Cumulative execution times.

Takes as parameter an index or indices and returns corresponding trace values. If only a single value is requested, the list is flattened.

get_x_trace (*ix*: *Optional[Union[Sequence[int], int]] = None*, *trim*: *bool = False*) → Union[Sequence[Union[float, numpy.ndarray, np.nan]], float, numpy.ndarray, np.nan]

Return parameters.

Takes as parameter an index or indices and returns corresponding trace values. If only a single value is requested, the list is flattened.

update (*x*: `numpy.ndarray`, *sensi_orders*: `Tuple[int, ...]`, *mode*: `str`, *result*: `Dict[str, Union[float, numpy.ndarray]]`) \rightarrow `None`
 See *History* docstring.

```
class pypesto.FD (obj: pypesto.objective.base.ObjectiveBase, grad: Optional[bool]
                  = None, hess: Optional[bool] = None, sres: Optional[bool] = None, hess_via_fval: bool = True, delta_fun:
                  Union[pypesto.objective.finite_difference.FDDelta, numpy.ndarray, float, str] = 1e-06, delta_grad: Union[pypesto.objective.finite_difference.FDDelta, numpy.ndarray,
                  float, str] = 1e-06, delta_res: Union[pypesto.objective.finite_difference.FDDelta, numpy.ndarray, float, str] = 1e-06, method: str = 'central', x_names: Optional[List[str]] = None)
```

Bases: `pypesto.objective.base.ObjectiveBase`

Finite differences (FDs) for derivatives.

Given an objective that gives function values and/or residuals, this class allows to flexibly obtain all derivatives calculated via FDs.

For the parameters *grad*, *hess*, *sres*, a value of `None` means that the objective derivative is used if available, otherwise resorting to FDs. `True` means that FDs are used in any case, `False` means that the derivative is not exported.

Note that the step sizes should be carefully chosen. They should be small enough to provide an accurate linear approximation, but large enough to be robust against numerical inaccuracies, in particular if the objective relies on numerical approximations, such as an ODE.

Parameters

- **grad** – Derivative method for the gradient (see above).
- **hess** – Derivative method for the Hessian (see above).
- **sres** – Derivative method for the residual sensitivities (see above).
- **hess_via_fval** – If the Hessian is to be calculated via finite differences: whether to employ 2nd order FDs via *fval* even if the objective can provide a gradient.
- **delta_fun** – FD step sizes for function values. Can be either a float, or a `np.ndarray` of shape `(n_par,)` for different step sizes for different coordinates.
- **delta_grad** – FD step sizes for gradients, if the Hessian is calculated via 1st order sensitivities from the gradients. Similar to *delta_fun*.
- **delta_res** – FD step sizes for residuals. Similar to *delta_fun*.
- **method** – Method to calculate FDs. Can be any of `FD.METHODS`: `central`, `forward` or `backward` differences. The latter two require only roughly half as many function evaluations, are however less accurate than `central` ($O(x)$ vs $O(x**2)$).
- **x_names** – Parameter names that can be optionally used in, e.g., history or gradient checks.

Examples

Define residuals and objective function, and obtain all derivatives via FDs:

```
>>> from pypesto import Objective, FD
>>> import numpy as np
>>> x_obs = np.array([11, 12, 13])
>>> res = lambda x: x - x_obs
>>> fun = lambda x: 0.5 * sum(res(x)**2)
>>> obj = FD(Objective(fun=fun, res=res))
```

BACKWARD = 'backward'

CENTRAL = 'central'

FORWARD = 'forward'

METHODS = ['central', 'forward', 'backward']

__init__ (obj: *pypesto.objective.base.ObjectiveBase*, grad: *Optional[bool]* = None, hess: *Optional[bool]* = None, sres: *Optional[bool]* = None, hess_via_fval: *bool* = True, delta_fun: *Union[pypesto.objective.finite_difference.FDDelta, numpy.ndarray, float, str]* = 1e-06, delta_grad: *Union[pypesto.objective.finite_difference.FDDelta, numpy.ndarray, float, str]* = 1e-06, delta_res: *Union[pypesto.objective.finite_difference.FDDelta, float, numpy.ndarray, str]* = 1e-06, method: *str* = 'central', x_names: *Optional[List[str]]* = None)
Initialize self. See help(type(self)) for accurate signature.

call_unprocessed (x: *numpy.ndarray*, sensi_orders: *Tuple[int, ...]*, mode: *str*, **kwargs) → *Dict[str, Union[float, numpy.ndarray, Dict]]*
See *ObjectiveBase* for more documentation.

Main method to overwrite from the base class. It handles and delegates the actual objective evaluation.

property has_fun

Check whether function is defined.

property has_grad

Check whether gradient is defined.

property has_hess

Check whether Hessian is defined.

property has_res

Check whether residuals are defined.

property has_sres

Check whether residual sensitivities are defined.

class *pypesto.FDDelta* (delta: *Optional[Union[numpy.ndarray, float]]* = None, test_deltas: *Optional[numpy.ndarray]* = None, update_condition: *str* = 'constant', max_distance: *float* = 0.5, max_steps: *int* = 30)

Bases: *object*

Finite difference step size with automatic updating.

Reference implementation: <https://github.com/ICB-DCM/PESTO/blob/master/private/getStepSizeFD.m>

Parameters

- **delta** – (Initial) step size, either a float, or a vector of size (n_par,). If not None, this is used as initial step size.
- **test_deltas** – Step sizes to try out in step size selection. If None, a range [1e-1, 1e-2, ..., 1e-8] is considered.

- **update_condition** – A “good” step size may be a local property. Thus, this class allows updating the step size if certain criteria are met, in the `pypesto.objective.finite_difference.FDDelta.update()` function. `FDDelta.CONSTANT` means that the step size is only initially selected. `FDDelta.DISTANCE` means that the step size is updated if the current evaluation point is sufficiently far away from the last training point. `FDDelta.STEPS` means that the step size is updated *max_steps* evaluations after the last update.
- **max_distance** – Coefficient on the distance between current and reference point beyond which to update, in the `FDDelta.DISTANCE` update condition.
- **max_steps** – Number of steps after which to update in the `FDDelta.STEPS` update condition.

`CONSTANT = 'constant'`

`DISTANCE = 'distance'`

`STEPS = 'steps'`

`UPDATE_CONDITIONS = ['constant', 'distance', 'steps']`

`__init__` (*delta: Optional[Union[numpy.ndarray, float]] = None, test_deltas: Optional[numpy.ndarray] = None, update_condition: str = 'constant', max_distance: float = 0.5, max_steps: int = 30*)

Initialize self. See `help(type(self))` for accurate signature.

`get` () → `numpy.ndarray`

Get delta vector.

`update` (*x: numpy.ndarray, fval: Optional[Union[float, numpy.ndarray]], fun: Callable, fd_method: str*) → `None`

Update delta if update conditions are met.

Parameters

- **x** – Current parameter vector, shape (n_par,).
- **fval** – fun(x), to avoid re-evaluation. Scalar- or vector-valued.
- **fun** – Function whose 1st-order derivative to approximate. Scalar- or vector-valued.
- **fd_method** – FD method employed by `pypesto.objective.finite_difference.FD`, see there.

`class pypesto.Hdf5History` (*id: str, file: str, options: Optional[Union[pypesto.objective.history.HistoryOptions, Dict]] = None*)

Bases: `pypesto.objective.history.History`

Stores a representation of the history in an HDF5 file.

Parameters

- **id** – Id of the history
- **file** – HDF5 file name.
- **options** – History options.

`__init__` (*id: str, file: str, options: Optional[Union[pypesto.objective.history.HistoryOptions, Dict]] = None*)

Initialize self. See `help(type(self))` for accurate signature.

`finalize` ()

See *History* docstring.

get_chi2_trace (*ix: Optional[Union[Sequence[int], int]] = None, trim: bool = False*) → Union[Sequence[Union[float, numpy.ndarray, np.nan]], float, numpy.ndarray, np.nan]

Chi2 values.

Takes as parameter an index or indices and returns corresponding trace values. If only a single value is requested, the list is flattened.

get_fval_trace (*ix: Optional[Union[Sequence[int], int]] = None, trim: bool = False*) → Union[Sequence[Union[float, numpy.ndarray, np.nan]], float, numpy.ndarray, np.nan]

Return function values.

Takes as parameter an index or indices and returns corresponding trace values. If only a single value is requested, the list is flattened.

get_grad_trace (*ix: Optional[Union[Sequence[int], int]] = None, trim: bool = False*) → Union[Sequence[Union[float, numpy.ndarray, np.nan]], float, numpy.ndarray, np.nan]

Return gradients.

Takes as parameter an index or indices and returns corresponding trace values. If only a single value is requested, the list is flattened.

get_hess_trace (*ix: Optional[Union[Sequence[int], int]] = None, trim: bool = False*) → Union[Sequence[Union[float, numpy.ndarray, np.nan]], float, numpy.ndarray, np.nan]

Return Hessians.

Takes as parameter an index or indices and returns corresponding trace values. If only a single value is requested, the list is flattened.

get_history_directory ()

Return filepath.

get_res_trace (*ix: Optional[Union[Sequence[int], int]] = None, trim: bool = False*) → Union[Sequence[Union[float, numpy.ndarray, np.nan]], float, numpy.ndarray, np.nan]

Residuals.

Takes as parameter an index or indices and returns corresponding trace values. If only a single value is requested, the list is flattened.

get_schi2_trace (*ix: Optional[Union[Sequence[int], int]] = None, trim: bool = False*) → Union[Sequence[Union[float, numpy.ndarray, np.nan]], float, numpy.ndarray, np.nan]

Chi2 sensitivities.

Takes as parameter an index or indices and returns corresponding trace values. If only a single value is requested, the list is flattened.

get_sres_trace (*ix: Optional[Union[Sequence[int], int]] = None, trim: bool = False*) → Union[Sequence[Union[float, numpy.ndarray, np.nan]], float, numpy.ndarray, np.nan]

Residual sensitivities.

Takes as parameter an index or indices and returns corresponding trace values. If only a single value is requested, the list is flattened.

get_time_trace (*ix: Optional[Union[Sequence[int], int]] = None, trim: bool = False*) → Union[Sequence[Union[float, numpy.ndarray, np.nan]], float, numpy.ndarray, np.nan]

Cumulative execution times.

Takes as parameter an index or indices and returns corresponding trace values. If only a single value is requested, the list is flattened.

get_x_trace (*ix*: *Optional[Union[Sequence[int], int]] = None*, *trim*: *bool = False*) → *Union[Sequence[Union[float, numpy.ndarray, np.nan]], float, numpy.ndarray, np.nan]*
Return parameters.

Takes as parameter an index or indices and returns corresponding trace values. If only a single value is requested, the list is flattened.

static load (*id*: *str*, *file*: *str*)
Load the History object from memory.

property n_fval
See *HistoryBase* docstring.

property n_grad
See *HistoryBase* docstring.

property n_hess
See *HistoryBase* docstring.

property n_res
See *HistoryBase* docstring.

property n_sres
See *HistoryBase* docstring.

property trace_save_iter
After how many iterations to store the trace.

update (*x*: *numpy.ndarray*, *sensi_orders*: *Tuple[int, ...]*, *mode*: *str*, *result*: *Dict[str, Union[float, numpy.ndarray]]*) → *None*
See *History* docstring.

class `pypesto.History` (*options*: *Optional[Union[pypesto.objective.history.HistoryOptions, Dict]] = None*)

Bases: `pypesto.objective.history.HistoryBase`

Track number of function evaluations only, no trace.

Parameters *options* – History options.

__init__ (*options*: *Optional[Union[pypesto.objective.history.HistoryOptions, Dict]] = None*)
Initialize self. See `help(type(self))` for accurate signature.

finalize ()
See *HistoryBase* docstring.

property n_fval
See *HistoryBase* docstring.

property n_grad
See *HistoryBase* docstring.

property n_hess
See *HistoryBase* docstring.

property n_res
See *HistoryBase* docstring.

property n_sres
See *HistoryBase* docstring.

property start_time

See *HistoryBase* docstring.

update (*x*: *numpy.ndarray*, *sensi_orders*: *Tuple[int, ...]*, *mode*: *str*, *result*: *Dict[str, Union[float, numpy.ndarray]]*) → *None*

Update history after a function evaluation.

Parameters

- **x** – The parameter vector.
- **sensi_orders** – The sensitivity orders computed.
- **mode** – The objective function mode computed (function value or residuals).
- **result** – The objective function values for parameters *x*, sensitivities *sensi_orders* and mode *mode*.

class pypesto.HistoryBase

Bases: *abc.ABC*

Abstract base class for history objects.

Can be used as a dummy history, but does not implement any history functionality.

finalize ()

Finalize history. Called after a run.

get_chi2_trace (*ix*: *Optional[Union[Sequence[int], int]]* = *None*, *trim*: *bool* = *False*) → *Union[Sequence[float], float]*

Chi2 values.

Takes as parameter an index or indices and returns corresponding trace values. If only a single value is requested, the list is flattened.

get_fval_trace (*ix*: *Optional[Union[Sequence[int], int]]* = *None*, *trim*: *bool* = *False*) → *Union[Sequence[float], float]*

Return function values.

Takes as parameter an index or indices and returns corresponding trace values. If only a single value is requested, the list is flattened.

get_grad_trace (*ix*: *Optional[Union[int, Sequence[int]]]* = *None*, *trim*: *bool* = *False*) → *Union[Sequence[Union[numpy.ndarray, np.nan]], numpy.ndarray, np.nan]*

Return gradients.

Takes as parameter an index or indices and returns corresponding trace values. If only a single value is requested, the list is flattened.

get_hess_trace (*ix*: *Optional[Union[int, Sequence[int]]]* = *None*, *trim*: *bool* = *False*) → *Union[Sequence[Union[numpy.ndarray, np.nan]], numpy.ndarray, np.nan]*

Return Hessians.

Takes as parameter an index or indices and returns corresponding trace values. If only a single value is requested, the list is flattened.

get_res_trace (*ix*: *Optional[Union[int, Sequence[int]]]* = *None*, *trim*: *bool* = *False*) → *Union[Sequence[Union[numpy.ndarray, np.nan]], numpy.ndarray, np.nan]*

Residuals.

Takes as parameter an index or indices and returns corresponding trace values. If only a single value is requested, the list is flattened.

get_schi2_trace (*ix*: *Optional[Union[int, Sequence[int]]]* = *None*, *trim*: *bool* = *False*) → *Union[Sequence[Union[numpy.ndarray, np.nan]], numpy.ndarray, np.nan]*

Chi2 sensitivities.

Takes as parameter an index or indices and returns corresponding trace values. If only a single value is requested, the list is flattened.

get_sres_trace (*ix*: *Optional[Union[int, Sequence[int]]] = None*, *trim*: *bool = False*) →
 Union[Sequence[Union[numpy.ndarray, np.nan]], numpy.ndarray, np.nan]
 Residual sensitivities.

Takes as parameter an index or indices and returns corresponding trace values. If only a single value is requested, the list is flattened.

get_time_trace (*ix*: *Optional[Union[Sequence[int], int]] = None*, *trim*: *bool = False*) →
 Union[Sequence[float], float]
 Cumulative execution times.

Takes as parameter an index or indices and returns corresponding trace values. If only a single value is requested, the list is flattened.

get_trimmed_indices ()
 Get indices for a monotonically decreasing history.

get_x_trace (*ix*: *Optional[Union[Sequence[int], int]] = None*, *trim*: *bool = False*) →
 Union[Sequence[numpy.ndarray], numpy.ndarray]
 Return parameters.

Takes as parameter an index or indices and returns corresponding trace values. If only a single value is requested, the list is flattened.

property n_fval
 Return number of function evaluations.

property n_grad
 Return number of gradient evaluations.

property n_hess
 Return number of Hessian evaluations.

property n_res
 Return number of residual evaluations.

property n_sres
 Return number or residual sensitivity evaluations.

property start_time
 Return start time.

update (*x*: *numpy.ndarray*, *sensi_orders*: *Tuple[int, ...]*, *mode*: *str*, *result*: *Dict[str, Union[float, numpy.ndarray]]*) → *None*
 Update history after a function evaluation.

Parameters

- **x** – The parameter vector.
- **sensi_orders** – The sensitivity orders computed.
- **mode** – The objective function mode computed (function value or residuals).
- **result** – The objective function values for parameters *x*, sensitivities *sensi_orders* and mode *mode*.

class `pypesto.HistoryOptions` (*trace_record*: *bool = False*, *trace_record_grad*: *bool = True*,
trace_record_hess: *bool = True*, *trace_record_res*: *bool = True*,
trace_record_sres: *bool = True*, *trace_record_chi2*: *bool = True*,
trace_record_schi2: *bool = True*, *trace_save_iter*: *int = 10*, *storage_file*: *Optional[str] = None*)

Bases: `dict`

Options for the objective that are used in optimization.

In addition implements a factory pattern to generate history objects.

Parameters

- **trace_record** – Flag indicating whether to record the trace of function calls. The `trace_record_*` flags only become effective if `trace_record` is `True`.
- **trace_record_grad** – Flag indicating whether to record the gradient in the trace.
- **trace_record_hess** – Flag indicating whether to record the Hessian in the trace.
- **trace_record_res** – Flag indicating whether to record the residual in the trace.
- **trace_record_sres** – Flag indicating whether to record the residual sensitivities in the trace.
- **trace_record_chi2** – Flag indicating whether to record the chi2 in the trace.
- **trace_record_schi2** – Flag indicating whether to record the chi2 sensitivities in the trace.
- **trace_save_iter** – After how many iterations to store the trace.
- **storage_file** – File to save the history to. Can be any of `None`, a “{filename}.csv”, or a “{filename}.hdf5” file. Depending on the values, the `create_history` method creates the appropriate object. Occurrences of “{id}” in the file name are replaced by the `id` upon creation of a history, if applicable.

```
__init__ (trace_record: bool = False, trace_record_grad: bool = True, trace_record_hess: bool = True, trace_record_res: bool = True, trace_record_sres: bool = True, trace_record_chi2: bool = True, trace_record_schi2: bool = True, trace_save_iter: int = 10, storage_file: Optional[str] = None)
```

Initialize self. See `help(type(self))` for accurate signature.

```
static assert_instance (maybe_options: Union[pypesto.objective.history.HistoryOptions, Dict]) → pypesto.objective.history.HistoryOptions
```

Return a valid options object.

Parameters `maybe_options` (`HistoryOptions` or `dict`) –

```
create_history (id: str, x_names: Sequence[str]) → pypesto.objective.history.History
```

Create a `History` object; Factory method.

Parameters

- **id** – Identifier for the history.
- **x_names** – Parameter names.

```
class pypesto.MemoryHistory (options: Optional[Union[pypesto.objective.history.HistoryOptions, Dict]] = None)
```

Bases: `pypesto.objective.history.History`

Class for optimization history stored in memory.

Track number of function evaluations and keeps an in-memory trace of function evaluations.

Parameters `options` – History options.

```
__init__ (options: Optional[Union[pypesto.objective.history.HistoryOptions, Dict]] = None)
```

Initialize self. See `help(type(self))` for accurate signature.

get_chi2_trace (*ix: Optional[Union[Sequence[int], int]] = None, trim: bool = False*) → Union[Sequence[Union[float, numpy.ndarray, np.nan]], float, numpy.ndarray, np.nan]

Chi2 values.

Takes as parameter an index or indices and returns corresponding trace values. If only a single value is requested, the list is flattened.

get_fval_trace (*ix: Optional[Union[Sequence[int], int]] = None, trim: bool = False*) → Union[Sequence[Union[float, numpy.ndarray, np.nan]], float, numpy.ndarray, np.nan]

Return function values.

Takes as parameter an index or indices and returns corresponding trace values. If only a single value is requested, the list is flattened.

get_grad_trace (*ix: Optional[Union[Sequence[int], int]] = None, trim: bool = False*) → Union[Sequence[Union[float, numpy.ndarray, np.nan]], float, numpy.ndarray, np.nan]

Return gradients.

Takes as parameter an index or indices and returns corresponding trace values. If only a single value is requested, the list is flattened.

get_hess_trace (*ix: Optional[Union[Sequence[int], int]] = None, trim: bool = False*) → Union[Sequence[Union[float, numpy.ndarray, np.nan]], float, numpy.ndarray, np.nan]

Return Hessians.

Takes as parameter an index or indices and returns corresponding trace values. If only a single value is requested, the list is flattened.

get_res_trace (*ix: Optional[Union[Sequence[int], int]] = None, trim: bool = False*) → Union[Sequence[Union[float, numpy.ndarray, np.nan]], float, numpy.ndarray, np.nan]

Residuals.

Takes as parameter an index or indices and returns corresponding trace values. If only a single value is requested, the list is flattened.

get_schi2_trace (*ix: Optional[Union[Sequence[int], int]] = None, trim: bool = False*) → Union[Sequence[Union[float, numpy.ndarray, np.nan]], float, numpy.ndarray, np.nan]

Chi2 sensitivities.

Takes as parameter an index or indices and returns corresponding trace values. If only a single value is requested, the list is flattened.

get_sres_trace (*ix: Optional[Union[Sequence[int], int]] = None, trim: bool = False*) → Union[Sequence[Union[float, numpy.ndarray, np.nan]], float, numpy.ndarray, np.nan]

Residual sensitivities.

Takes as parameter an index or indices and returns corresponding trace values. If only a single value is requested, the list is flattened.

get_time_trace (*ix: Optional[Union[Sequence[int], int]] = None, trim: bool = False*) → Union[Sequence[Union[float, numpy.ndarray, np.nan]], float, numpy.ndarray, np.nan]

Cumulative execution times.

Takes as parameter an index or indices and returns corresponding trace values. If only a single value is requested, the list is flattened.

get_x_trace (*ix*: *Optional[Union[Sequence[int], int]] = None*, *trim*: *bool = False*) → *Union[Sequence[Union[float, numpy.ndarray, np.nan]], float, numpy.ndarray, np.nan]*
Return parameters.

Takes as parameter an index or indices and returns corresponding trace values. If only a single value is requested, the list is flattened.

update (*x*: *numpy.ndarray*, *sensi_orders*: *Tuple[int, ...]*, *mode*: *str*, *result*: *Dict[str, Union[float, numpy.ndarray]]*) → *None*
See *History* docstring.

class `pypesto.NegLogPriors` (*objectives*: *Sequence[pypesto.objective.base.ObjectiveBase]*,
x_names: *Optional[Sequence[str]] = None*)
Bases: `pypesto.objective.aggregated.AggregatedObjective`

Aggregates different forms of negative log-prior distributions.

Allows to distinguish priors from the likelihood by testing the type of an objective.

Consists basically of a list of individual negative log-priors, given in `self.objectives`.

class `pypesto.Objective` (*fun*: *Optional[Callable] = None*, *grad*: *Optional[Union[Callable, bool]] = None*, *hess*: *Optional[Callable] = None*, *hessp*: *Optional[Callable] = None*, *res*: *Optional[Callable] = None*, *sres*: *Optional[Union[Callable, bool]] = None*, *x_names*: *Optional[Sequence[str]] = None*)
Bases: `pypesto.objective.base.ObjectiveBase`

Objective class.

The objective class allows the user explicitly specify functions that compute the function value and/or residuals as well as respective derivatives.

Denote dimensions n = parameters, m = residuals.

Parameters

- **fun** – The objective function to be minimized. If it only computes the objective function value, it should be of the form

`fun(x) -> float`

where x is an 1-D array with shape $(n,)$, and n is the parameter space dimension.

- **grad** – Method for computing the gradient vector. If it is a callable, it should be of the form

`grad(x) -> array_like, shape (n,)`.

If its value is `True`, then `fun` should return the gradient as a second output.

- **hess** – Method for computing the Hessian matrix. If it is a callable, it should be of the form

`hess(x) -> array, shape (n, n)`.

If its value is `True`, then `fun` should return the gradient as a second, and the Hessian as a third output, and `grad` should be `True` as well.

- **hessp** – Method for computing the Hessian vector product, i.e.

`hessp(x, v) -> array_like, shape (n,)`

computes the product $H*v$ of the Hessian of `fun` at x with v .

- **res** – Method for computing residuals, i.e.

`res(x) -> array_like, shape (m,)`.

- **sres** – Method for computing residual sensitivities. If it is a callable, it should be of the form

```
sres(x) -> array, shape (m, n).
```

If its value is True, then res should return the residual sensitivities as a second output.

- **x_names** – Parameter names. None if no names provided, otherwise a list of str, length dim_full (as in the Problem class). Can be read by the problem.

```
__init__(fun: Optional[Callable] = None, grad: Optional[Union[Callable, bool]] = None, hess: Optional[Callable] = None, hessp: Optional[Callable] = None, res: Optional[Callable] = None, sres: Optional[Union[Callable, bool]] = None, x_names: Optional[Sequence[str]] = None)
```

Initialize self. See help(type(self)) for accurate signature.

```
call_unprocessed(x: numpy.ndarray, sensi_orders: Tuple[int, ...], mode: str, **kwargs) -> Dict[str, Union[float, numpy.ndarray, Dict]]
```

Call objective function without pre- or post-processing and formatting.

Returns A dict containing the results.

Return type result

```
get_config() -> dict
```

Return basic information of the objective configuration.

```
property has_fun
```

Check whether function is defined.

```
property has_grad
```

Check whether gradient is defined.

```
property has_hess
```

Check whether Hessian is defined.

```
property has_hessp
```

```
property has_res
```

Check whether residuals are defined.

```
property has_sres
```

Check whether residual sensitivities are defined.

```
class pypesto.ObjectiveBase(x_names: Optional[Sequence[str]] = None)
```

Bases: `abc.ABC`

Abstract objective class.

The objective class is a simple wrapper around the objective function, giving a standardized way of calling. Apart from that, it manages several things including fixing of parameters and history.

The objective function is assumed to be in the format of a cost function, log-likelihood function, or log-posterior function. These functions are subject to minimization. For profiling and sampling, the sign is internally flipped, all returned and stored values are however given as returned by this objective function. If maximization is to be performed, the sign should be flipped before creating the objective function.

Parameters **x_names** – Parameter names that can be optionally used in, e.g., history or gradient checks.

```
history
```

For storing the call history. Initialized by the methods, e.g. the optimizer, in `initialize_history()`.

pre_post_processor

Preprocess input values to and postprocess output values from `__call__`. Configured in `update_from_problem()`.

`__call__` (*x*: `numpy.ndarray`, *sensi_orders*: `Tuple[int, ...] = (0)`, *mode*: `str = 'mode_fun'`, *return_dict*: `bool = False`, ***kwargs*) → `Union[float, numpy.ndarray, Tuple, Dict[str, Union[float, numpy.ndarray, Dict]]]`

Obtain arbitrary sensitivities.

This is the central method which is always called, also by the `get_*` methods.

There are different ways in which an optimizer calls the objective function, and in how the objective function provides information (e.g. derivatives via separate functions or along with the function values). The different calling modes increase efficiency in space and time and make the objective flexible.

Parameters

- **x** – The parameters for which to evaluate the objective function.
- **sensi_orders** – Specifies which sensitivities to compute, e.g. (0,1) -> fval, grad.
- **mode** – Whether to compute function values or residuals.
- **return_dict** – If False (default), the result is a Tuple of the requested values in the requested order. Tuples of length one are flattened. If True, instead a dict is returned which can carry further information.

Returns By default, this is a tuple of the requested function values and derivatives in the requested order (if only 1 value, the tuple is flattened). If *return_dict*, then instead a dict is returned with function values and derivatives indicated by ids.

Return type result

`__init__` (*x_names*: `Optional[Sequence[str]] = None`)

Initialize self. See `help(type(self))` for accurate signature.

abstract call_unprocessed (*x*: `numpy.ndarray`, *sensi_orders*: `Tuple[int, ...]`, *mode*: `str`, ***kwargs*) → `Dict[str, Union[float, numpy.ndarray, Dict]]`

Call objective function without pre- or post-processing and formatting.

Parameters

- **x** – The parameters for which to evaluate the objective function.
- **sensi_orders** – Specifies which sensitivities to compute, e.g. (0,1) -> fval, grad.
- **mode** – Whether to compute function values or residuals.

Returns A dict containing the results.

Return type result

check_grad (*x*: `numpy.ndarray`, *x_indices*: `Optional[Sequence[int]] = None`, *eps*: `float = 1e-05`, *verbosity*: `int = 1`, *mode*: `str = 'mode_fun'`, *order*: `int = 0`, *detailed*: `bool = False`) → `pandas.core.frame.DataFrame`

Compare gradient evaluation.

Firstly approximate via finite differences, and secondly use the objective gradient.

Parameters

- **x** – The parameters for which to evaluate the gradient.
- **x_indices** – Indices for which to compute gradients. Default: all.
- **eps** – Finite differences step size.

- **verbosity** – Level of verbosity for function output. 0: no output, 1: summary for all parameters, 2: summary for individual parameters.
- **mode** – Residual (MODE_RES) or objective function value (MODE_FUN) computation mode.
- **order** – Derivative order, either gradient (0) or Hessian (1).
- **detailed** – Toggle whether additional values are returned. Additional values are function values, and the central difference weighted by the difference in output from all methods (standard deviation and mean).

Returns gradient, finite difference approximations and error estimates.

Return type result

check_grad_multi_eps (*args, multi_eps: Optional[Iterable] = None, label: str = 'rel_err', **kwargs)

Compare gradient evaluation.

Equivalent to the *ObjectiveBase.check_grad* method, except multiple finite difference step sizes are tested. The result contains the lowest finite difference for each parameter, and the corresponding finite difference step size.

Parameters

- **ObjectiveBase.check_grad method parameters.** (All) –
- **multi_eps** – The finite difference step sizes to be tested.
- **label** – The label of the column that will be minimized for each parameter. Valid options are the column labels of the dataframe returned by the *ObjectiveBase.check_grad* method.

check_gradients_match_finite_differences (*args, x: Optional[numpy.ndarray] = None, x_free: Optional[Sequence[int]] = None, rtol: float = 0.01, atol: float = 0.001, mode: Optional[str] = None, order: int = 0, multi_eps=None, **kwargs) → bool

Check if gradients match finite differences (FDs).

Parameters

- **rtol** (relative error tolerance) –
- **x** (The parameters for which to evaluate the gradient) –
- **x_free** (Indices for which to compute gradients) –
- **rtol** –
- **atol** (absolute error tolerance) –
- **mode** (function values or residuals) –
- **order** (gradient order, 0 for gradient, 1 for hessian) –
- **multi_eps** (multiple test step width for FDs) –

Returns Indicates whether gradients match (True) FDs or not (False)

Return type bool

check_mode (mode: str) → bool

Check if the objective is able to compute in the requested mode.

Either *check_mode* or the *fun_...* functions must be overwritten in derived classes.

Parameters `mode` – Whether to compute function values or residuals.

Returns Boolean indicating whether mode is supported

Return type flag

check_sensi_orders (*sensi_orders*: *Tuple[int, ...]*, *mode*: *str*) → *bool*

Check if the objective is able to compute the requested sensitivities.

Either *check_sensi_orders* or the *fun_...* functions must be overwritten in derived classes.

Parameters

- **sensi_orders** – Specifies which sensitivities to compute, e.g. (0,1) -> fval, grad.
- **mode** – Whether to compute function values or residuals.

Returns Boolean indicating whether combination of *sensi_orders* and *mode* is supported

Return type flag

get_config () → *dict*

Get the configuration information of the objective function.

Return it as a dictionary.

get_fval (*x*: *numpy.ndarray*) → *float*

Get the function value at *x*.

get_grad (*x*: *numpy.ndarray*) → *numpy.ndarray*

Get the gradient at *x*.

get_hess (*x*: *numpy.ndarray*) → *numpy.ndarray*

Get the Hessian at *x*.

get_res (*x*: *numpy.ndarray*) → *numpy.ndarray*

Get the residuals at *x*.

get_sres (*x*: *numpy.ndarray*) → *numpy.ndarray*

Get the residual sensitivities at *x*.

property has_fun

Check whether function is defined.

property has_grad

Check whether gradient is defined.

property has_hess

Check whether Hessian is defined.

property has_hessp

property has_res

Check whether residuals are defined.

property has_sres

Check whether residual sensitivities are defined.

initialize ()

Initialize the objective function.

This function is used at the beginning of an analysis, e.g. optimization, and can e.g. reset the objective memory. By default does nothing.

static output_to_tuple (*sensi_orders*: *Tuple[int, ...]*, *mode*: *str*, ***kwargs*: *Union[float, numpy.ndarray]*) → *Tuple*

Return values as requested by the caller.

Usually only a subset of outputs is demanded. One output is returned as-is, more than one output are returned as a tuple in order (fval, grad, hess).

update_from_problem (*dim_full*: *int*, *x_free_indices*: *Sequence[int]*, *x_fixed_indices*: *Sequence[int]*, *x_fixed_vals*: *Sequence[float]*)

Handle fixed parameters.

Later, the objective will be given parameter vectors *x* of dimension *dim*, which have to be filled up with fixed parameter values to form a vector of dimension *dim_full* >= *dim*. This vector is then used to compute function value and derivatives. The derivatives must later be reduced again to dimension *dim*.

This is so as to make the fixing of parameters transparent to the caller.

The methods *preprocess*, *postprocess* are overwritten for the above functionality, respectively.

Parameters

- **dim_full** – Dimension of the full vector including fixed parameters.
- **x_free_indices** – Vector containing the indices (zero-based) of free parameters (complimentary to *x_fixed_indices*).
- **x_fixed_indices** – Vector containing the indices (zero-based) of parameter components that are not to be optimized.
- **x_fixed_vals** – Vector of the same length as *x_fixed_indices*, containing the values of the fixed parameters.

property x_names

Parameter names.

class `pypesto.OptimizeResult`

Bases: `object`

Result of the `pypesto.optimize.minimize()` function.

__init__ ()

Initialize self. See `help(type(self))` for accurate signature.

append (*optimizer_result*: `optimize.OptimizerResult`)

Append an optimizer result to the result object.

Parameters optimizer_result – The result of one (local) optimizer run.

as_dataframe (*keys=None*) → `pandas.core.frame.DataFrame`

Get as pandas DataFrame.

If *keys* is a list, return only the specified values, otherwise all.

as_list (*keys=None*) → *Sequence*

Get as list.

If *keys* is a list, return only the specified values.

Parameters keys (*list(str)*, *optional*) – Labels of the field to extract.

get_for_key (*key*) → *list*

Extract the list of values for the specified key as a list.

sort ()

Sort the optimizer results by function value *fval* (ascending).

```
class pypesto.OptimizerHistory (history: pypesto.objective.history.History, x0: numpy.ndarray,  
                                generate_from_history: bool = False)
```

Bases: `object`

Objective call history.

Container around a History object, which keeps track of optimal values.

fval0, fval_min

Initial and best function value found.

chi20, chi2_min

Initial and best chi2 value found.

x0, x_min

Initial and best parameters found.

grad_min

gradient for best parameters

hess_min

hessian (approximation) for best parameters

res_min

residuals for best parameters

sres_min

residual sensitivities for best parameters

Parameters

- **history** – History object to attach to this container. This history object implements the storage of the actual history.
- **x0** – Initial values for optimization
- **generate_from_history** – If set to true, this function will try to fill attributes of this function based on the provided history

```
__init__ (history: pypesto.objective.history.History, x0: numpy.ndarray, generate_from_history: bool  
          = False) → None
```

Initialize self. See `help(type(self))` for accurate signature.

```
extract_from_history (var, ix)
```

Get value of `var` at iteration `ix`.

```
finalize ()
```

Finalize history.

```
update (x: numpy.ndarray, sensi_orders: Tuple[int], mode: str, result: Dict[str, Union[float,  
                                         numpy.ndarray]]) → None
```

Update history and best found value.

```
class pypesto.Problem(objective: pypesto.objective.base.ObjectiveBase, lb: Union[numpy.ndarray,
List[float]], ub: Union[numpy.ndarray, List[float]], dim_full: Optional[int]
= None, x_fixed_indices: Optional[Union[Iterable[SupportsInt], Support-
sInt]] = None, x_fixed_vals: Optional[Union[Iterable[SupportsFloat],
SupportsFloat]] = None, x_guesses: Optional[Iterable[float]] =
None, startpoint_method: Optional[Callable] = None, x_names: Op-
tional[Iterable[str]] = None, x_scales: Optional[Iterable[str]] = None,
x_priors_defs: Optional[pypesto.objective.priors.NegLogPriors] = None,
lb_init: Optional[Union[numpy.ndarray, List[float]]] = None, ub_init:
Optional[Union[numpy.ndarray, List[float]]] = None, copy_objective: bool
= True)
```

Bases: `object`

The problem formulation.

A problem specifies the objective function, boundaries and constraints, parameter guesses as well as the parameters which are to be optimized.

Parameters

- **objective** – The objective function for minimization. Note that a shallow copy is created.
- **lb** – The lower and upper bounds for optimization. For unbounded directions set to $+\text{inf}$.
- **ub** – The lower and upper bounds for optimization. For unbounded directions set to $+\text{inf}$.
- **lb_init** – The lower and upper bounds for initialization, typically for defining search start points. If not set, set to lb, ub.
- **ub_init** – The lower and upper bounds for initialization, typically for defining search start points. If not set, set to lb, ub.
- **dim_full** – The full dimension of the problem, including fixed parameters.
- **x_fixed_indices** – Vector containing the indices (zero-based) of parameter components that are not to be optimized.
- **x_fixed_vals** – Vector of the same length as `x_fixed_indices`, containing the values of the fixed parameters.
- **x_guesses** – Guesses for the parameter values, shape (g, dim), where g denotes the number of guesses. These are used as start points in the optimization.
- **startpoint_method** – Callable. `startpoint_method(n_starts)` returns a `n_starts` x `n_free_indices` array of initial values for the optimization.
- **x_names** – Parameter names that can be optionally used e.g. in visualizations. If `objective.get_x_names()` is not None, those values are used, else the values specified here are used if not None, otherwise the variable names are set to `['x0', ..., 'x{dim_full}']`. The list must always be of length `dim_full`.
- **x_scales** – Parameter scales can be optionally given and are used e.g. in visualisation and prior generation. Currently the scales 'lin', 'log' and 'log10' are supported.
- **x_priors_defs** – Definitions of priors for parameters. Types of priors, and their required and optional parameters, are described in the *Prior* class.
- **copy_objective** – Whether to generate a deep copy of the objective function before potential modification the problem class performs on it.

Notes

On the fixing of parameter values:

The number of parameters `dim_full` the objective takes as input must be known, so it must be either lb a vector of that size, or `dim_full` specified as a parameter.

All vectors are mapped to the reduced space of dimension `dim` in `__init__`, regardless of whether they were in dimension `dim` or `dim_full` before. If the full representation is needed, the methods `get_full_vector()` and `get_full_matrix()` can be used.

__init__ (*objective: pypesto.objective.base.ObjectiveBase*, *lb: Union[numpy.ndarray, List[float]]*, *ub: Union[numpy.ndarray, List[float]]*, *dim_full: Optional[int] = None*, *x_fixed_indices: Optional[Union[Iterable[SupportsInt], SupportsInt]] = None*, *x_fixed_vals: Optional[Union[Iterable[SupportsFloat], SupportsFloat]] = None*, *x_guesses: Optional[Iterable[float]] = None*, *startpoint_method: Optional[Callable] = None*, *x_names: Optional[Iterable[str]] = None*, *x_scales: Optional[Iterable[str]] = None*, *x_priors_defs: Optional[pypesto.objective.priors.NegLogPriors] = None*, *lb_init: Optional[Union[numpy.ndarray, List[float]]] = None*, *ub_init: Optional[Union[numpy.ndarray, List[float]]] = None*, *copy_objective: bool = True*)
Initialize self. See help(type(self)) for accurate signature.

property dim

Return dimension only considering non fixed parameters.

fix_parameters (*parameter_indices: Union[Iterable[SupportsInt], SupportsInt]*, *parameter_vals: Union[Iterable[SupportsFloat], SupportsFloat]*) → *None*
Fix specified parameters to specified values.

full_index_to_free_index (*full_index: int*)
Calculate index in reduced vector from index in full vector.

Parameters *full_index* (*The index in the full vector.*)–

Returns *free_index*

Return type *The index in the free vector.*

get_full_matrix (*x: Optional[numpy.ndarray]*) → *Optional[numpy.ndarray]*
Map matrix from `dim` to `dim_full`. Usually used for hessian.

Parameters *x* (*array_like, shape=(dim, dim)*)– *The matrix in dimension dim.*

get_full_vector (*x: Optional[numpy.ndarray]*, *x_fixed_vals: Optional[Iterable[float]] = None*) → *Optional[numpy.ndarray]*
Map vector from `dim` to `dim_full`. Usually used for `x`, `grad`.

Parameters

- *x* (*array_like, shape=(dim,)*)– *The vector in dimension dim.*
- *x_fixed_vals* (*array_like, ndim=1, optional*)– *The values to be used for the fixed indices. If None, then nans are inserted. Usually, None will be used for grad and problem.x_fixed_vals for x.*

get_reduced_matrix (*x_full: Optional[numpy.ndarray]*) → *Optional[numpy.ndarray]*
Map matrix from `dim_full` to `dim`, i.e. delete fixed indices.

Parameters *x_full* (*array_like, ndim=2*)– *The matrix in dimension dim_full.*

get_reduced_vector (*x_full: Optional[numpy.ndarray]*, *x_indices: Optional[List[int]] = None*) → *Optional[numpy.ndarray]*
Keep only those elements, which indices are specified in `x_indices`.

If `x_indices` is not provided, delete fixed indices.

Parameters

- `x_full` (*array_like, ndim=1*) – The vector in dimension `dim_full`.
- `x_indices` – indices of `x_full` that should remain

`property lb`

Return lower bounds of free parameters.

`property lb_init`

Return initial lower bounds of free parameters.

`normalize()` → `None`

Process vectors.

Reduce all vectors to dimension `dim` and have the objective accept vectors of dimension `dim`.

`print_parameter_summary()` → `None`

Print a summary of parameters.

Include what parameters are being optimized and parameter boundaries.

`set_x_guesses(x_guesses: Iterable[float])`

Set the `x_guesses` of a problem.

Parameters `x_guesses` –

`property ub`

Return upper bounds of free parameters.

`property ub_init`

Return initial upper bounds of free parameters.

`unfix_parameters(parameter_indices: Union[Iterable[SupportsInt], SupportsInt])` → `None`

Free specified parameters.

`property x_free_indices`

Return non fixed parameters.

`property x_guesses`

Return guesses of the free parameter values.

`class pypesto.ProfileResult`

Bases: `object`

Result of the `profile()` function.

It holds a list of profile lists. Each profile list consists of a list of `ProfilerResult` objects, one for each parameter.

`__init__()`

Initialize self. See `help(type(self))` for accurate signature.

`append_empty_profile_list()` → `int`

Append an empty profile list to the list of profile lists.

Returns The index of the created profile list.

Return type `index`

`append_profiler_result(profiler_result: profile.ProfilerResult = None, profile_list: int = None)` → `None`

Append the profiler result to the profile list.

Parameters

- **profiler_result** – The result of one profiler run for a parameter, or None if to be left empty.
- **profile_list** – Index specifying the profile list to which we want to append. Defaults to the last list.

get_profiler_result (*i_par*: *int*, *profile_list*: *Optional[int]* = *None*)

Get the profiler result at parameter index *i_par* of *profile_list*.

Parameters

- **i_par** – Integer specifying the profile index.
- **profile_list** – Index specifying the profile list. Defaults to the last list.

set_profiler_result (*profiler_result*: *profile.ProfilerResult*, *i_par*: *int*, *profile_list*: *int* = *None*)
→ *None*

Write a profiler result to the result object.

Parameters

- **profiler_result** – The result of one (local) profiler run.
- **i_par** – Integer specifying the parameter index where to put *profiler_result*.
- **profile_list** – Index specifying the profile list. Defaults to the last list.

class *pypesto.Result* (*problem*=*None*)

Bases: *object*

Universal result object for pypesto.

The algorithms like optimize, profile, sample fill different parts of it.

problem

The problem underlying the results.

Type *pypesto.Problem*

optimize_result

The results of the optimizer runs.

profile_result

The results of the profiler run.

sample_result

The results of the sampler run.

__init__ (*problem*=*None*)

Initialize self. See help(type(self)) for accurate signature.

class *pypesto.SampleResult*

Bases: *object*

Result of the sample() function.

__init__ ()

Initialize self. See help(type(self)) for accurate signature.

4.2 Objective

class `pypesto.objective.AggregatedObjective` (*objectives*: *Sequence*[`pypesto.objective.base.ObjectiveBase`], *x_names*: *Optional*[*Sequence*[*str*]] = *None*)

Bases: `pypesto.objective.base.ObjectiveBase`

Aggregates multiple objectives into one objective.

__init__ (*objectives*: *Sequence*[`pypesto.objective.base.ObjectiveBase`], *x_names*: *Optional*[*Sequence*[*str*]] = *None*)
Initialize objective.

Parameters

- **objectives** – Sequence of `pypesto.ObjectiveBase` instances
- **x_names** – Sequence of names of the (optimized) parameters. (Details see documentation of `x_names` in `pypesto.ObjectiveBase`)

call_unprocessed (*x*: *numpy.ndarray*, *sensi_orders*: *Tuple*[*int*, ...], *mode*: *str*, ***kwargs*) → *Dict*[*str*, *Union*[*float*, *numpy.ndarray*, *Dict*]]
See *ObjectiveBase* for more documentation.

Main method to overwrite from the base class. It handles and delegates the actual objective evaluation.

check_mode (*mode*: *str*) → *bool*
See *ObjectiveBase* documentation.

check_sensi_orders (*sensi_orders*: *Tuple*[*int*, ...], *mode*: *str*) → *bool*
See *ObjectiveBase* documentation.

get_config() → *dict*
Return basic information of the objective configuration.

initialize()
See *ObjectiveBase* documentation.

class `pypesto.objective.AmiciCalculator`

Bases: `object`

Class to perform the AMICI call and obtain objective function values.

__call__ (*x_dct*: *Dict*, *sensi_order*: *int*, *mode*: *str*, *amici_model*: *Union*[*amici.Model*, *amici.ModelPtr*], *amici_solver*: *Union*[*amici.Solver*, *amici.SolverPtr*], *edatas*: *List*[*amici.ExpData*], *n_threads*: *int*, *x_ids*: *Sequence*[*str*], *parameter_mapping*: *ParameterMapping*, *fin_for_hess*: *bool*)
Perform the actual AMICI call.

Called within the `AmiciObjective.__call__()` method.

Parameters

- **x_dct** – Parameters for which to compute function value and derivatives.
- **sensi_order** – Maximum sensitivity order.
- **mode** – Call mode (function value or residual based).
- **amici_model** – The AMICI model.
- **amici_solver** – The AMICI solver.
- **edatas** – The experimental data.

- **n_threads** – Number of threads for AMICI call.
- **x_ids** – Ids of optimization parameters.
- **parameter_mapping** – Mapping of optimization to simulation parameters.
- **fim_for_hess** – Whether to use the FIM (if available) instead of the Hessian (if requested).

__init__ ()
Initialize self. See help(type(self)) for accurate signature.

initialize ()
Initialize the calculator. Default: Do nothing.

class `pypesto.objective.AmiciObjectBuilder`

Bases: `abc.ABC`

Allows to build AMICI model, solver, and edatas.

This class is useful for pickling an `pypesto.AmiciObjective`, which is required in some parallelization schemes. Therefore, this class itself must be picklable.

abstract **create_edatas** (*model*: `Union[amici.Model, amici.ModelPtr]`) → `Sequence[amici.ExpData]`
Create AMICI experimental data.

abstract **create_model** () → `Union[amici.Model, amici.ModelPtr]`
Create an AMICI model.

abstract **create_solver** (*model*: `Union[amici.Model, amici.ModelPtr]`) → `Union[amici.Solver, amici.SolverPtr]`
Create an AMICI solver.

class `pypesto.objective.AmiciObjective` (*amici_model*: `Union[amici.Model, amici.ModelPtr]`, *amici_solver*: `Union[amici.Solver, amici.SolverPtr]`, *edatas*: `Union[Sequence[amici.ExpData], amici.ExpData]`, *max_sensi_order*: `Optional[int] = None`, *x_ids*: `Optional[Sequence[str]] = None`, *x_names*: `Optional[Sequence[str]] = None`, *parameter_mapping*: `Optional[ParameterMapping] = None`, *guess_steadystate*: `Optional[bool] = None`, *n_threads*: `Optional[int] = 1`, *fim_for_hess*: `Optional[bool] = True`, *amici_object_builder*: `Optional[pypesto.objective.amici.AmiciObjectBuilder] = None`, *calculator*: `Optional[pypesto.objective.amici_calculator.AmiciCalculator] = None`)

Bases: `pypesto.objective.base.ObjectiveBase`

Allows to create an objective directly from an amici model.

__init__ (*amici_model*: `Union[amici.Model, amici.ModelPtr]`, *amici_solver*: `Union[amici.Solver, amici.SolverPtr]`, *edatas*: `Union[Sequence[amici.ExpData], amici.ExpData]`, *max_sensi_order*: `Optional[int] = None`, *x_ids*: `Optional[Sequence[str]] = None`, *x_names*: `Optional[Sequence[str]] = None`, *parameter_mapping*: `Optional[ParameterMapping] = None`, *guess_steadystate*: `Optional[bool] = None`, *n_threads*: `Optional[int] = 1`, *fim_for_hess*: `Optional[bool] = True`, *amici_object_builder*: `Optional[pypesto.objective.amici.AmiciObjectBuilder] = None`, *calculator*: `Optional[pypesto.objective.amici_calculator.AmiciCalculator] = None`)
Initialize objective.

Parameters

- **amici_model** – The amici model.
- **amici_solver** – The solver to use for the numeric integration of the model.
- **edatas** – The experimental data. If a list is passed, its entries correspond to multiple experimental conditions.
- **max_sensi_order** – Maximum sensitivity order supported by the model. Defaults to 2 if the model was compiled with o2mode, otherwise 1.
- **x_ids** – Ids of optimization parameters. In the simplest case, this will be the AMICI model parameters (default).
- **x_names** – Names of optimization parameters.
- **parameter_mapping** – Mapping of optimization parameters to model parameters. Format as created by *amici.petab_objective.create_parameter_mapping*. The default is just to assume that optimization and simulation parameters coincide.
- **guess_steadystate** – Whether to guess steadystates based on previous steadystates and respective derivatives. This option may lead to unexpected results for models with conservation laws and should accordingly be deactivated for those models.
- **n_threads** – Number of threads that are used for parallelization over experimental conditions. If amici was not installed with openMP support this option will have no effect.
- **fim_for_hess** – Whether to use the FIM whenever the Hessian is requested. This only applies with forward sensitivities. With adjoint sensitivities, the true Hessian will be used, if available. FIM or Hessian will only be exposed if *max_sensi_order* > 1.
- **amici_object_builder** – AMICI object builder. Allows recreating the objective for pickling, required in some parallelization schemes.
- **calculator** – Performs the actual calculation of the function values and derivatives.

apply_custom_timepoints () → *None*

Apply custom timepoints, if applicable.

See the *set_custom_timepoints* method for more information.

apply_steadystate_guess (*condition_ix: int, x_dct: Dict*) → *None*

Apply steady state guess to *edatas[condition_ix].x0*.

Use the stored steadystate as well as the respective sensitivity (if available) and parameter value to approximate the steadystate at the current parameters using a zeroth or first order taylor approximation: $x_{ss}(x') = x_{ss}(x) [+ dx_{ss}/dx(x)*(x'-x)]$

call_unprocessed (*x: numpy.ndarray, sensi_orders: Tuple[int, ...], mode: str, edatas: Sequence[amici.ExpData] = None, parameter_mapping: ParameterMapping = None*)

Call objective function without pre- or post-processing and formatting.

Returns A dict containing the results.

Return type result

check_gradients_match_finite_differences (*x: Optional[numpy.ndarray] = None, *args, **kwargs*) → *bool*

Check if gradients match finite differences (FDs).

Parameters *x* (The parameters for which to evaluate the gradient.) –

Returns Indicates whether gradients match (True) FDs or not (False)

Return type `bool`

check_mode (*mode: str*) → `bool`

See *ObjectiveBase* documentation.

check_sensi_orders (*sensi_orders: Tuple[int, ...]*, *mode: str*) → `bool`

See *ObjectiveBase* documentation.

get_config () → `dict`

Return basic information of the objective configuration.

initialize ()

See *ObjectiveBase* documentation.

par_arr_to_dct (*x: Sequence[float]*) → `Dict[str, float]`

Create dict from parameter vector.

reset_steadystate_guesses () → `None`

Reset all steadystate guess data.

set_custom_timepoints (*timepoints: Optional[Sequence[Sequence[Union[float, int]]]] = None*,
timepoints_global: Optional[Sequence[Union[float, int]]] = None) →
`pypesto.objective.amici.AmiciObjective`

Create a copy of this objective that is evaluated at custom timepoints.

The intended use is to aid in predictions at unmeasured timepoints.

Parameters

- **timepoints** – The outer sequence should contain a sequence of timepoints for each experimental condition.
- **timepoints_global** – A sequence of timepoints that will be used for all experimental conditions.

Returns

Return type The customized copy of this objective.

store_steadystate_guess (*condition_ix: int*, *x_dct: Dict*, *rdata: amici.ReturnData*) → `None`

Store condition parameter, steadystate and steadystate sensitivity.

Stored in `steadystate_guesses` if steadystate guesses are enabled for this condition.

```
class pypesto.objective.CsvHistory (file: str, x_names: Optional[Sequence[str]] = None, options: Optional[Union[pypesto.objective.history.HistoryOptions, Dict]] = None, load_from_file: bool = False)
```

Bases: `pypesto.objective.history.History`

Stores a representation of the history in a CSV file.

Parameters

- **file** – CSV file name.
- **x_names** – Parameter names.
- **options** – History options.
- **load_from_file** – If True, history will be initialized from data in the specified file

```
__init__ (file: str, x_names: Optional[Sequence[str]] = None, options: Optional[Union[pypesto.objective.history.HistoryOptions, Dict]] = None, load_from_file: bool = False)
```

Initialize self. See `help(type(self))` for accurate signature.

finalize()

Finalize history. Called after a run.

get_chi2_trace (*ix: Optional[Union[Sequence[int], int]] = None, trim: bool = False*) → Union[Sequence[Union[float, numpy.ndarray, np.nan]], float, numpy.ndarray, np.nan]

Chi2 values.

Takes as parameter an index or indices and returns corresponding trace values. If only a single value is requested, the list is flattened.

get_fval_trace (*ix: Optional[Union[Sequence[int], int]] = None, trim: bool = False*) → Union[Sequence[Union[float, numpy.ndarray, np.nan]], float, numpy.ndarray, np.nan]

Return function values.

Takes as parameter an index or indices and returns corresponding trace values. If only a single value is requested, the list is flattened.

get_grad_trace (*ix: Optional[Union[Sequence[int], int]] = None, trim: bool = False*) → Union[Sequence[Union[float, numpy.ndarray, np.nan]], float, numpy.ndarray, np.nan]

Return gradients.

Takes as parameter an index or indices and returns corresponding trace values. If only a single value is requested, the list is flattened.

get_hess_trace (*ix: Optional[Union[Sequence[int], int]] = None, trim: bool = False*) → Union[Sequence[Union[float, numpy.ndarray, np.nan]], float, numpy.ndarray, np.nan]

Return Hessians.

Takes as parameter an index or indices and returns corresponding trace values. If only a single value is requested, the list is flattened.

get_res_trace (*ix: Optional[Union[Sequence[int], int]] = None, trim: bool = False*) → Union[Sequence[Union[float, numpy.ndarray, np.nan]], float, numpy.ndarray, np.nan]

Residuals.

Takes as parameter an index or indices and returns corresponding trace values. If only a single value is requested, the list is flattened.

get_schi2_trace (*ix: Optional[Union[Sequence[int], int]] = None, trim: bool = False*) → Union[Sequence[Union[float, numpy.ndarray, np.nan]], float, numpy.ndarray, np.nan]

Chi2 sensitivities.

Takes as parameter an index or indices and returns corresponding trace values. If only a single value is requested, the list is flattened.

get_sres_trace (*ix: Optional[Union[Sequence[int], int]] = None, trim: bool = False*) → Union[Sequence[Union[float, numpy.ndarray, np.nan]], float, numpy.ndarray, np.nan]

Residual sensitivities.

Takes as parameter an index or indices and returns corresponding trace values. If only a single value is requested, the list is flattened.

get_time_trace (*ix: Optional[Union[Sequence[int], int]] = None, trim: bool = False*) → Union[Sequence[Union[float, numpy.ndarray, np.nan]], float, numpy.ndarray, np.nan]

Cumulative execution times.

Takes as parameter an index or indices and returns corresponding trace values. If only a single value is requested, the list is flattened.

```
get_x_trace (ix: Optional[Union[Sequence[int], int]] = None, trim: bool = False) →  
Union[Sequence[Union[float, numpy.ndarray, np.nan]], float, numpy.ndarray, np.nan]  
Return parameters.
```

Takes as parameter an index or indices and returns corresponding trace values. If only a single value is requested, the list is flattened.

```
update (x: numpy.ndarray, sensi_orders: Tuple[int, ...], mode: str, result: Dict[str, Union[float,  
numpy.ndarray]]) → None  
See History docstring.
```

```
class pypesto.objective.FD (obj: pypesto.objective.base.ObjectiveBase, grad: Op-  
tional[bool] = None, hess: Optional[bool] = None, sres:  
Optional[bool] = None, hess_via_fval: bool = True,  
delta_fun: Union[pypesto.objective.finite_difference.FDDelta,  
numpy.ndarray, float, str] = 1e-06, delta_grad:  
Union[pypesto.objective.finite_difference.FDDelta,  
numpy.ndarray, float, str] = 1e-06, delta_res:  
Union[pypesto.objective.finite_difference.FDDelta,  
numpy.ndarray, str] = 1e-06, method: str = 'central', x_names:  
Optional[List[str]] = None)
```

Bases: `pypesto.objective.base.ObjectiveBase`

Finite differences (FDs) for derivatives.

Given an objective that gives function values and/or residuals, this class allows to flexibly obtain all derivatives calculated via FDs.

For the parameters `grad`, `hess`, `sres`, a value of `None` means that the objective derivative is used if available, otherwise resorting to FDs. `True` means that FDs are used in any case, `False` means that the derivative is not exported.

Note that the step sizes should be carefully chosen. They should be small enough to provide an accurate linear approximation, but large enough to be robust against numerical inaccuracies, in particular if the objective relies on numerical approximations, such as an ODE.

Parameters

- **grad** (*Optional[bool]*) – Derivative method for the gradient (see above).
- **hess** (*Optional[bool]*) – Derivative method for the Hessian (see above).
- **sres** (*Optional[bool]*) – Derivative method for the residual sensitivities (see above).
- **hess_via_fval** (*bool*) – If the Hessian is to be calculated via finite differences: whether to employ 2nd order FDs via fval even if the objective can provide a gradient.
- **delta_fun** (*pypesto.objective.finite_difference.FDDelta*) – FD step sizes for function values. Can be either a float, or a `np.ndarray` of shape `(n_par,)` for different step sizes for different coordinates.
- **delta_grad** (*pypesto.objective.finite_difference.FDDelta*) – FD step sizes for gradients, if the Hessian is calculated via 1st order sensitivities from the gradients. Similar to `delta_fun`.
- **delta_res** (*pypesto.objective.finite_difference.FDDelta*) – FD step sizes for residuals. Similar to `delta_fun`.

- **method** (*str*) – Method to calculate FDs. Can be any of *FD.METHODS*: central, forward or backward differences. The latter two require only roughly half as many function evaluations, are however less accurate than central ($O(x)$ vs $O(x^{**2})$).
- **x_names** – Parameter names that can be optionally used in, e.g., history or gradient checks.

Examples

Define residuals and objective function, and obtain all derivatives via FDs:

```
>>> from pypesto import Objective, FD
>>> import numpy as np
>>> x_obs = np.array([11, 12, 13])
>>> res = lambda x: x - x_obs
>>> fun = lambda x: 0.5 * sum(res(x)**2)
>>> obj = FD(Objective(fun=fun, res=res))
```

BACKWARD = 'backward'

CENTRAL = 'central'

FORWARD = 'forward'

METHODS = ['central', 'forward', 'backward']

__init__ (*obj*: *pypesto.objective.base.ObjectiveBase*, *grad*: *Optional[bool]* = None, *hess*: *Optional[bool]* = None, *sres*: *Optional[bool]* = None, *hess_via_fval*: *bool* = True, *delta_fun*: *Union[pypesto.objective.finite_difference.FDDelta, numpy.ndarray, float, str]* = 1e-06, *delta_grad*: *Union[pypesto.objective.finite_difference.FDDelta, numpy.ndarray, float, str]* = 1e-06, *delta_res*: *Union[pypesto.objective.finite_difference.FDDelta, float, numpy.ndarray, str]* = 1e-06, *method*: *str* = 'central', *x_names*: *Optional[List[str]]* = None)
Initialize self. See help(type(self)) for accurate signature.

call_unprocessed (*x*: *numpy.ndarray*, *sensi_orders*: *Tuple[int, ...]*, *mode*: *str*, ***kwargs*) → *Dict[str, Union[float, numpy.ndarray, Dict]]*
See *ObjectiveBase* for more documentation.

Main method to overwrite from the base class. It handles and delegates the actual objective evaluation.

delta_fun: *pypesto.objective.finite_difference.FDDelta*

delta_grad: *pypesto.objective.finite_difference.FDDelta*

delta_res: *pypesto.objective.finite_difference.FDDelta*

grad: *Optional[bool]*

property has_fun

Check whether function is defined.

property has_grad

Check whether gradient is defined.

property has_hess

Check whether Hessian is defined.

property has_res

Check whether residuals are defined.

property has_sres

Check whether residual sensitivities are defined.

hess: *Optional[bool]*

```
hess_via_fval: bool
method: str
obj: pypesto.objective.base.ObjectiveBase
sres: Optional[bool]
class pypesto.objective.FDDelta(delta: Optional[Union[numpy.ndarray, float]] = None,
                                test_deltas: Optional[numpy.ndarray] = None,
                                update_condition: str = 'constant', max_distance: float =
                                0.5, max_steps: int = 30)
```

Bases: `object`

Finite difference step size with automatic updating.

Reference implementation: <https://github.com/ICB-DCM/PESTO/blob/master/private/getStepSizeFD.m>

Parameters

- **delta** (*Optional[Union[numpy.ndarray, float]]*) – (Initial) step size, either a float, or a vector of size (n_par,). If not None, this is used as initial step size.
- **test_deltas** (*numpy.ndarray*) – Step sizes to try out in step size selection. If None, a range [1e-1, 1e-2, ..., 1e-8] is considered.
- **update_condition** (*str*) – A “good” step size may be a local property. Thus, this class allows updating the step size if certain criteria are met, in the `pypesto.objective.finite_difference.FDDelta.update()` function. `FDDelta.CONSTANT` means that the step size is only initially selected. `FDDelta.DISTANCE` means that the step size is updated if the current evaluation point is sufficiently far away from the last training point. `FDDelta.STEPS` means that the step size is updated *max_steps* evaluations after the last update.
- **max_distance** (*float*) – Coefficient on the distance between current and reference point beyond which to update, in the *FDDelta.DISTANCE* update condition.
- **max_steps** (*int*) – Number of steps after which to update in the *FDDelta.STEPS* update condition.

`CONSTANT = 'constant'`

`DISTANCE = 'distance'`

`STEPS = 'steps'`

`UPDATE_CONDITIONS = ['constant', 'distance', 'steps']`

```
__init__(delta: Optional[Union[numpy.ndarray, float]] = None, test_deltas: Op-
tional[numpy.ndarray] = None, update_condition: str = 'constant', max_distance:
float = 0.5, max_steps: int = 30)
```

Initialize self. See `help(type(self))` for accurate signature.

delta: `Optional[Union[numpy.ndarray, float]]`

get () → `numpy.ndarray`
Get delta vector.

max_distance: `float`

max_steps: `int`

steps: `int`

test_deltas: `numpy.ndarray`

update (*x*: `numpy.ndarray`, *fval*: `Optional[Union[float, numpy.ndarray]]`, *fun*: `Callable`, *fd_method*: `str`) → `None`
 Update delta if update conditions are met.

Parameters

- **x** – Current parameter vector, shape (n_par,).
- **fval** – fun(x), to avoid re-evaluation. Scalar- or vector-valued.
- **fun** – Function whose 1st-order derivative to approximate. Scalar- or vector-valued.
- **fd_method** – FD method employed by `pypesto.objective.finite_difference.FD`, see there.

update_condition: `str`

x0: `Optional[numpy.ndarray]`

class `pypesto.objective.Hdf5History` (*id*: `str`, *file*: `str`, *options*: `Optional[Union[pypesto.objective.history.HistoryOptions, Dict]] = None`)

Bases: `pypesto.objective.history.History`

Stores a representation of the history in an HDF5 file.

Parameters

- **id** – Id of the history
- **file** – HDF5 file name.
- **options** – History options.

__init__ (*id*: `str`, *file*: `str`, *options*: `Optional[Union[pypesto.objective.history.HistoryOptions, Dict]] = None`)
 Initialize self. See help(type(self)) for accurate signature.

finalize ()
 See *History* docstring.

get_chi2_trace (*ix*: `Optional[Union[Sequence[int], int]] = None`, *trim*: `bool = False`) → `Union[Sequence[Union[float, numpy.ndarray, np.nan]], float, numpy.ndarray, np.nan]`
 Chi2 values.

Takes as parameter an index or indices and returns corresponding trace values. If only a single value is requested, the list is flattened.

get_fval_trace (*ix*: `Optional[Union[Sequence[int], int]] = None`, *trim*: `bool = False`) → `Union[Sequence[Union[float, numpy.ndarray, np.nan]], float, numpy.ndarray, np.nan]`
 Return function values.

Takes as parameter an index or indices and returns corresponding trace values. If only a single value is requested, the list is flattened.

get_grad_trace (*ix*: `Optional[Union[Sequence[int], int]] = None`, *trim*: `bool = False`) → `Union[Sequence[Union[float, numpy.ndarray, np.nan]], float, numpy.ndarray, np.nan]`
 Return gradients.

Takes as parameter an index or indices and returns corresponding trace values. If only a single value is requested, the list is flattened.

get_hess_trace (*ix: Optional[Union[Sequence[int], int]] = None, trim: bool = False*) → Union[Sequence[Union[float, numpy.ndarray, np.nan]], float, numpy.ndarray, np.nan]

Return Hessians.

Takes as parameter an index or indices and returns corresponding trace values. If only a single value is requested, the list is flattened.

get_history_directory ()

Return filepath.

get_res_trace (*ix: Optional[Union[Sequence[int], int]] = None, trim: bool = False*) → Union[Sequence[Union[float, numpy.ndarray, np.nan]], float, numpy.ndarray, np.nan]

Residuals.

Takes as parameter an index or indices and returns corresponding trace values. If only a single value is requested, the list is flattened.

get_schi2_trace (*ix: Optional[Union[Sequence[int], int]] = None, trim: bool = False*) → Union[Sequence[Union[float, numpy.ndarray, np.nan]], float, numpy.ndarray, np.nan]

Chi2 sensitivities.

Takes as parameter an index or indices and returns corresponding trace values. If only a single value is requested, the list is flattened.

get_sres_trace (*ix: Optional[Union[Sequence[int], int]] = None, trim: bool = False*) → Union[Sequence[Union[float, numpy.ndarray, np.nan]], float, numpy.ndarray, np.nan]

Residual sensitivities.

Takes as parameter an index or indices and returns corresponding trace values. If only a single value is requested, the list is flattened.

get_time_trace (*ix: Optional[Union[Sequence[int], int]] = None, trim: bool = False*) → Union[Sequence[Union[float, numpy.ndarray, np.nan]], float, numpy.ndarray, np.nan]

Cumulative execution times.

Takes as parameter an index or indices and returns corresponding trace values. If only a single value is requested, the list is flattened.

get_x_trace (*ix: Optional[Union[Sequence[int], int]] = None, trim: bool = False*) → Union[Sequence[Union[float, numpy.ndarray, np.nan]], float, numpy.ndarray, np.nan]

Return parameters.

Takes as parameter an index or indices and returns corresponding trace values. If only a single value is requested, the list is flattened.

static load (*id: str, file: str*)

Load the History object from memory.

property n_fval

See *HistoryBase* docstring.

property n_grad

See *HistoryBase* docstring.

property n_hess

See *HistoryBase* docstring.

property n_res

See *HistoryBase* docstring.

property n_sres

See *HistoryBase* docstring.

property trace_save_iter

After how many iterations to store the trace.

update (*x*: *numpy.ndarray*, *sensi_orders*: *Tuple[int, ...]*, *mode*: *str*, *result*: *Dict[str, Union[float, numpy.ndarray]]*) → *None*

See *History* docstring.

class `pypesto.objective.History` (*options*: *Optional[Union[pypesto.objective.history.HistoryOptions, Dict]] = None*)

Bases: `pypesto.objective.history.HistoryBase`

Track number of function evaluations only, no trace.

Parameters *options* – History options.

__init__ (*options*: *Optional[Union[pypesto.objective.history.HistoryOptions, Dict]] = None*)

Initialize self. See `help(type(self))` for accurate signature.

finalize ()

See *HistoryBase* docstring.

property n_fval

See *HistoryBase* docstring.

property n_grad

See *HistoryBase* docstring.

property n_hess

See *HistoryBase* docstring.

property n_res

See *HistoryBase* docstring.

property n_sres

See *HistoryBase* docstring.

property start_time

See *HistoryBase* docstring.

update (*x*: *numpy.ndarray*, *sensi_orders*: *Tuple[int, ...]*, *mode*: *str*, *result*: *Dict[str, Union[float, numpy.ndarray]]*) → *None*

Update history after a function evaluation.

Parameters

- **x** – The parameter vector.
- **sensi_orders** – The sensitivity orders computed.
- **mode** – The objective function mode computed (function value or residuals).
- **result** – The objective function values for parameters *x*, sensitivities *sensi_orders* and mode *mode*.

class `pypesto.objective.HistoryBase`

Bases: `abc.ABC`

Abstract base class for history objects.

Can be used as a dummy history, but does not implement any history functionality.

finalize()

Finalize history. Called after a run.

get_chi2_trace (*ix*: *Optional[Union[Sequence[int], int]] = None*, *trim*: *bool = False*) →
Union[Sequence[float], float]

Chi2 values.

Takes as parameter an index or indices and returns corresponding trace values. If only a single value is requested, the list is flattened.

get_fval_trace (*ix*: *Optional[Union[Sequence[int], int]] = None*, *trim*: *bool = False*) →
Union[Sequence[float], float]

Return function values.

Takes as parameter an index or indices and returns corresponding trace values. If only a single value is requested, the list is flattened.

get_grad_trace (*ix*: *Optional[Union[int, Sequence[int]]] = None*, *trim*: *bool = False*) →
Union[Sequence[Union[numpy.ndarray, np.nan]], numpy.ndarray, np.nan]

Return gradients.

Takes as parameter an index or indices and returns corresponding trace values. If only a single value is requested, the list is flattened.

get_hess_trace (*ix*: *Optional[Union[int, Sequence[int]]] = None*, *trim*: *bool = False*) →
Union[Sequence[Union[numpy.ndarray, np.nan]], numpy.ndarray, np.nan]

Return Hessians.

Takes as parameter an index or indices and returns corresponding trace values. If only a single value is requested, the list is flattened.

get_res_trace (*ix*: *Optional[Union[int, Sequence[int]]] = None*, *trim*: *bool = False*) →
Union[Sequence[Union[numpy.ndarray, np.nan]], numpy.ndarray, np.nan]

Residuals.

Takes as parameter an index or indices and returns corresponding trace values. If only a single value is requested, the list is flattened.

get_schi2_trace (*ix*: *Optional[Union[int, Sequence[int]]] = None*, *trim*: *bool = False*) →
Union[Sequence[Union[numpy.ndarray, np.nan]], numpy.ndarray, np.nan]

Chi2 sensitivities.

Takes as parameter an index or indices and returns corresponding trace values. If only a single value is requested, the list is flattened.

get_sres_trace (*ix*: *Optional[Union[int, Sequence[int]]] = None*, *trim*: *bool = False*) →
Union[Sequence[Union[numpy.ndarray, np.nan]], numpy.ndarray, np.nan]

Residual sensitivities.

Takes as parameter an index or indices and returns corresponding trace values. If only a single value is requested, the list is flattened.

get_time_trace (*ix*: *Optional[Union[Sequence[int], int]] = None*, *trim*: *bool = False*) →
Union[Sequence[float], float]

Cumulative execution times.

Takes as parameter an index or indices and returns corresponding trace values. If only a single value is requested, the list is flattened.

get_trimmed_indices()

Get indices for a monotonically decreasing history.

get_x_trace (*ix*: *Optional[Union[Sequence[int], int]] = None*, *trim*: *bool = False*) → *Union[Sequence[numpy.ndarray], numpy.ndarray]*

Return parameters.

Takes as parameter an index or indices and returns corresponding trace values. If only a single value is requested, the list is flattened.

property n_fval

Return number of function evaluations.

property n_grad

Return number of gradient evaluations.

property n_hess

Return number of Hessian evaluations.

property n_res

Return number of residual evaluations.

property n_sres

Return number or residual sensitivity evaluations.

property start_time

Return start time.

update (*x*: *numpy.ndarray*, *sensi_orders*: *Tuple[int, ...]*, *mode*: *str*, *result*: *Dict[str, Union[float, numpy.ndarray]]*) → *None*

Update history after a function evaluation.

Parameters

- **x** – The parameter vector.
- **sensi_orders** – The sensitivity orders computed.
- **mode** – The objective function mode computed (function value or residuals).
- **result** – The objective function values for parameters *x*, sensitivities *sensi_orders* and mode *mode*.

```
class pypesto.objective.HistoryOptions (trace_record: bool = False, trace_record_grad:  
                                         bool = True, trace_record_hess: bool = True,  
                                         trace_record_res: bool = True, trace_record_sres:  
                                         bool = True, trace_record_chi2: bool = True,  
                                         trace_record_schi2: bool = True, trace_save_iter:  
                                         int = 10, storage_file: Optional[str] = None)
```

Bases: `dict`

Options for the objective that are used in optimization.

In addition implements a factory pattern to generate history objects.

Parameters

- **trace_record** – Flag indicating whether to record the trace of function calls. The `trace_record_*` flags only become effective if `trace_record` is `True`.
- **trace_record_grad** – Flag indicating whether to record the gradient in the trace.
- **trace_record_hess** – Flag indicating whether to record the Hessian in the trace.
- **trace_record_res** – Flag indicating whether to record the residual in the trace.
- **trace_record_sres** – Flag indicating whether to record the residual sensitivities in the trace.

- **trace_record_chi2** – Flag indicating whether to record the chi2 in the trace.
- **trace_record_schi2** – Flag indicating whether to record the chi2 sensitivities in the trace.
- **trace_save_iter** – After how many iterations to store the trace.
- **storage_file** – File to save the history to. Can be any of None, a “{filename}.csv”, or a “{filename}.hdf5” file. Depending on the values, the *create_history* method creates the appropriate object. Occurrences of “{id}” in the file name are replaced by the *id* upon creation of a history, if applicable.

__init__ (*trace_record: bool = False, trace_record_grad: bool = True, trace_record_hess: bool = True, trace_record_res: bool = True, trace_record_sres: bool = True, trace_record_chi2: bool = True, trace_record_schi2: bool = True, trace_save_iter: int = 10, storage_file: Optional[str] = None*)

Initialize self. See help(type(self)) for accurate signature.

static assert_instance (*maybe_options: Union[pypesto.objective.history.HistoryOptions, Dict]*) → pypesto.objective.history.HistoryOptions

Return a valid options object.

Parameters *maybe_options* (*HistoryOptions* or *dict*) –

create_history (*id: str, x_names: Sequence[str]*) → pypesto.objective.history.History

Create a *History* object; Factory method.

Parameters

- **id** – Identifier for the history.
- **x_names** – Parameter names.

class pypesto.objective.**MemoryHistory** (*options: Optional[Union[pypesto.objective.history.HistoryOptions, Dict]] = None*)

Bases: pypesto.objective.history.History

Class for optimization history stored in memory.

Track number of function evaluations and keeps an in-memory trace of function evaluations.

Parameters *options* – History options.

__init__ (*options: Optional[Union[pypesto.objective.history.HistoryOptions, Dict]] = None*)

Initialize self. See help(type(self)) for accurate signature.

get_chi2_trace (*ix: Optional[Union[Sequence[int], int]] = None, trim: bool = False*) → Union[Sequence[Union[float, numpy.ndarray, np.nan]], float, numpy.ndarray, np.nan]

Chi2 values.

Takes as parameter an index or indices and returns corresponding trace values. If only a single value is requested, the list is flattened.

get_fval_trace (*ix: Optional[Union[Sequence[int], int]] = None, trim: bool = False*) → Union[Sequence[Union[float, numpy.ndarray, np.nan]], float, numpy.ndarray, np.nan]

Return function values.

Takes as parameter an index or indices and returns corresponding trace values. If only a single value is requested, the list is flattened.

get_grad_trace (*ix*: *Optional[Union[Sequence[int], int]] = None*, *trim*: *bool = False*) → *Union[Sequence[Union[float, numpy.ndarray, np.nan]], float, numpy.ndarray, np.nan]*

Return gradients.

Takes as parameter an index or indices and returns corresponding trace values. If only a single value is requested, the list is flattened.

get_hess_trace (*ix*: *Optional[Union[Sequence[int], int]] = None*, *trim*: *bool = False*) → *Union[Sequence[Union[float, numpy.ndarray, np.nan]], float, numpy.ndarray, np.nan]*

Return Hessians.

Takes as parameter an index or indices and returns corresponding trace values. If only a single value is requested, the list is flattened.

get_res_trace (*ix*: *Optional[Union[Sequence[int], int]] = None*, *trim*: *bool = False*) → *Union[Sequence[Union[float, numpy.ndarray, np.nan]], float, numpy.ndarray, np.nan]*

Residuals.

Takes as parameter an index or indices and returns corresponding trace values. If only a single value is requested, the list is flattened.

get_schi2_trace (*ix*: *Optional[Union[Sequence[int], int]] = None*, *trim*: *bool = False*) → *Union[Sequence[Union[float, numpy.ndarray, np.nan]], float, numpy.ndarray, np.nan]*

Chi2 sensitivities.

Takes as parameter an index or indices and returns corresponding trace values. If only a single value is requested, the list is flattened.

get_sres_trace (*ix*: *Optional[Union[Sequence[int], int]] = None*, *trim*: *bool = False*) → *Union[Sequence[Union[float, numpy.ndarray, np.nan]], float, numpy.ndarray, np.nan]*

Residual sensitivities.

Takes as parameter an index or indices and returns corresponding trace values. If only a single value is requested, the list is flattened.

get_time_trace (*ix*: *Optional[Union[Sequence[int], int]] = None*, *trim*: *bool = False*) → *Union[Sequence[Union[float, numpy.ndarray, np.nan]], float, numpy.ndarray, np.nan]*

Cumulative execution times.

Takes as parameter an index or indices and returns corresponding trace values. If only a single value is requested, the list is flattened.

get_x_trace (*ix*: *Optional[Union[Sequence[int], int]] = None*, *trim*: *bool = False*) → *Union[Sequence[Union[float, numpy.ndarray, np.nan]], float, numpy.ndarray, np.nan]*

Return parameters.

Takes as parameter an index or indices and returns corresponding trace values. If only a single value is requested, the list is flattened.

update (*x*: *numpy.ndarray*, *sensi_orders*: *Tuple[int, ...]*, *mode*: *str*, *result*: *Dict[str, Union[float, numpy.ndarray]]*) → *None*

See *History* docstring.

class `pypesto.objective.NegLogParameterPriors` (*prior_list*: *List[Dict]*, *x_names*: *Optional[Sequence[str]] = None*)

Bases: `pypesto.objective.base.ObjectiveBase`

Implements Negative Log Priors on Parameters.

Contains a list of prior dictionaries for the individual parameters of the format

```
{'index': [int], 'density_fun': [Callable], 'density_dx': [Callable], 'density_ddx': [Callable]}
```

A prior instance can be added to e.g. an objective, that gives the likelihood, by an `AggregatedObjective`.

Notes

All callables should correspond to log-densities. That is, they return log-densities and their corresponding derivatives. Internally, values are multiplied by -1, since pyPESTO expects the Objective function to be of a negative log-density type.

__init__ (*prior_list*: List[Dict], *x_names*: Optional[Sequence[str]] = None)
Initialize.

Parameters

- **prior_list** – List of dicts containing the individual parameter priors. Format see above.
- **x_names** – Sequence of parameter names (optional).

```
call_unprocessed(x: numpy.ndarray, sensi_orders: Tuple[int, ...], mode: str) → Dict[str,  
Union[float, numpy.ndarray, Dict]]
```

Call objective function without pre- or post-processing and formatting.

Returns A dict containing the results.

Return type result

check_mode (*mode*) → bool
See *ObjectiveBase* documentation.

check_sensi_orders (*sensi_orders*: *Tuple*[*int*, ...], *mode*: *str*) → *bool*
See *ObjectiveBase* documentation.

gradient_neg_log_density(x)
Evaluate the gradient of the negative log-density at x .

hessian_neg_log_density(*x*)
Evaluate the hessian of the negative log-density at *x*.

hessian_vp_neg_log_density(x, p)
Compute vector product of the hessian at x with a vector p .

neg_log_density(*x*)
Evaluate the negative log-density at *x*.

```
residual (x)
    Evaluate the residual representation of the prior at x.
```

residual_jacobian (x)
Evaluate residual Jacobian.

Evaluate the Jacobian of the residual representation of the prior for a parameter vector \mathbf{x} w.r.t. \mathbf{x} , if available.

```
class pypesto.objective.NegLogPriors (objectives: Sequence[pypesto.objective.base.ObjectiveBase],
                                     x_names: Optional[Sequence[str]] = None)
```

Aggregates different forms of negative log-prior distributions.

Allows to distinguish priors from the likelihood by testing the type of an objective.

Consists basically of a list of individual negative log-priors, given in `self.objectives`.

```
class pypesto.objective.Objective (fun: Optional[Callable] = None, grad: Op-
                                tional[Union[Callable, bool]] = None, hess: Op-
                                tional[Callable] = None, hessp: Optional[Callable]
                                = None, res: Optional[Callable] = None, sres: Op-
                                tional[Union[Callable, bool]] = None, x_names: Op-
                                tional[Sequence[str]] = None)
```

Bases: `pypesto.objective.base.ObjectiveBase`

Objective class.

The objective class allows the user explicitly specify functions that compute the function value and/or residuals as well as respective derivatives.

Denote dimensions n = parameters, m = residuals.

Parameters

- **fun** – The objective function to be minimized. If it only computes the objective function value, it should be of the form

```
fun(x) -> float
```

where x is an 1-D array with shape $(n,)$, and n is the parameter space dimension.

- **grad** – Method for computing the gradient vector. If it is a callable, it should be of the form

```
grad(x) -> array_like, shape (n,).
```

If its value is True, then `fun` should return the gradient as a second output.

- **hess** – Method for computing the Hessian matrix. If it is a callable, it should be of the form

```
hess(x) -> array, shape (n, n).
```

If its value is True, then `fun` should return the gradient as a second, and the Hessian as a third output, and `grad` should be True as well.

- **hessp** – Method for computing the Hessian vector product, i.e.

```
hessp(x, v) -> array_like, shape (n,)
```

computes the product $H*v$ of the Hessian of `fun` at x with v .

- **res** – Method for computing residuals, i.e.

```
res(x) -> array_like, shape (m,).
```

- **sres** – Method for computing residual sensitivities. If it is a callable, it should be of the form

```
sres(x) -> array, shape (m, n).
```

If its value is True, then `res` should return the residual sensitivities as a second output.

- **x_names** – Parameter names. None if no names provided, otherwise a list of str, length `dim_full` (as in the Problem class). Can be read by the problem.

```
__init__ (fun: Optional[Callable] = None, grad: Optional[Union[Callable, bool]] = None, hess:
Optional[Callable] = None, hessp: Optional[Callable] = None, res: Optional[Callable] =
None, sres: Optional[Union[Callable, bool]] = None, x_names: Optional[Sequence[str]] =
None)
```

Initialize self. See `help(type(self))` for accurate signature.

call_unprocessed (*x*: *numpy.ndarray*, *sensi_orders*: *Tuple[int, ...]*, *mode*: *str*, ***kwargs*) → *Dict[str, Union[float, numpy.ndarray, Dict]]*
Call objective function without pre- or post-processing and formatting.

Returns A dict containing the results.

Return type result

get_config () → *dict*
Return basic information of the objective configuration.

property has_fun
Check whether function is defined.

property has_grad
Check whether gradient is defined.

property has_hess
Check whether Hessian is defined.

property has_hessp

property has_res
Check whether residuals are defined.

property has_sres
Check whether residual sensitivities are defined.

class *pypesto.objective.ObjectiveBase* (*x_names*: *Optional[Sequence[str]]* = *None*)
Bases: *abc.ABC*

Abstract objective class.

The objective class is a simple wrapper around the objective function, giving a standardized way of calling. Apart from that, it manages several things including fixing of parameters and history.

The objective function is assumed to be in the format of a cost function, log-likelihood function, or log-posterior function. These functions are subject to minimization. For profiling and sampling, the sign is internally flipped, all returned and stored values are however given as returned by this objective function. If maximization is to be performed, the sign should be flipped before creating the objective function.

Parameters *x_names* – Parameter names that can be optionally used in, e.g., history or gradient checks.

history
For storing the call history. Initialized by the methods, e.g. the optimizer, in *initialize_history*().

pre_post_processor
Preprocess input values to and postprocess output values from *__call__*. Configured in *update_from_problem*().

__call__ (*x*: *numpy.ndarray*, *sensi_orders*: *Tuple[int, ...]* = (0), *mode*: *str* = 'mode_fun', *return_dict*: *bool* = *False*, ***kwargs*) → *Union[float, numpy.ndarray, Tuple, Dict[str, Union[float, numpy.ndarray, Dict]]]*
Obtain arbitrary sensitivities.

This is the central method which is always called, also by the *get_** methods.

There are different ways in which an optimizer calls the objective function, and in how the objective function provides information (e.g. derivatives via separate functions or along with the function values). The different calling modes increase efficiency in space and time and make the objective flexible.

Parameters

- *x* – The parameters for which to evaluate the objective function.

- **sensi_orders** – Specifies which sensitivities to compute, e.g. (0,1) -> fval, grad.
- **mode** – Whether to compute function values or residuals.
- **return_dict** – If False (default), the result is a Tuple of the requested values in the requested order. Tuples of length one are flattened. If True, instead a dict is returned which can carry further information.

Returns By default, this is a tuple of the requested function values and derivatives in the requested order (if only 1 value, the tuple is flattened). If *return_dict*, then instead a dict is returned with function values and derivatives indicated by ids.

Return type result

__init__ (*x_names*: *Optional[Sequence[str]]* = None)

Initialize self. See help(type(self)) for accurate signature.

abstract call_unprocessed (*x*: *numpy.ndarray*, *sensi_orders*: *Tuple[int, ...]*, *mode*: *str*, ***kwargs*) → *Dict[str, Union[float, numpy.ndarray, Dict]]*

Call objective function without pre- or post-processing and formatting.

Parameters

- **x** – The parameters for which to evaluate the objective function.
- **sensi_orders** – Specifies which sensitivities to compute, e.g. (0,1) -> fval, grad.
- **mode** – Whether to compute function values or residuals.

Returns A dict containing the results.

Return type result

check_grad (*x*: *numpy.ndarray*, *x_indices*: *Optional[Sequence[int]]* = None, *eps*: *float* = 1e-05, *verbosity*: *int* = 1, *mode*: *str* = 'mode_fun', *order*: *int* = 0, *detailed*: *bool* = False) → *pandas.core.frame.DataFrame*

Compare gradient evaluation.

Firstly approximate via finite differences, and secondly use the objective gradient.

Parameters

- **x** – The parameters for which to evaluate the gradient.
- **x_indices** – Indices for which to compute gradients. Default: all.
- **eps** – Finite differences step size.
- **verbosity** – Level of verbosity for function output. 0: no output, 1: summary for all parameters, 2: summary for individual parameters.
- **mode** – Residual (MODE_RES) or objective function value (MODE_FUN) computation mode.
- **order** – Derivative order, either gradient (0) or Hessian (1).
- **detailed** – Toggle whether additional values are returned. Additional values are function values, and the central difference weighted by the difference in output from all methods (standard deviation and mean).

Returns gradient, finite difference approximations and error estimates.

Return type result

check_grad_multi_eps (**args*, *multi_eps*: *Optional[Iterable]* = None, *label*: *str* = 'rel_err', ***kwargs*)

Compare gradient evaluation.

Equivalent to the *ObjectiveBase.check_grad* method, except multiple finite difference step sizes are tested. The result contains the lowest finite difference for each parameter, and the corresponding finite difference step size.

Parameters

- **ObjectiveBase.check_grad method parameters.** (*All*) –
- **multi_eps** – The finite difference step sizes to be tested.
- **label** – The label of the column that will be minimized for each parameter. Valid options are the column labels of the dataframe returned by the *ObjectiveBase.check_grad* method.

check_gradients_match_finite_differences (*args, x: *Optional[numpy.ndarray]* = None, x_free: *Optional[Sequence[int]]* = None, rtol: *float* = 0.01, atol: *float* = 0.001, mode: *Optional[str]* = None, order: *int* = 0, multi_eps=None, **kwargs) → *bool*

Check if gradients match finite differences (FDs).

Parameters

- **rtol** (*relative error tolerance*) –
- **x** (*The parameters for which to evaluate the gradient*) –
- **x_free** (*Indices for which to compute gradients*) –
- **rtol** –
- **atol** (*absolute error tolerance*) –
- **mode** (*function values or residuals*) –
- **order** (*gradient order, 0 for gradient, 1 for hessian*) –
- **multi_eps** (*multiple test step width for FDs*) –

Returns Indicates whether gradients match (True) FDs or not (False)

Return type *bool*

check_mode (mode: *str*) → *bool*

Check if the objective is able to compute in the requested mode.

Either *check_mode* or the *fun_...* functions must be overwritten in derived classes.

Parameters mode – Whether to compute function values or residuals.

Returns Boolean indicating whether mode is supported

Return type *flag*

check_sensi_orders (sensi_orders: *Tuple[int, ...]*, mode: *str*) → *bool*

Check if the objective is able to compute the requested sensitivities.

Either *check_sensi_orders* or the *fun_...* functions must be overwritten in derived classes.

Parameters

- **sensi_orders** – Specifies which sensitivities to compute, e.g. (0,1) -> fval, grad.
- **mode** – Whether to compute function values or residuals.

Returns Boolean indicating whether combination of *sensi_orders* and *mode* is supported

Return type *flag*

get_config() → dict

Get the configuration information of the objective function.

Return it as a dictionary.

get_fval(x: *numpy.ndarray*) → float

Get the function value at x.

get_grad(x: *numpy.ndarray*) → *numpy.ndarray*

Get the gradient at x.

get_hess(x: *numpy.ndarray*) → *numpy.ndarray*

Get the Hessian at x.

get_res(x: *numpy.ndarray*) → *numpy.ndarray*

Get the residuals at x.

get_sres(x: *numpy.ndarray*) → *numpy.ndarray*

Get the residual sensitivities at x.

property has_fun

Check whether function is defined.

property has_grad

Check whether gradient is defined.

property has_hess

Check whether Hessian is defined.

property has_hessp

property has_res

Check whether residuals are defined.

property has_sres

Check whether residual sensitivities are defined.

initialize()

Initialize the objective function.

This function is used at the beginning of an analysis, e.g. optimization, and can e.g. reset the objective memory. By default does nothing.

static output_to_tuple(*sensi_orders*: *Tuple[int, ...]*, *mode*: *str*, ***kwargs*: *Union[float, numpy.ndarray]*) → *Tuple*

Return values as requested by the caller.

Usually only a subset of outputs is demanded. One output is returned as-is, more than one output are returned as a tuple in order (fval, grad, hess).

update_from_problem(*dim_full*: *int*, *x_free_indices*: *Sequence[int]*, *x_fixed_indices*: *Sequence[int]*, *x_fixed_vals*: *Sequence[float]*)

Handle fixed parameters.

Later, the objective will be given parameter vectors x of dimension dim, which have to be filled up with fixed parameter values to form a vector of dimension dim_full >= dim. This vector is then used to compute function value and derivatives. The derivatives must later be reduced again to dimension dim.

This is so as to make the fixing of parameters transparent to the caller.

The methods preprocess, postprocess are overwritten for the above functionality, respectively.

Parameters

- **dim_full** – Dimension of the full vector including fixed parameters.

- **x_free_indices** – Vector containing the indices (zero-based) of free parameters (complimentary to x_fixed_indices).
- **x_fixed_indices** – Vector containing the indices (zero-based) of parameter components that are not to be optimized.
- **x_fixed_vals** – Vector of the same length as x_fixed_indices, containing the values of the fixed parameters.

property x_names

Parameter names.

```
class pypesto.objective.OptimizerHistory (history: pypesto.objective.history.History, x0:
                                         numpy.ndarray, generate_from_history: bool =
                                         False)
```

Bases: `object`

Objective call history.

Container around a History object, which keeps track of optimal values.

fval0, fval_min

Initial and best function value found.

chi20, chi2_min

Initial and best chi2 value found.

x0, x_min

Initial and best parameters found.

grad_min

gradient for best parameters

hess_min

hessian (approximation) for best parameters

res_min

residuals for best parameters

sres_min

residual sensitivities for best parameters

Parameters

- **history** – History object to attach to this container. This history object implements the storage of the actual history.
- **x0** – Initial values for optimization
- **generate_from_history** – If set to true, this function will try to fill attributes of this function based on the provided history

```
__init__ (history: pypesto.objective.history.History, x0: numpy.ndarray, generate_from_history: bool
          = False) → None
```

Initialize self. See help(type(self)) for accurate signature.

```
extract_from_history (var, ix)
```

Get value of *var* at iteration *ix*.

```
finalize ()
```

Finalize history.

```
update (x: numpy.ndarray, sensi_orders: Tuple[int], mode: str, result: Dict[str, Union[float, numpy.ndarray]]) → None
    Update history and best found value.
```

```
pypesto.objective.res_to_chi2(*args, **kwargs)
```

```
pypesto.objective.sres_to_schi2(*args, **kwargs)
```

4.3 Problem

A problem contains the objective as well as all information like prior describing the problem to be solved.

```
class pypesto.problem.NegLogPriors (objectives: Sequence[pypesto.objective.base.ObjectiveBase],
                                   x_names: Optional[Sequence[str]] = None)
    Bases: pypesto.objective.aggregated.AggregatedObjective
```

Aggregates different forms of negative log-prior distributions.

Allows to distinguish priors from the likelihood by testing the type of an objective.

Consists basically of a list of individual negative log-priors, given in self.objectives.

```
class pypesto.problem.ObjectiveBase (x_names: Optional[Sequence[str]] = None)
    Bases: abc.ABC
```

Abstract objective class.

The objective class is a simple wrapper around the objective function, giving a standardized way of calling. Apart from that, it manages several things including fixing of parameters and history.

The objective function is assumed to be in the format of a cost function, log-likelihood function, or log-posterior function. These functions are subject to minimization. For profiling and sampling, the sign is internally flipped, all returned and stored values are however given as returned by this objective function. If maximization is to be performed, the sign should be flipped before creating the objective function.

Parameters **x_names** – Parameter names that can be optionally used in, e.g., history or gradient checks.

history

For storing the call history. Initialized by the methods, e.g. the optimizer, in *initialize_history()*.

pre_post_processor

Preprocess input values to and postprocess output values from *__call__*. Configured in *update_from_problem()*.

```
__call__ (x: numpy.ndarray, sensi_orders: Tuple[int, ...] = (0), mode: str = 'mode_fun', return_dict:
        bool = False, **kwargs) → Union[float, numpy.ndarray, Tuple, Dict[str, Union[float, numpy.ndarray, Dict]]]
    Obtain arbitrary sensitivities.
```

This is the central method which is always called, also by the *get_** methods.

There are different ways in which an optimizer calls the objective function, and in how the objective function provides information (e.g. derivatives via separate functions or along with the function values). The different calling modes increase efficiency in space and time and make the objective flexible.

Parameters

- **x** – The parameters for which to evaluate the objective function.
- **sensi_orders** – Specifies which sensitivities to compute, e.g. (0,1) -> fval, grad.
- **mode** – Whether to compute function values or residuals.

- **return_dict** – If False (default), the result is a Tuple of the requested values in the requested order. Tuples of length one are flattened. If True, instead a dict is returned which can carry further information.

Returns By default, this is a tuple of the requested function values and derivatives in the requested order (if only 1 value, the tuple is flattened). If *return_dict*, then instead a dict is returned with function values and derivatives indicated by ids.

Return type result

__init__ (*x_names*: *Optional[Sequence[str]]* = None)

Initialize self. See help(type(self)) for accurate signature.

abstract call_unprocessed (*x*: *numpy.ndarray*, *sensi_orders*: *Tuple[int, ...]*, *mode*: *str*, ***kwargs*) → *Dict[str, Union[float, numpy.ndarray, Dict]]*

Call objective function without pre- or post-processing and formatting.

Parameters

- **x** – The parameters for which to evaluate the objective function.
- **sensi_orders** – Specifies which sensitivities to compute, e.g. (0,1) -> fval, grad.
- **mode** – Whether to compute function values or residuals.

Returns A dict containing the results.

Return type result

check_grad (*x*: *numpy.ndarray*, *x_indices*: *Optional[Sequence[int]]* = None, *eps*: *float* = 1e-05, *verbosity*: *int* = 1, *mode*: *str* = 'mode_fun', *order*: *int* = 0, *detailed*: *bool* = False) → *pandas.core.frame.DataFrame*

Compare gradient evaluation.

Firstly approximate via finite differences, and secondly use the objective gradient.

Parameters

- **x** – The parameters for which to evaluate the gradient.
- **x_indices** – Indices for which to compute gradients. Default: all.
- **eps** – Finite differences step size.
- **verbosity** – Level of verbosity for function output. 0: no output, 1: summary for all parameters, 2: summary for individual parameters.
- **mode** – Residual (MODE_RES) or objective function value (MODE_FUN) computation mode.
- **order** – Derivative order, either gradient (0) or Hessian (1).
- **detailed** – Toggle whether additional values are returned. Additional values are function values, and the central difference weighted by the difference in output from all methods (standard deviation and mean).

Returns gradient, finite difference approximations and error estimates.

Return type result

check_grad_multi_eps (**args*, *multi_eps*: *Optional[Iterable]* = None, *label*: *str* = 'rel_err', ***kwargs*)

Compare gradient evaluation.

Equivalent to the *ObjectiveBase.check_grad* method, except multiple finite difference step sizes are tested. The result contains the lowest finite difference for each parameter, and the corresponding finite difference step size.

Parameters

- **ObjectiveBase.check_grad method parameters.** (*All*) –
- **multi_eps** – The finite difference step sizes to be tested.
- **label** – The label of the column that will be minimized for each parameter. Valid options are the column labels of the dataframe returned by the *ObjectiveBase.check_grad* method.

check_gradients_match_finite_differences (*args, x: *Optional[numpy.ndarray]* = None, x_free: *Optional[Sequence[int]]* = None, rtol: *float* = 0.01, atol: *float* = 0.001, mode: *Optional[str]* = None, order: *int* = 0, multi_eps=None, **kwargs) → *bool*

Check if gradients match finite differences (FDs).

Parameters

- **rtol** (*relative error tolerance*) –
- **x** (*The parameters for which to evaluate the gradient*) –
- **x_free** (*Indices for which to compute gradients*) –
- **rtol** –
- **atol** (*absolute error tolerance*) –
- **mode** (*function values or residuals*) –
- **order** (*gradient order, 0 for gradient, 1 for hessian*) –
- **multi_eps** (*multiple test step width for FDs*) –

Returns Indicates whether gradients match (True) FDs or not (False)

Return type *bool*

check_mode (mode: *str*) → *bool*

Check if the objective is able to compute in the requested mode.

Either *check_mode* or the *fun_...* functions must be overwritten in derived classes.

Parameters mode – Whether to compute function values or residuals.

Returns Boolean indicating whether mode is supported

Return type *flag*

check_sensi_orders (sensi_orders: *Tuple[int, ...]*, mode: *str*) → *bool*

Check if the objective is able to compute the requested sensitivities.

Either *check_sensi_orders* or the *fun_...* functions must be overwritten in derived classes.

Parameters

- **sensi_orders** – Specifies which sensitivities to compute, e.g. (0,1) -> fval, grad.
- **mode** – Whether to compute function values or residuals.

Returns Boolean indicating whether combination of *sensi_orders* and *mode* is supported

Return type *flag*

get_config() → dict

Get the configuration information of the objective function.

Return it as a dictionary.

get_fval(x: *numpy.ndarray*) → float

Get the function value at x.

get_grad(x: *numpy.ndarray*) → *numpy.ndarray*

Get the gradient at x.

get_hess(x: *numpy.ndarray*) → *numpy.ndarray*

Get the Hessian at x.

get_res(x: *numpy.ndarray*) → *numpy.ndarray*

Get the residuals at x.

get_sres(x: *numpy.ndarray*) → *numpy.ndarray*

Get the residual sensitivities at x.

property has_fun

Check whether function is defined.

property has_grad

Check whether gradient is defined.

property has_hess

Check whether Hessian is defined.

property has_hessp

property has_res

Check whether residuals are defined.

property has_sres

Check whether residual sensitivities are defined.

initialize()

Initialize the objective function.

This function is used at the beginning of an analysis, e.g. optimization, and can e.g. reset the objective memory. By default does nothing.

static output_to_tuple(*sensi_orders*: *Tuple[int, ...]*, *mode*: *str*, ***kwargs*: *Union[float, numpy.ndarray]*) → *Tuple*

Return values as requested by the caller.

Usually only a subset of outputs is demanded. One output is returned as-is, more than one output are returned as a tuple in order (fval, grad, hess).

update_from_problem(*dim_full*: *int*, *x_free_indices*: *Sequence[int]*, *x_fixed_indices*: *Sequence[int]*, *x_fixed_vals*: *Sequence[float]*)

Handle fixed parameters.

Later, the objective will be given parameter vectors x of dimension dim, which have to be filled up with fixed parameter values to form a vector of dimension dim_full >= dim. This vector is then used to compute function value and derivatives. The derivatives must later be reduced again to dimension dim.

This is so as to make the fixing of parameters transparent to the caller.

The methods preprocess, postprocess are overwritten for the above functionality, respectively.

Parameters

- **dim_full** – Dimension of the full vector including fixed parameters.

- **x_free_indices** – Vector containing the indices (zero-based) of free parameters (complimentary to x_fixed_indices).
- **x_fixed_indices** – Vector containing the indices (zero-based) of parameter components that are not to be optimized.
- **x_fixed_vals** – Vector of the same length as x_fixed_indices, containing the values of the fixed parameters.

property x_names

Parameter names.

```
class pypesto.problem.Problem(objective: pypesto.objective.base.ObjectiveBase, lb:
    Union[numpy.ndarray, List[float]], ub: Union[numpy.ndarray,
    List[float]], dim_full: Optional[int] = None, x_fixed_indices:
    Optional[Union[Iterable[SupportsInt], SupportsInt]] = None,
    x_fixed_vals: Optional[Union[Iterable[SupportsFloat], Sup-
    portsFloat]] = None, x_guesses: Optional[Iterable[float]]
    = None, startpoint_method: Optional[Callable] = None,
    x_names: Optional[Iterable[str]] = None, x_scales:
    Optional[Iterable[str]] = None, x_priors_defs: Op-
    tional[pypesto.objective.priors.NegLogPriors] = None,
    lb_init: Optional[Union[numpy.ndarray, List[float]]] = None,
    ub_init: Optional[Union[numpy.ndarray, List[float]]] = None,
    copy_objective: bool = True)
```

Bases: `object`

The problem formulation.

A problem specifies the objective function, boundaries and constraints, parameter guesses as well as the parameters which are to be optimized.

Parameters

- **objective** – The objective function for minimization. Note that a shallow copy is created.
- **lb** – The lower and upper bounds for optimization. For unbounded directions set to $+\text{inf}$.
- **ub** – The lower and upper bounds for optimization. For unbounded directions set to $+\text{inf}$.
- **lb_init** – The lower and upper bounds for initialization, typically for defining search start points. If not set, set to lb, ub.
- **ub_init** – The lower and upper bounds for initialization, typically for defining search start points. If not set, set to lb, ub.
- **dim_full** – The full dimension of the problem, including fixed parameters.
- **x_fixed_indices** – Vector containing the indices (zero-based) of parameter components that are not to be optimized.
- **x_fixed_vals** – Vector of the same length as x_fixed_indices, containing the values of the fixed parameters.
- **x_guesses** – Guesses for the parameter values, shape (g, dim), where g denotes the number of guesses. These are used as start points in the optimization.
- **startpoint_method** – Callable. `startpoint_method(n_starts)` returns a n_starts x n_free_indices array of initial values for the optimization.
- **x_names** – Parameter names that can be optionally used e.g. in visualizations. If `objective.get_x_names()` is not None, those values are used, else the values specified here are used

if not None, otherwise the variable names are set to ['x0', ... 'x{dim_full}']. The list must always be of length dim_full.

- **x_scales** – Parameter scales can be optionally given and are used e.g. in visualisation and prior generation. Currently the scales 'lin', 'log' and 'log10' are supported.
- **x_priors_defs** – Definitions of priors for parameters. Types of priors, and their required and optional parameters, are described in the *Prior* class.
- **copy_objective** – Whether to generate a deep copy of the objective function before potential modification the problem class performs on it.

Notes

On the fixing of parameter values:

The number of parameters dim_full the objective takes as input must be known, so it must be either lb a vector of that size, or dim_full specified as a parameter.

All vectors are mapped to the reduced space of dimension dim in `__init__`, regardless of whether they were in dimension dim or dim_full before. If the full representation is needed, the methods `get_full_vector()` and `get_full_matrix()` can be used.

```
__init__ (objective: pypesto.objective.base.ObjectiveBase, lb: Union[numpy.ndarray, List[float]], ub: Union[numpy.ndarray, List[float]], dim_full: Optional[int] = None, x_fixed_indices: Optional[Union[Iterable[SupportsInt], SupportsInt]] = None, x_fixed_vals: Optional[Union[Iterable[SupportsFloat], SupportsFloat]] = None, x_guesses: Optional[Iterable[float]] = None, startpoint_method: Optional[Callable] = None, x_names: Optional[Iterable[str]] = None, x_scales: Optional[Iterable[str]] = None, x_priors_defs: Optional[pypesto.objective.priors.NegLogPriors] = None, lb_init: Optional[Union[numpy.ndarray, List[float]]] = None, ub_init: Optional[Union[numpy.ndarray, List[float]]] = None, copy_objective: bool = True)
```

Initialize self. See help(type(self)) for accurate signature.

property dim

Return dimension only considering non fixed parameters.

```
fix_parameters (parameter_indices: Union[Iterable[SupportsInt], SupportsInt], parameter_vals: Union[Iterable[SupportsFloat], SupportsFloat]) → None
```

Fix specified parameters to specified values.

```
full_index_to_free_index (full_index: int)
```

Calculate index in reduced vector from index in full vector.

Parameters `full_index` (The index in the full vector.)–

Returns `free_index`

Return type The index in the free vector.

```
get_full_matrix (x: Optional[numpy.ndarray]) → Optional[numpy.ndarray]
```

Map matrix from dim to dim_full. Usually used for hessian.

Parameters `x` (array_like, shape=(dim, dim))– The matrix in dimension dim.

```
get_full_vector (x: Optional[numpy.ndarray], x_fixed_vals: Optional[Iterable[float]] = None) → Optional[numpy.ndarray]
```

Map vector from dim to dim_full. Usually used for x, grad.

Parameters

- `x` (array_like, shape=(dim,))– The vector in dimension dim.

- **x_fixed_vals** (*array_like, ndim=1, optional*) – The values to be used for the fixed indices. If None, then nans are inserted. Usually, None will be used for grad and `problem.x_fixed_vals` for x.

get_reduced_matrix (*x_full: Optional[numpy.ndarray]*) → *Optional[numpy.ndarray]*

Map matrix from `dim_full` to `dim`, i.e. delete fixed indices.

Parameters **x_full** (*array_like, ndim=2*) – The matrix in dimension `dim_full`.

get_reduced_vector (*x_full: Optional[numpy.ndarray], x_indices: Optional[List[int]] = None*) → *Optional[numpy.ndarray]*

Keep only those elements, which indices are specified in `x_indices`.

If `x_indices` is not provided, delete fixed indices.

Parameters

- **x_full** (*array_like, ndim=1*) – The vector in dimension `dim_full`.
- **x_indices** – indices of `x_full` that should remain

property lb

Return lower bounds of free parameters.

property lb_init

Return initial lower bounds of free parameters.

normalize () → *None*

Process vectors.

Reduce all vectors to dimension `dim` and have the objective accept vectors of dimension `dim`.

print_parameter_summary () → *None*

Print a summary of parameters.

Include what parameters are being optimized and parameter boundaries.

set_x_guesses (*x_guesses: Iterable[float]*)

Set the `x_guesses` of a problem.

Parameters **x_guesses** –

property ub

Return upper bounds of free parameters.

property ub_init

Return initial upper bounds of free parameters.

unfix_parameters (*parameter_indices: Union[Iterable[SupportsInt], SupportsInt]*) → *None*

Free specified parameters.

property x_free_indices

Return non fixed parameters.

property x_guesses

Return guesses of the free parameter values.

class `pypesto.problem.SupportsFloat` (*args, **kwargs)

Bases: `Protocol`

An ABC with one abstract method `__float__`.

__init__ (*args, **kwargs)

Initialize self. See `help(type(self))` for accurate signature.

```
class pypesto.problem.SupportsInt(*args, **kwargs)
    Bases: Protocol

    An ABC with one abstract method __int__.

    __init__(*args, **kwargs)
        Initialize self. See help(type(self)) for accurate signature.
```

4.4 Prediction

Generate predictions from simulations with specified parameter vectors, with optional post-processing.

```
class pypesto.predict.AmiciPredictor(amici_objective: pypesto.objective.amici.AmiciObjective,
                                     amici_output_fields: Optional[Sequence[str]] =
                                     None, post_processor: Optional[Callable] = None,
                                     post_processor_sensi: Optional[Callable] = None,
                                     post_processor_time: Optional[Callable] = None,
                                     max_chunk_size: Optional[int] = None, output_ids:
                                     Optional[Sequence[str]] = None, condition_ids:
                                     Optional[Sequence[str]] = None)

Bases: object
```

Do forward simulations/predictions for an AMICI model.

The user may supply post-processing methods. If post-processing methods are supplied, and a gradient of the prediction is requested, then the sensitivities of the AMICI model must also be post-processed. There are no checks here to ensure that the sensitivities are correctly post-processed, this is explicitly left to the user. There are also no safeguards if the postprocessor routines fail. This may happen if, e.g., a call to Amici fails, and no timepoints, states or observables are returned. As the AmiciPredictor is agnostic about the dimension of the postprocessor and also the dimension of the postprocessed output, these checks are also left to the user. An example for such a check is provided in the default output (see `_default_output()`).

```
__call__(x: numpy.ndarray, sensi_orders: Tuple[int, ...] = (0), mode: str = 'mode_fun', output_file:
str = "", output_format: str = 'csv', include_llh_weights: bool = False, include_sigmay: bool
= False) → pypesto.predict.result.PredictionResult

Call the predictor.
```

Simulate a model for a certain prediction function. This method relies on the AmiciObjective, which is underlying, but allows the user to apply any post-processing of the results, the sensitivities, and the timepoints.

Parameters

- **x** – The parameters for which to evaluate the prediction function.
- **sensi_orders** – Specifies which sensitivities to compute, e.g. (0,1) -> fval, grad.
- **mode** – Whether to compute function values or residuals.
- **output_file** – Path to an output file.
- **output_format** – Either 'csv', 'h5'. If an output file is specified, this routine will return a csv file, created from a DataFrame, or an h5 file, created from a dict.
- **include_llh_weights** – Boolean whether weights should be included in the prediction. Necessary for weighted means of Ensembles.
- **include_sigmay** – Boolean whether standard deviations should be included in the prediction output. Necessary for evaluation of weighted means of Ensembles.

Returns PredictionResult object containing timepoints, outputs, and output_sensitivities if requested

Return type results

```
__init__(amici_objective: pypesto.objective.amici.AmiciObjective, amici_output_fields: Optional[Sequence[str]] = None, post_processor: Optional[Callable] = None, post_processor_sensi: Optional[Callable] = None, post_processor_time: Optional[Callable] = None, max_chunk_size: Optional[int] = None, output_ids: Optional[Sequence[str]] = None, condition_ids: Optional[Sequence[str]] = None)
```

Initialize predictor.

Parameters

- **amici_objective** – An objective object, which will be used to get model simulations
- **amici_output_fields** – keys that exist in the return data object from AMICI, which should be available for the post-processors
- **post_processor** – A callable function which applies postprocessing to the simulation results and possibly defines different outputs than those of the amici model. Default are the observables (*pypesto.predict.constants.AMICI_Y*) of the AMICI model. This method takes a list of dicts (with the returned fields *pypesto.predict.constants.AMICI_T*, *pypesto.predict.constants.AMICI_X*, and *pypesto.predict.constants.AMICI_Y* of the AMICI ReturnData objects) as input. Safeguards for, e.g., failure of AMICI are left to the user.
- **post_processor_sensi** – A callable function which applies postprocessing to the sensitivities of the simulation results. Defaults to the observable sensitivities of the AMICI model. This method takes a list of dicts (with the returned fields *pypesto.predict.constants.AMICI_T*, *pypesto.predict.constants.AMICI_X*, *pypesto.predict.constants.AMICI_Y*, *pypesto.predict.constants.AMICI_SX*, and *pypesto.predict.constants.AMICI_SY* of the AMICI ReturnData objects) as input. Safeguards for, e.g., failure of AMICI are left to the user.
- **post_processor_time** – A callable function which applies postprocessing to the timepoints of the simulations. Defaults to the timepoints of the amici model. This method takes a list of dicts (with the returned field *pypesto.predict.constants.AMICI_T* of the amici ReturnData objects) as input. Safeguards for, e.g., failure of AMICI are left to the user.
- **max_chunk_size** – In some cases, we don't want to compute all predictions at once when calling the prediction function, as this might not fit into the memory for large datasets and models. Here, the user can specify a maximum chunk size of conditions, which should be simulated at a time. Defaults to None, meaning that all conditions will be simulated.
- **output_ids** – IDs of outputs, as post-processing allows the creation of customizable outputs, which may not coincide with those from the AMICI model (defaults to AMICI observables).
- **condition_ids** – List of identifiers for the conditions of the edata objects of the amici objective, will be passed to the PredictionResult at call.

```
class pypesto.predict.PredictionConditionResult (timepoints: numpy.ndarray, out-
                                                put_ids: Sequence[str], output:
                                                Optional[numpy.ndarray] = None, out-
                                                put_sensi: Optional[numpy.ndarray] =
                                                None, output_weight: Optional[float]
                                                = None, output_sigmay: Op-
                                                tional[numpy.ndarray] = None,
                                                x_names: Optional[Sequence[str]] =
                                                None)
```

Bases: `object`

Light-weight wrapper for the prediction of one simulation condition.

It should provide a common api how amici predictions should look like in pyPESTO.

```
__init__ (timepoints: numpy.ndarray, output_ids: Sequence[str], output: Optional[numpy.ndarray]
          = None, output_sensi: Optional[numpy.ndarray] = None, output_weight: Op-
          tional[float] = None, output_sigmay: Optional[numpy.ndarray] = None, x_names: Op-
          tional[Sequence[str]] = None)
Initialize PredictionConditionResult.
```

Parameters

- **timepoints** – Output timepoints for this simulation condition
- **output_ids** – IDs of outputs for this simulation condition
- **output** – Postprocessed outputs (ndarray)
- **output_sensi** – Sensitivities of postprocessed outputs (ndarray)
- **output_weight** – LLH of the simulation
- **output_sigmay** – Standard deviations of postprocessed observables
- **x_names** – IDs of model parameter w.r.t to which sensitivities were computed

```
class pypesto.predict.PredictionResult (conditions: Sequence[Union[pypesto.predict.result.PredictionConditionResu
                                                Dict]], condition_ids: Optional[Sequence[str]] =
                                                None, comment: Optional[str] = None)
```

Bases: `object`

Light-weight wrapper around prediction from pyPESTO made by an AMICI model.

Its only purpose is to have fixed format/api, how prediction results should be stored, read, and handled: as predictions are a very flexible format anyway, they should at least have a common definition, which allows to work with them in a reasonable way.

```
__init__ (conditions: Sequence[Union[pypesto.predict.result.PredictionConditionResult, Dict]], con-
          dition_ids: Optional[Sequence[str]] = None, comment: Optional[str] = None)
Initialize PredictionResult.
```

Parameters

- **conditions** – A list of PredictionConditionResult objects or dicts
- **condition_ids** – IDs or names of the simulation conditions, which belong to this prediction (e.g., PETab uses tuples of preequilibration condition and simulation conditions)
- **comment** – An additional note, which can be attached to this prediction

```
write_to_csv (output_file: str)
Save predictions to a csv file.
```

Parameters **output_file** – path to file/folder to which results will be written

write_to_h5 (*output_file: str, base_path: Optional[str] = None*)
 Save predictions to an h5 file.

It appends to the file if the file already exists.

Parameters

- **output_file** – path to file/folder to which results will be written
- **base_path** – base path in the h5 file

class `pypesto.predict.PredictorTask` (*predictor: pypesto.predict.Predictor, x: Sequence[float], sensi_orders: Tuple[int, ...], mode: str, id: str*)

Bases: `pypesto.engine.task.Task`

Perform a single prediction with `pypesto.engine.Task`.

Designed for use with `pypesto.ensemble.Ensemble`.

predictor

The predictor to use.

x

The parameter vector to compute predictions with.

sensi_orders

Specifies which sensitivities to compute, e.g. (0,1) -> fval, grad.

mode

Whether to compute function values or residuals.

id

The input ID.

__init__ (*predictor: pypesto.predict.Predictor, x: Sequence[float], sensi_orders: Tuple[int, ...], mode: str, id: str*)

Initialize self. See help(type(self)) for accurate signature.

execute () → `pypesto.predict.PredictionResult`

Execute and return the prediction.

4.5 PEtab

pyPESTO support for the PEtab data format.

class `pypesto.petab.PetabImporter` (*petab_problem: petab.Problem, output_folder: str = None, model_name: str = None, validate_petab: bool = True*)

Bases: `pypesto.objective.amici.AmiciObjectBuilder`

Importer for Petab files.

Create an `amici.Model`, an `objective.AmiciObjective` or a `pypesto.Problem` from Petab files.

MODEL_BASE_DIR = 'amici_models'

__init__ (*petab_problem: petab.Problem, output_folder: str = None, model_name: str = None, validate_petab: bool = True*)

Initialize importer.

Parameters

- **petab_problem** – Managing access to the model and data.

- **output_folder** – Folder to contain the amici model. Defaults to `./amici_models/{model_name}`.
- **model_name** – Name of the model, which will in particular be the name of the compiled model python module.
- **validate_petab** – Flag indicating if the PETab problem shall be validated.

check_gradients (*args, rtol: *float* = 0.01, atol: *float* = 0.001, mode: *Optional[Union[str, List[str]]]* = None, multi_eps=None, **kwargs) → *bool*
Check if gradients match finite differences (FDs).

Parameters

- **rtol** (*relative error tolerance*) –
- **atol** (*absolute error tolerance*) –
- **mode** (*function values or residuals*) –
- **objAbsoluteTolerance** (*absolute tolerance in sensitivity calculation*) –
- **objRelativeTolerance** (*relative tolerance in sensitivity calculation*) –
- **multi_eps** (*multiple test step width for FDs*) –

Returns Indicates whether gradients match (True) FDs or not (False)

Return type *bool*

compile_model (**kwargs)
Compile the model.

If the output folder exists already, it is first deleted.

Parameters **kwargs** (Extra arguments passed to `amici.SbmlImporter.sbml2amici`.) –

create_edatas (model: *amici.Model* = None, simulation_conditions=None) → *List[amici.ExpData]*
Create list of `amici.ExpData` objects.

create_model (force_compile: *bool* = False, **kwargs) → *amici.Model*
Import amici model.

Parameters

- **force_compile** – If False, the model is compiled only if the output folder does not exist yet. If True, the output folder is deleted and the model (re-)compiled in either case.

Warning: If *force_compile*, then an existing folder of that name will be deleted.

- **kwargs** (*Extra arguments passed to amici.SbmlImporter.sbml2amici*) –

create_objective (model: *amici.Model* = None, solver: *amici.Solver* = None, edatas: *Sequence[amici.ExpData]* = None, force_compile: *bool* = False, **kwargs) → *pypesto.objective.amici.AmiciObjective*
Create a `pypesto.AmiciObjective`.

Parameters

- **model** – The AMICI model.

- **solver** – The AMICI solver.
- **edatas** – The experimental data in AMICI format.
- **force_compile** – Whether to force-compile the model if not passed.
- ****kwargs** – Additional arguments passed on to the objective.

Returns A `pypesto.AmiciObjective` for the model and the data.

Return type objective

```
create_predictor (objective: Optional[pypesto.objective.amici.AmiciObjective] = None, amici_output_fields: Optional[Sequence[str]] = None, post_processor: Optional[Callable] = None, post_processor_sensi: Optional[Callable] = None, post_processor_time: Optional[Callable] = None, max_chunk_size: Optional[int] = None, output_ids: Optional[Sequence[str]] = None, condition_ids: Optional[Sequence[str]] = None) → pypesto.predict.amici_predictor.AmiciPredictor
```

Create a `pypesto.predict.AmiciPredictor`.

The `AmiciPredictor` facilitates generation of predictions from parameter vectors.

Parameters

- **objective** – An objective object, which will be used to get model simulations
- **amici_output_fields** – keys that exist in the return data object from AMICI, which should be available for the post-processors
- **post_processor** – A callable function which applies postprocessing to the simulation results. Default are the observables of the AMICI model. This method takes a list of ndarrays (as returned in the field ['y'] of amici ReturnData objects) as input.
- **post_processor_sensi** – A callable function which applies postprocessing to the sensitivities of the simulation results. Default are the observable sensitivities of the AMICI model. This method takes two lists of ndarrays (as returned in the fields ['y'] and ['sy'] of amici ReturnData objects) as input.
- **post_processor_time** – A callable function which applies postprocessing to the timepoints of the simulations. Default are the timepoints of the amici model. This method takes a list of ndarrays (as returned in the field ['t'] of amici ReturnData objects) as input.
- **max_chunk_size** – In some cases, we don't want to compute all predictions at once when calling the prediction function, as this might not fit into the memory for large datasets and models. Here, the user can specify a maximum number of conditions, which should be simulated at a time. Default is 0 meaning that all conditions will be simulated. Other values are only applicable, if an output file is specified.
- **output_ids** – IDs of outputs, if post-processing is used
- **condition_ids** – IDs of conditions, if post-processing is used

Returns A `pypesto.predict.AmiciPredictor` for the model, using the outputs of the AMICI model and the timepoints from the PETab data

Return type predictor

```
create_prior () → pypesto.objective.priors.NegLogParameterPriors
```

Create a prior from the parameter table.

Returns None, if no priors are defined.

create_problem (*objective*: *Optional*[*pypesto.objective.amici.AmiciObjective*] = *None*, *x_guesses*: *Optional*[*Iterable*[*float*]] = *None*, ***kwargs*) → *pypesto.problem.Problem*
Create a *pypesto.Problem*.

Parameters

- **objective** – Objective as created by *create_objective*.
- **x_guesses** – Guesses for the parameter values, shape (g, dim), where g denotes the number of guesses. These are used as start points in the optimization.
- ****kwargs** – Additional key word arguments passed on to the objective, if not provided.

Returns A *pypesto.Problem* for the objective.

Return type problem

create_solver (*model*: *amici.Model* = *None*) → *amici.Solver*
Return model solver.

create_startpoint_method ()
Create a startpoint method.

If the PETab problem specifies an initializationPrior. Returns None, if no initializationPrior is specified.

static from_yaml (*yaml_config*: *Union*[*dict*, *str*], *output_folder*: *Optional*[*str*] = *None*, *model_name*: *Optional*[*str*] = *None*) → *pypesto.petab.importer.PetabImporter*
Simplified constructor using a petab yaml file.

prediction_to_petab_measurement_df (*prediction*: *pypesto.predict.result.PredictionResult*, *predictor*: *Optional*[*pypesto.predict.amici_predictor.AmiciPredictor*] = *None*) → *pandas.core.frame.DataFrame*

Cast prediction into a dataframe.

If a PETab problem is simulated without post-processing, then the result can be cast into a PETab measurement or simulation dataframe

Parameters

- **prediction** – A prediction result as produced by an AmiciPredictor
- **predictor** – The AmiciPredictor function

Returns A dataframe built from the rdatas in the format as in *self.petab_problem.measurement_df*.

Return type measurement_df

prediction_to_petab_simulation_df (*prediction*: *pypesto.predict.result.PredictionResult*, *predictor*: *Optional*[*pypesto.predict.amici_predictor.AmiciPredictor*] = *None*) → *pandas.core.frame.DataFrame*

See *prediction_to_petab_measurement_df*.

Except a PETab simulation dataframe is created, i.e. the measurement column label is adjusted.

rdatas_to_measurement_df (*rdatas*: *Sequence*[*amici.ReturnData*], *model*: *amici.Model* = *None*) → *pandas.core.frame.DataFrame*

Create a measurement dataframe in the petab format.

Parameters

- **rdatas** – A list of rdatas as produced by *pypesto.AmiciObjective.__call__(x, return_dict=True)['rdatas']*.
- **model** – The amici model.

Returns A dataframe built from the rdatas in the format as in `self.petab_problem.measurement_df`.

Return type `measurement_df`

rdatas_to_simulation_df (*rdatas*: *Sequence[amici.ReturnData]*, *model*: *amici.Model = None*)
 → `pandas.core.frame.DataFrame`

See `rdatas_to_measurement_df`.

Except a petab simulation dataframe is created, i.e. the measurement column label is adjusted.

class `pypesto.petab.PetabImporterPysb` (*petab_problem*: *amici.petab_import_pysb.PysbPetabProblem*, *output_folder*: *str = None*)

Bases: `pypesto.petab.importer.PetabImporter`

Import for experimental PySB-based PETab problems.

__init__ (*petab_problem*: *amici.petab_import_pysb.PysbPetabProblem*, *output_folder*: *str = None*)
 Initialize importer.

Parameters

- **petab_problem** – Managing access to the model and data.
- **output_folder** – Folder to contain the amici model.

compile_model (***kwargs*)

Compile the model.

If the output folder exists already, it is first deleted.

Parameters **kwargs** (Extra arguments passed to `amici.SbmlImporter.sbml2amici`.) –

4.6 Optimize

Multistart optimization with support for various optimizers.

class `pypesto.optimize.CmaesOptimizer` (*par_sigma0*: *float = 0.25*, *options*: *Optional[Dict] = None*)

Bases: `pypesto.optimize.optimizer.Optimizer`

Global optimization using cma-es.

Package homepage: <https://pypi.org/project/cma-es/>

__init__ (*par_sigma0*: *float = 0.25*, *options*: *Optional[Dict] = None*)
 Initialize.

Parameters

- **par_sigma0** – scalar, initial standard deviation in each coordinate. `par_sigma0` should be about 1/4th of the search domain width (where the optimum is to be expected)
- **options** – Optimizer options that are directly passed on to cma.

is_least_squares ()

Check whether optimizer is a least squares optimizer.

minimize (*problem*, *x0*, *id*, *allow_failed_starts*, *history_options*=*None*)

class `pypesto.optimize.DlibOptimizer` (*options*: *Optional[Dict] = None*)

Bases: `pypesto.optimize.optimizer.Optimizer`

Use the Dlib toolbox for optimization.

__init__ (*options: Optional[Dict] = None*)
Initialize base class.

get_default_options ()
Create default options specific for the optimizer.

is_least_squares ()
Check whether optimizer is a least squares optimizer.

minimize (*problem, x0, id, allow_failed_starts, history_options=None*)

class `pypesto.optimize.FidesOptimizer` (*hessian_update: Optional[None] = 'Hybrid', options: Optional[Dict] = None, verbose: Optional[int] = 20*)
Bases: `pypesto.optimize.optimizer.Optimizer`

Global/Local optimization using the trust region optimizer fides.

Package Homepage: <https://fides-optimizer.readthedocs.io/en/latest>

__init__ (*hessian_update: Optional[None] = 'Hybrid', options: Optional[Dict] = None, verbose: Optional[int] = 20*)
Initialize.

Parameters

- **options** – Optimizer options.
- **hessian_update** – Hessian update strategy. If this is None, a hybrid approximation that switches from the problem.objective provided Hessian (approximation) to a BFGS approximation will be used.

is_least_squares ()
Check whether optimizer is a least squares optimizer.

minimize (*problem, x0, id, allow_failed_starts, history_options=None*)

class `pypesto.optimize.IpoptOptimizer` (*options: Optional[Dict] = None*)
Bases: `pypesto.optimize.optimizer.Optimizer`

Use IpOpt (<https://pypi.org/project/ipopt/>) for optimization.

__init__ (*options: Optional[Dict] = None*)
Initialize.

Parameters options – Options are directly passed on to `cyipopt.minimize_ipopt`.

is_least_squares ()
Check whether optimizer is a least squares optimizer.

minimize (*problem, x0, id, allow_failed_starts, history_options=None*)

class `pypesto.optimize.NLOptOptimizer` (*method=None, local_method=None, options: Optional[Dict] = None, local_options: Optional[Dict] = None*)
Bases: `pypesto.optimize.optimizer.Optimizer`

Global/Local optimization using NLOpt.

Package homepage: <https://nlopt.readthedocs.io/en/latest/>

__init__ (*method=None, local_method=None, options: Optional[Dict] = None, local_options: Optional[Dict] = None*)
Initialize.

Parameters

- **method** – Local or global Optimizer to use for minimization.
- **local_method** – Local method to use in combination with the global optimizer (for the MLSL family of solvers) or to solve a subproblem (for the AUGLAG family of solvers)
- **options** – Optimizer options. `scipy` option *maxiter* is automatically transformed into *maxeval* and takes precedence.
- **local_options** – Optimizer options for the local method

is_least_squares ()

Check whether optimizer is a least squares optimizer.

minimize (*problem*, *x0*, *id*, *allow_failed_starts*, *history_options*=None)

```
class pypesto.optimize.OptimizeOptions (startpoint_resample: bool = False,
                                         allow_failed_starts: bool = True, report_sres:
                                         bool = True, report_hess: bool = True)
```

Bases: `dict`

Options for the multistart optimization.

Parameters

- **startpoint_resample** – Flag indicating whether initial points are supposed to be re-sampled if function evaluation fails at the initial point
- **allow_failed_starts** – Flag indicating whether we tolerate that exceptions are thrown during the minimization process.
- **report_sres** – Flag indicating whether sres will be stored in the results object. Deactivating this option will improve memory consumption for large scale problems.
- **report_hess** – Flag indicating whether hess will be stored in the results object. Deactivating this option will improve memory consumption for large scale problems.

__init__ (*startpoint_resample*: `bool` = False, *allow_failed_starts*: `bool` = True, *report_sres*: `bool` = True, *report_hess*: `bool` = True)

Initialize self. See `help(type(self))` for accurate signature.

static assert_instance (*maybe_options*: `Union[pypesto.optimize.options.OptimizeOptions, Dict]`) → `pypesto.optimize.options.OptimizeOptions`

Return a valid options object.

Parameters *maybe_options* (`OptimizeOptions` or `dict`) –

```
class pypesto.optimize.Optimizer
```

Bases: `abc.ABC`

Optimizer base class, not functional on its own.

An optimizer takes a problem, and possibly a start point, and then performs an optimization. It returns an `OptimizerResult`.

__init__ ()

Initialize base class.

get_default_options ()

Create default options specific for the optimizer.

abstract is_least_squares ()

Check whether optimizer is a least squares optimizer.

abstract minimize (*problem*, *x0*, *id*, *allow_failed_starts*, *history_options*=None)

```
class pypesto.optimize.OptimizerResult (id: Optional[str] = None, x: Optional[numpy.ndarray] = None, fval: Optional[float] = None, grad: Optional[numpy.ndarray] = None, hess: Optional[numpy.ndarray] = None, res: Optional[numpy.ndarray] = None, sres: Optional[numpy.ndarray] = None, n_fval: Optional[int] = None, n_grad: Optional[int] = None, n_hess: Optional[int] = None, n_res: Optional[int] = None, n_sres: Optional[int] = None, x0: Optional[numpy.ndarray] = None, fval0: Optional[float] = None, history: Optional[pypesto.objective.history.History] = None, exitflag: Optional[int] = None, time: Optional[float] = None, message: Optional[str] = None)
```

Bases: `dict`

The result of an optimizer run.

Used as a standardized return value to map from the individual result objects returned by the employed optimizers to the format understood by pypesto.

Can be used like a dict.

id

Id of the optimizer run. Usually the start index.

x

The best found parameters.

fval

The best found function value, $fun(x)$.

grad

The gradient at x .

hess

The Hessian at x .

res

The residuals at x .

sres

The residual sensitivities at x .

n_fval

Number of function evaluations.

n_grad

Number of gradient evaluations.

n_hess

Number of Hessian evaluations.

n_res

Number of residuals evaluations.

n_sres

Number of residual sensitivity evaluations.

x0

The starting parameters.

fval0
The starting function value, $fun(x0)$.

history
Objective history.

exitflag
The exitflag of the optimizer.

time
Execution time.

message
Textual comment on the optimization result.

Type `str`

Notes

Any field not supported by the optimizer is filled with None.

```
__init__(id: Optional[str] = None, x: Optional[numpy.ndarray] = None, fval: Optional[float] = None,
        grad: Optional[numpy.ndarray] = None, hess: Optional[numpy.ndarray] = None,
        res: Optional[numpy.ndarray] = None, sres: Optional[numpy.ndarray] = None, n_fval: Optional[int] = None,
        n_grad: Optional[int] = None, n_hess: Optional[int] = None, n_res: Optional[int] = None,
        n_sres: Optional[int] = None, x0: Optional[numpy.ndarray] = None, fval0: Optional[float] = None,
        history: Optional[pypesto.objective.history.History] = None, exitflag: Optional[int] = None,
        time: Optional[float] = None, message: Optional[str] = None)
```

Initialize self. See help(type(self)) for accurate signature.

update_to_full (*problem*: `pypesto.problem.Problem`) → `None`
Update values to full vectors/matrices.

Parameters *problem* – problem which contains info about how to convert to full vectors or matrices

class `pypesto.optimize.PyswarmOptimizer` (*options*: `Optional[Dict] = None`)
Bases: `pypesto.optimize.optimizer.Optimizer`

Global optimization using pyswarm.

```
__init__(options: Optional[Dict] = None)
```

Initialize base class.

is_least_squares ()
Check whether optimizer is a least squares optimizer.

minimize (*problem*, *x0*, *id*, *allow_failed_starts*, *history_options*=None)

class `pypesto.optimize.PyswarmsOptimizer` (*par_popsiz*: `float = 10`, *options*: `Optional[Dict] = None`)
Bases: `pypesto.optimize.optimizer.Optimizer`

Global optimization using pyswarms.

Package homepage: <https://pyswarms.readthedocs.io/en/latest/index.html>

Parameters

- **par_popsiz** – number of particles in the swarm, default value 10

- **options** – Optimizer options that are directly passed on to pyswarms. c1: cognitive parameter c2: social parameter w: inertia parameter Default values are (c1,c2,w) = (0.5, 0.3, 0.9)

Examples

Arguments that can be passed to options:

maxiter: used to calculate the maximal number of function evaluations. Default: 1000

__init__ (*par_popsiz*e: *float* = 10, *options*: *Optional[Dict]* = None)
Initialize base class.

is_least_squares ()
Check whether optimizer is a least squares optimizer.

minimize (*problem*, *x0*, *id*, *allow_failed_starts*, *history_options*=None)

class pypesto.optimize.**ScipyDifferentialEvolutionOptimizer** (*options*: *Optional[Dict]* = None)

Bases: pypesto.optimize.optimizer.Optimizer

Global optimization using scipy's differential evolution optimizer.

Package homepage: https://docs.scipy.org/doc/scipy/reference/generated/scipy.optimize.differential_evolution.html

Parameters options – Optimizer options that are directly passed on to scipy's optimizer.

Examples

Arguments that can be passed to options:

maxiter: used to calculate the maximal number of function evaluations by $\text{maxfevals} = (\text{maxiter} + 1) * \text{popsiz}$
 $* \text{len}(x)$ Default: 100

popsize: population size, default value 15

__init__ (*options*: *Optional[Dict]* = None)
Initialize base class.

is_least_squares ()
Check whether optimizer is a least squares optimizer.

minimize (*problem*, *x0*, *id*, *allow_failed_starts*, *history_options*=None)

class pypesto.optimize.**ScipyOptimizer** (*method*: *str* = 'L-BFGS-B', *tol*: *float* = 1e-09, *options*: *Optional[Dict]* = None)

Bases: pypesto.optimize.optimizer.Optimizer

Use the SciPy optimizers.

Find details on the optimizer and configuration options at: <https://docs.scipy.org/doc/scipy/reference/generated/scipy.optimize.minimize.html#scipy.optimize.minimize>

__init__ (*method*: *str* = 'L-BFGS-B', *tol*: *float* = 1e-09, *options*: *Optional[Dict]* = None)
Initialize base class.

get_default_options ()
Create default options specific for the optimizer.

is_least_squares ()
Check whether optimizer is a least squares optimizer.

minimize (*problem, x0, id, allow_failed_starts, history_options=None*)

`pypesto.optimize.minimize` (*problem: pypesto.problem.Problem, optimizer: Optional[pypesto.optimize.optimizer.Optimizer] = None, n_starts: int = 100, ids: Optional[Iterable[str]] = None, startpoint_method: Optional[Union[pypesto.startpoint.base.StartpointMethod, bool]] = None, result: Optional[pypesto.result.Result] = None, engine: Optional[pypesto.engine.base.Engine] = None, progress_bar: bool = True, options: Optional[pypesto.optimize.options.OptimizeOptions] = None, history_options: Optional[pypesto.objective.history.HistoryOptions] = None, filename: str = 'Auto') → pypesto.result.Result*

Do multistart optimization.

Parameters

- **problem** – The problem to be solved.
- **optimizer** – The optimizer to be used `n_starts` times.
- **n_starts** – Number of starts of the optimizer.
- **ids** – Ids assigned to the startpoints.
- **startpoint_method** – Method for how to choose start points. False means the optimizer does not require start points, e.g. for the ‘PyswarmOptimizer’.
- **result** – A result object to append the optimization results to. For example, one might append more runs to a previous optimization. If None, a new object is created.
- **engine** – Parallelization engine. Defaults to sequential execution on a `SingleCoreEngine`.
- **progress_bar** – Whether to display a progress bar.
- **options** – Various options applied to the multistart optimization.
- **history_options** – Optimizer history options.
- **filename** – Name of the hdf5 file, where the result will be saved. Default is “Auto”, in which case it will automatically generate a file named `year_month_day_optimization_result.hdf5`. Deactivate saving by setting filename to None.

Returns Result object containing the results of all multistarts in `result.optimize_result`.

Return type result

`pypesto.optimize.read_result_from_file` (*problem: pypesto.problem.Problem, history_options: pypesto.objective.history.HistoryOptions, identifier: str*)

Fill an `OptimizerResult` from history.

4.7 Profile

class `pypesto.profile.ProfileOptions` (*default_step_size: float = 0.01, min_step_size: float = 0.001, max_step_size: float = 1.0, step_size_factor: float = 1.25, delta_ratio_max: float = 0.1, ratio_min: float = 0.145, reg_points: int = 10, reg_order: int = 4, magic_factor_obj_value: float = 0.5*)

Bases: `dict`

Options for optimization based profiling.

Parameters

- **default_step_size** – Default step size of the profiling routine along the profile path (adaptive step lengths algorithms will only use this as a first guess and then refine the update).
- **min_step_size** – Lower bound for the step size in adaptive methods.
- **max_step_size** – Upper bound for the step size in adaptive methods.
- **step_size_factor** – Adaptive methods recompute the likelihood at the predicted point and try to find a good step length by a sort of line search algorithm. This factor controls step handling in this line search.
- **delta_ratio_max** – Maximum allowed drop of the posterior ratio between two profile steps.
- **ratio_min** – Lower bound for likelihood ratio of the profile, based on inverse chi2-distribution. The default 0.145 is slightly lower than the 95% quantile 0.1465 of a chi2 distribution with one degree of freedom.
- **reg_points** – Number of profile points used for regression in regression based adaptive profile points proposal.
- **reg_order** – Maximum degree of regression polynomial used in regression based adaptive profile points proposal.
- **magic_factor_obj_value** – There is this magic factor in the old profiling code which slows down profiling at small ratios (must be ≥ 0 and < 1).

```
__init__ (default_step_size: float = 0.01, min_step_size: float = 0.001, max_step_size: float = 1.0,  
         step_size_factor: float = 1.25, delta_ratio_max: float = 0.1, ratio_min: float = 0.145,  
         reg_points: int = 10, reg_order: int = 4, magic_factor_obj_value: float = 0.5)  
Initialize self. See help(type(self)) for accurate signature.
```

```
static create_instance (maybe_options: Union[pypesto.profile.options.ProfileOptions, Dict])  
                        → pypesto.profile.options.ProfileOptions  
Return a valid options object.
```

Parameters *maybe_options* (ProfileOptions or dict)–

```
class pypesto.profile.ProfilerResult (x_path: numpy.ndarray, fval_path: numpy.ndarray,  
                                     ratio_path: numpy.ndarray, gradnorm_path: Op-  
                                     tional[numpy.ndarray] = None, exitflag_path: Op-  
                                     tional[numpy.ndarray] = None, time_path: Op-  
                                     tional[numpy.ndarray] = None, time_total: float = 0.0,  
                                     n_fval: int = 0, n_grad: int = 0, n_hess: int = 0, mes-  
                                     sage: Optional[str] = None)
```

Bases: dict

The result of a profiler run.

The standardized return value from pypesto.profile, which can either be initialized from an OptimizerResult or from an existing ProfilerResult (in order to extend the computation).

Can be used like a dict.

x_path

The path of the best found parameters along the profile (Dimension: $n_{\text{par}} \times n_{\text{profile_points}}$)

fval_path

The function values, $\text{fun}(x)$, along the profile.

ratio_path

The ratio of the posterior function along the profile.

gradnorm_path

The gradient norm along the profile.

exitflag_path

The exitflags of the optimizer along the profile.

time_path

The computation time of the optimizer runs along the profile.

time_total

The total computation time for the profile.

n_fval

Number of function evaluations.

n_grad

Number of gradient evaluations.

n_hess

Number of Hessian evaluations.

message

Textual comment on the profile result.

Notes

Any field not supported by the profiler or the profiling optimizer is filled with None. Some fields are filled by pypesto itself.

__init__ (*x_path*: *numpy.ndarray*, *fval_path*: *numpy.ndarray*, *ratio_path*: *numpy.ndarray*, *gradnorm_path*: *Optional[numpy.ndarray]* = None, *exitflag_path*: *Optional[numpy.ndarray]* = None, *time_path*: *Optional[numpy.ndarray]* = None, *time_total*: *float* = 0.0, *n_fval*: *int* = 0, *n_grad*: *int* = 0, *n_hess*: *int* = 0, *message*: *Optional[str]* = None)
Initialize self. See help(type(self)) for accurate signature.

append_profile_point (*x*: *numpy.ndarray*, *fval*: *float*, *ratio*: *float*, *gradnorm*: *float* = nan, *time*: *float* = nan, *exitflag*: *float* = nan, *n_fval*: *int* = 0, *n_grad*: *int* = 0, *n_hess*: *int* = 0) → None
Append a new point to the profile path.

Parameters

- **x** – The parameter values.
- **fval** – The function value at *x*.
- **ratio** – The ratio of the function value at *x* by the optimal function value.
- **gradnorm** – The gradient norm at *x*.
- **time** – The computation time to find *x*.
- **exitflag** – The exitflag of the optimizer (useful if an optimization was performed to find *x*).
- **n_fval** – Number of function evaluations performed to find *x*.
- **n_grad** – Number of gradient evaluations performed to find *x*.
- **n_hess** – Number of Hessian evaluations performed to find *x*.

flip_profile () → None

Flip the profiling direction (left-right).

Profiling direction needs to be changed once (if the profile is new), or twice if we append to an existing profile. All profiling paths are flipped in-place.

```
pypesto.profile.approximate_parameter_profile(problem: pypesto.problem.Problem, result: pypesto.result.Result, profile_index:  
Optional[Iterable[int]] = None, profile_list: Optional[int] = None, result_index: int = 0, n_steps: int = 100)  
→ pypesto.result.Result
```

Calculate profile approximation.

Based on an approximation via a normal likelihood centered at the chosen optimal parameter value, with the covariance matrix being the Hessian or FIM.

Parameters

- **problem** – The problem to be solved.
- **result** – A result object to initialize profiling and to append the profiling results to. For example, one might append more profiling runs to a previous profile, in order to merge these. The existence of an optimization result is obligatory.
- **profile_index** – List with the profile indices to be computed (by default all of the free parameters).
- **profile_list** – Integer which specifies whether a call to the profiler should create a new list of profiles (default) or should be added to a specific profile list.
- **result_index** – Index from which optimization result profiling should be started (default: global optimum, i.e., index = 0).
- **n_steps** – Number of profile steps in each dimension.

Returns The profile results are filled into *result.profile_result*.

Return type result

```
pypesto.profile.calculate_approximate_ci(xs: numpy.ndarray, ratios: numpy.ndarray, confidence_ratio: float) → Tuple[float, float]
```

Calculate approximate confidence interval based on profile.

Interval bounds are linearly interpolated.

Parameters

- **xs** – The ordered parameter values along the profile for the coordinate of interest.
- **ratios** – The likelihood ratios corresponding to the parameter values.
- **confidence_ratio** – Minimum confidence ratio to base the confidence interval upon, as obtained via *pypesto.profile.chi2_quantile_to_ratio*.

Returns Bounds of the approximate confidence interval.

Return type lb, ub

```
pypesto.profile.chi2_quantile_to_ratio(alpha: float = 0.95, df: int = 1)
```

Compute profile likelihood threshold.

Transform lower tail probability *alpha* for a chi2 distribution with *df* degrees of freedom to a profile likelihood ratio threshold.

Parameters

- **alpha** – Lower tail probability, defaults to 95% interval.

- **df** – Degrees of freedom.

Returns Corresponds to a likelihood ratio.

Return type ratio

```

pypesto.profile.parameter_profile (problem:          pypesto.problem.Problem,      re-
                                sult:              pypesto.result.Result,          optimizer:
                                pypesto.optimize.optimizer.Optimizer, engine:      Op-
                                tional[pypesto.engine.base.Engine] = None, pro-
                                file_index:          Optional[Iterable[int]] = None, pro-
                                file_list:          Optional[int] = None, result_index: int
                                = 0, next_guess_method: Union[Callable, str] =
                                'adaptive_step_regression', profile_options:          Op-
                                tional[pypesto.profile.options.ProfileOptions] = None,
                                progress_bar: bool = True, filename: str = 'Auto') →
                                pypesto.result.Result

```

Call to do parameter profiling.

Parameters

- **problem** – The problem to be solved.
- **result** – A result object to initialize profiling and to append the profiling results to. For example, one might append more profiling runs to a previous profile, in order to merge these. The existence of an optimization result is obligatory.
- **optimizer** – The optimizer to be used along each profile.
- **engine** – The engine to be used.
- **profile_index** – List with the parameter indices to be profiled (by default all free indices).
- **profile_list** – Integer which specifies whether a call to the profiler should create a new list of profiles (default) or should be added to a specific profile list.
- **result_index** – Index from which optimization result profiling should be started (default: global optimum, i.e., index = 0).
- **next_guess_method** – Function handle to a method that creates the next starting point for optimization in profiling.
- **profile_options** – Various options applied to the profile optimization.
- **progress_bar** – Whether to display a progress bar.
- **filename** – Name of the hdf5 file, where the result will be saved. Default is “Auto”, in which case it will automatically generate a file named `year_month_day_profiling_result.hdf5`. Deactivate saving by setting filename to `None`.

Returns The profile results are filled into `result.profile_result`.

Return type result

```
pypesto.profile.validation_profile_significance(problem_full_data:
                                              pypesto.problem.Problem,
                                              result_training_data:
                                              pypesto.result.Result, result_full_data:
                                              Optional[pypesto.result.Result]
                                              = None, n_starts: Optional[int] = 1, optimizer: Optional[pypesto.optimize.optimizer.Optimizer]
                                              = None, engine: Optional[pypesto.engine.base.Engine] =
                                              None, lsq_objective: bool = False,
                                              return_significance: bool = True) →
                                              float
```

Compute significance of Validation Interval.

It is a confidence region/interval for a new validation experiment.¹ et al. (This method per default returns the significance = 1-alpha!)

The reasoning behind their approach is, that a validation data set is outside the validation interval, if fitting the full data set would lead to a fit θ_{new} , that does not contain the old fit θ_{train} in their (Profile-Likelihood) based parameter-confidence intervals. (I.e. the old fit would be rejected by the fit of the full data.)

This method returns the significance of the validation data set (where *result_full_data* is the objective function for fitting both data sets). I.e. the largest alpha, such that there is a validation region/interval such that the validation data set lies outside this Validation Interval with probability alpha. (If one is interested in the opposite, set *return_significance=False*.)

Parameters

- **problem_full_data** – pypesto.problem, such that the objective is the negative-log-likelihood of the training and validation data set.
- **result_training_data** – result object from the fitting of the training data set only.
- **result_full_data** – pypesto.result object that contains the result of fitting training and validation data combined.
- **n_starts** – number of starts for fitting the full data set (if result_full_data is not provided).
- **optimizer** – optimizer used for refitting the data (if result_full_data is not provided).
- **engine** – engine for refitting (if result_full_data is not provided).
- **lsq_objective** – indicates if the objective of problem_full_data corresponds to a nllh (False), or a chi² value (True).
- **return_significance** – indicates, if the function should return the significance (True) (i.e. the probability, that the new data set lies outside the Confidence Interval for the validation experiment, as given by the method), or the largest alpha, such that the validation experiment still lies within the Confidence Interval (False). I.e. alpha = 1-significance.

¹ Kreutz, Clemens, Raue, Andreas and Timmer, Jens. “Likelihood based observability analysis and confidence intervals for predictions of dynamic models”. BMC Systems Biology 2012/12. doi:10.1186/1752-0509-6-120

4.8 Sample

Draw samples from the distribution, with support for various samplers.

```
class pypesto.sample.AdaptiveMetropolisSampler (options: Optional[Dict] = None)
    Bases: pypesto.sample.metropolis.MetropolisSampler
    Metropolis-Hastings sampler with adaptive proposal covariance.

    __init__ (options: Optional[Dict] = None)
        Initialize self. See help(type(self)) for accurate signature.

    classmethod default_options ()
        Return the default options for the sampler.

    initialize (problem: pypesto.problem.Problem, x0: numpy.ndarray)
        Initialize the sampler.
```

```
class pypesto.sample.AdaptiveParallelTemperingSampler (internal_sampler:
    pypesto.sample.sampler.InternalSampler,
    betas: Optional[Sequence[float]] = None, n_chains: Optional[int] = None, options:
    Optional[Dict] = None)
    Bases: pypesto.sample.parallel_tempering.ParallelTemperingSampler
    Parallel tempering sampler with adaptive temperature adaptation.

    adjust_betas (i_sample: int, swapped: Sequence[bool])
        Update temperatures as in Vouden2016.

    classmethod default_options () → Dict
        Get default options for sampler.
```

```
class pypesto.sample.EmceeSampler (nwalkers: int = 1, sampler_args: Optional[dict] = None,
    run_args: Optional[dict] = None)
    Bases: pypesto.sample.sampler.Sampler
    Use emcee for sampling.

    Wrapper around https://emcee.readthedocs.io/en/stable/, see there for details.

    __init__ (nwalkers: int = 1, sampler_args: Optional[dict] = None, run_args: Optional[dict] = None)
        Initialize sampler.
```

Parameters

- **nwalkers** (*The number of walkers in the ensemble.*)–
- **sampler_args** – Further keyword arguments that are passed on to emcee. EnsembleSampler.__init__.
- **run_args** – Further keyword arguments that are passed on to emcee. EnsembleSampler.run_mcmc.

```
get_samples () → pypesto.sample.result.McmcPtResult
    Get the samples into the fitting pypesto format.

initialize (problem: pypesto.problem.Problem, x0: Union[numpy.ndarray, List[numpy.ndarray]])
    → None
    Initialize the sampler.
```

sample (*n_samples*: *int*, *beta*: *float* = 1.0) → *None*

Return the most recent sample state.

class `pypesto.sample.InternalSampler` (*options*: *Optional[Dict]* = *None*)

Bases: `pypesto.sample.sampler.Sampler`

Sampler to be used inside a parallel tempering sampler.

The last sample can be obtained via `get_last_sample` and set via `set_last_sample`.

abstract `get_last_sample`() → `pypesto.sample.sampler.InternalSample`

Get the last sample in the chain.

Returns The last sample in the chain in the exchange format.

Return type `internal_sample`

make_internal (*temper_lpost*: *bool*)

Allow the inner samplers to be used as inner samplers.

Can be called by parallel tempering samplers during initialization. Default: Do nothing.

Parameters `temper_lpost` – Whether to temperate the posterior or only the likelihood.

abstract `set_last_sample` (*sample*: `pypesto.sample.sampler.InternalSample`)

Set the last sample in the chain to the passed value.

Parameters `sample` – The sample that will replace the last sample in the chain.

class `pypesto.sample.McmcPtResult` (*trace_x*: *numpy.ndarray*, *trace_neglogpost*: *numpy.ndarray*,
trace_neglogprior: *numpy.ndarray*, *betas*: *Iterable[float]*,
burn_in: *Optional[int]* = *None*, *time*: *float* = 0.0,
auto_correlation: *Optional[float]* = *None*, *effective_sample_size*: *Optional[float]* = *None*, *message*:
Optional[str] = *None*)

Bases: `dict`

The result of a sampler run using Markov-chain Monte Carlo.

Currently result object of all supported samplers. Can be used like a dict.

Parameters

- **trace_x** (*[n_chain, n_iter, n_par]*) – Parameters.
- **trace_neglogpost** (*[n_chain, n_iter]*) – Negative log posterior values.
- **trace_neglogprior** (*[n_chain, n_iter]*) – Negative log prior values.
- **betas** (*[n_chain]*) – The associated inverse temperatures.
- **burn_in** (*[n_chain]*) – The burn in index.
- **time** (*[n_chain]*) – The computation time.
- **auto_correlation** (*[n_chain]*) – The estimated chain autocorrelation.
- **effective_sample_size** (*[n_chain]*) – The estimated effective sample size.
- **message** (*str*) – Textual comment on the profile result.
- **Here** –
- **denotes the number of chains** (*n_chain*) –
- **the number of** (*n_iter*) –
- **(i.e. (iterations))** –

- **chain length** (*the*) –
- **n_par** the number of parameters. (*and*) –

__init__ (*trace_x: numpy.ndarray, trace_neglogpost: numpy.ndarray, trace_neglogprior: numpy.ndarray, betas: Iterable[float], burn_in: Optional[int] = None, time: float = 0.0, auto_correlation: Optional[float] = None, effective_sample_size: Optional[float] = None, message: Optional[str] = None*)
Initialize self. See help(type(self)) for accurate signature.

class pypesto.sample.**MetropolisSampler** (*options: Optional[Dict] = None*)

Bases: pypesto.sample.sampler.InternalSampler

Simple Metropolis-Hastings sampler with fixed proposal variance.

__init__ (*options: Optional[Dict] = None*)
Initialize self. See help(type(self)) for accurate signature.

classmethod default_options ()
Return the default options for the sampler.

get_last_sample () → pypesto.sample.sampler.InternalSample
Get the last sample in the chain.

Returns The last sample in the chain in the exchange format.

Return type internal_sample

get_samples () → pypesto.sample.result.McmcPtResult
Get the samples into the fitting pypesto format.

initialize (*problem: pypesto.problem.Problem, x0: numpy.ndarray*)
Initialize the sampler.

make_internal (*temper_lpost: bool*)
Allow the inner samplers to be used as inner samplers.

Can be called by parallel tempering samplers during initialization. Default: Do nothing.

Parameters temper_lpost – Whether to temperate the posterior or only the likelihood.

sample (*n_samples: int, beta: float = 1.0*)
Load last recorded particle.

set_last_sample (*sample: pypesto.sample.sampler.InternalSample*)
Set the last sample in the chain to the passed value.

Parameters sample – The sample that will replace the last sample in the chain.

class pypesto.sample.**ParallelTemperingSampler** (*internal_sampler: pypesto.sample.sampler.InternalSampler, betas: Optional[Sequence[float]] = None, n_chains: Optional[int] = None, options: Optional[Dict] = None*)

Bases: pypesto.sample.sampler.Sampler

Simple parallel tempering sampler.

__init__ (*internal_sampler: pypesto.sample.sampler.InternalSampler, betas: Optional[Sequence[float]] = None, n_chains: Optional[int] = None, options: Optional[Dict] = None*)
Initialize self. See help(type(self)) for accurate signature.

adjust_betas (*i_sample: int, swapped: Sequence[bool]*)
Adjust temperature values. Default: Do nothing.

classmethod **default_options** () → Dict

Return the default options for the sampler.

get_samples () → `pypesto.sample.result.McmcPtResult`

Concatenate all chains.

initialize (*problem*: `pypesto.problem.Problem`, *x0*: `Union[numpy.ndarray, List[numpy.ndarray]]`)

Initialize all samplers.

sample (*n_samples*: `int`, *beta*: `float = 1.0`)

Sample and swap in between samplers.

swap_samples () → `Sequence[bool]`

Swap samples as in Vousden2016.

class `pypesto.sample.Pymc3Sampler` (*step_function*=None, ***kwargs*)

Bases: `pypesto.sample.sampler.Sampler`

Wrapper around Pymc3 samplers.

Parameters

- **step_function** – A pymc3 step function, e.g. NUTS, Slice. If not specified, pymc3 determines one automatically (preferable).
- ****kwargs** – Options are directly passed on to `pymc3.sample`.

__init__ (*step_function*=None, ***kwargs*)

Initialize self. See `help(type(self))` for accurate signature.

get_samples () → `pypesto.sample.result.McmcPtResult`

Convert result from Pymc3 to `McmcPtResult`.

initialize (*problem*: `pypesto.problem.Problem`, *x0*: `numpy.ndarray`)

Initialize the sampler.

Parameters

- **problem** – The problem for which to sample.
- **x0** – Should, but is not required to, be used as initial parameter.

sample (*n_samples*: `int`, *beta*: `float = 1.0`)

Sample the problem.

Parameters

- **n_samples** – Number of samples to be computed.
- **beta** – Inverse temperature for the log probability function.

classmethod **translate_options** (*options*)

Translate options and fill in defaults.

Parameters **options** – Options configuring the sampler.

class `pypesto.sample.Sampler` (*options*: `Optional[Dict] = None`)

Bases: `abc.ABC`

Sampler base class, not functional on its own.

The sampler maintains an internal chain, which is initialized in *initialize*, and updated in *sample*.

__init__ (*options*: `Optional[Dict] = None`)

Initialize self. See `help(type(self))` for accurate signature.

classmethod `default_options()` → Dict
Set/Get default options.

Returns Default sampler options.

Return type `default_options`

abstract `get_samples()` → `pypesto.sample.result.McmcPtResult`
Get the generated samples.

abstract `initialize(problem: pypesto.problem.Problem, x0: Union[numpy.ndarray, List[numpy.ndarray]])`

Initialize the sampler.

Parameters

- **problem** – The problem for which to sample.
- **x0** – Should, but is not required to, be used as initial parameter.

abstract `sample(n_samples: int, beta: float = 1.0)`
Perform sampling.

Parameters

- **n_samples** – Number of samples to generate.
- **beta** – Inverse of the temperature to which the system is elevated.

classmethod `translate_options(options)`
Translate options and fill in defaults.

Parameters `options` – Options configuring the sampler.

`pypesto.sample.auto_correlation(result: pypesto.result.Result) → float`
Calculate the autocorrelation of the MCMC chains.

Parameters `result` – The pyPESTO result object with filled sample result.

Returns Estimate of the integrated autocorrelation time of the MCMC chains.

Return type `auto_correlation`

`pypesto.sample.calculate_ci_mcmc_sample(result: pypesto.result.Result, ci_level: float = 0.95, exclude_burn_in: bool = True) → Tuple[numpy.ndarray, numpy.ndarray]`

Calculate parameter credibility intervals based on MCMC samples.

Parameters

- **result** – The pyPESTO result object with filled sample result.
- **ci_level** – Lower tail probability, defaults to 95% interval.

Returns Bounds of the MCMC percentile-based confidence interval.

Return type `lb, ub`

`pypesto.sample.calculate_ci_mcmc_sample_prediction(simulated_values: numpy.ndarray, ci_level: float = 0.95) → Tuple[numpy.ndarray, numpy.ndarray]`

Calculate prediction credibility intervals based on MCMC samples.

Parameters

- **simulated_values** – Simulated model states or model observables.

- **ci_level** – Lower tail probability, defaults to 95% interval.

Returns Bounds of the MCMC-based prediction confidence interval.

Return type lb, ub

`pypesto.sample.effective_sample_size` (*result*: `pypesto.result.Result`) → `float`

Calculate the effective sample size of the MCMC chains.

Parameters **result** – The pyPESTO result object with filled sample result.

Returns Estimate of the effective sample size of the MCMC chains.

Return type `ess`

`pypesto.sample.geweke_test` (*result*: `pypesto.result.Result`, *zscore*: `float = 2.0`) → `int`

Calculate the burn-in of MCMC chains.

Parameters

- **result** – The pyPESTO result object with filled sample result.
- **zscore** – The Geweke test threshold.

Returns Iteration where the first and the last fraction of the chain do not differ significantly regarding Geweke test -> Burn-In

Return type `burn_in`

`pypesto.sample.sample` (*problem*: `pypesto.problem.Problem`, *n_samples*: `int`, *sampler*: `Optional[pypesto.sample.sampler.Sampler]` = `None`, *x0*: `Optional[Union[numpy.ndarray, List[numpy.ndarray]]]` = `None`, *result*: `Optional[pypesto.result.Result]` = `None`, *filename*: `str` = `'Auto'`) → `pypesto.result.Result`

Call to do parameter sampling.

Parameters

- **problem** – The problem to be solved. If `None` is provided, a `pypesto.AdaptiveMetropolisSampler` is used.
- **n_samples** – Number of samples to generate.
- **sampler** – The sampler to perform the actual sampling.
- **x0** – Initial parameter for the Markov chain. If `None`, the best parameter found in optimization is used. Note that some samplers require an initial parameter, some may ignore it. `x0` can also be a list, to have separate starting points for parallel tempering chains.
- **result** – A result to write to. If `None` provided, one is created from the problem.
- **filename** – Name of the hdf5 file, where the result will be saved. Default is “Auto”, in which case it will automatically generate a file named `year_month_day_sampling_result.hdf5`. Deactivate saving by setting filename to `None`.

Returns A result with filled in sample_options part.

Return type `result`

4.9 Result

The `pypesto.Result` object contains all results generated by the `pypesto` components. It contains sub-results for optimization, profiling, sampling.

class `pypesto.result.OptimizeResult`

Bases: `object`

Result of the `pypesto.optimize.minimize()` function.

__init__ ()

Initialize self. See `help(type(self))` for accurate signature.

append (*optimizer_result: optimize.OptimizerResult*)

Append an optimizer result to the result object.

Parameters `optimizer_result` – The result of one (local) optimizer run.

as_dataframe (*keys=None*) → `pandas.core.frame.DataFrame`

Get as pandas DataFrame.

If `keys` is a list, return only the specified values, otherwise all.

as_list (*keys=None*) → Sequence

Get as list.

If `keys` is a list, return only the specified values.

Parameters `keys` (`list(str)`, *optional*) – Labels of the field to extract.

get_for_key (*key*) → `list`

Extract the list of values for the specified key as a list.

sort ()

Sort the optimizer results by function value `fval` (ascending).

class `pypesto.result.ProfileResult`

Bases: `object`

Result of the `profile()` function.

It holds a list of profile lists. Each profile list consists of a list of `ProfilerResult` objects, one for each parameter.

__init__ ()

Initialize self. See `help(type(self))` for accurate signature.

append_empty_profile_list () → `int`

Append an empty profile list to the list of profile lists.

Returns The index of the created profile list.

Return type `index`

append_profiler_result (*profiler_result: profile.ProfilerResult = None, profile_list: int = None*)

→ `None`
Append the profiler result to the profile list.

Parameters

- **profiler_result** – The result of one profiler run for a parameter, or `None` if to be left empty.
- **profile_list** – Index specifying the profile list to which we want to append. Defaults to the last list.

get_profiler_result (*i_par*: *int*, *profile_list*: *Optional[int] = None*)

Get the profiler result at parameter index *i_par* of *profile_list*.

Parameters

- **i_par** – Integer specifying the profile index.
- **profile_list** – Index specifying the profile list. Defaults to the last list.

set_profiler_result (*profiler_result*: *profile.ProfilerResult*, *i_par*: *int*, *profile_list*: *int = None*)
→ *None*

Write a profiler result to the result object.

Parameters

- **profiler_result** – The result of one (local) profiler run.
- **i_par** – Integer specifying the parameter index where to put *profiler_result*.
- **profile_list** – Index specifying the profile list. Defaults to the last list.

class `pypesto.result.Result` (*problem=None*)

Bases: `object`

Universal result object for pypesto.

The algorithms like optimize, profile, sample fill different parts of it.

problem

The problem underlying the results.

Type *pypesto.Problem*

optimize_result

The results of the optimizer runs.

profile_result

The results of the profiler run.

sample_result

The results of the sampler run.

__init__ (*problem=None*)

Initialize self. See `help(type(self))` for accurate signature.

class `pypesto.result.SampleResult`

Bases: `object`

Result of the `sample()` function.

__init__ ()

Initialize self. See `help(type(self))` for accurate signature.

4.10 Visualize

pypesto comes with various visualization routines. To use these, import `pypesto.visualize`.

class `pypesto.visualize.ReferencePoint` (*reference=None*, *x=None*, *fval=None*, *color=None*,
legend=None)

Bases: `dict`

Reference point for plotting.

Should contain a parameter value and an objective function value, may also contain a color and a legend.

Can be used like a dict.

x

Reference parameters.

Type ndarray

fval

Function value, fun(x), for reference parameters.

Type float

color

Color which should be used for reference point.

Type RGBA, optional

auto_color

flag indicating whether color for this reference point should be assigned automatically or whether it was assigned by user

Type boolean

legend

legend text for reference point

Type str

__init__ (*reference=None, x=None, fval=None, color=None, legend=None*)

Initialize self. See help(type(self)) for accurate signature.

`pypesto.visualize.assign_clustered_colors(vals, balance_alpha=True, highlight_global=True)`

Cluster and assign colors.

Parameters

- **vals** (*numeric list or array*) – List to be clustered and assigned colors.
- **balance_alpha** (*bool (optional)*) – Flag indicating whether alpha for large clusters should be reduced to avoid overplotting (default: True)
- **highlight_global** (*bool (optional)*) – flag indicating whether global optimum should be highlighted

Returns colors – One for each element in ‘vals’.

Return type list of RGBA

`pypesto.visualize.assign_clusters(vals)`

Find clustering.

Parameters **vals** (*numeric list or array*) – List to be clustered.

Returns

- **clust** (*numeric list*) – Indicating the corresponding cluster of each element from ‘vals’.
- **clustsize** (*numeric list*) – Size of clusters, length equals number of clusters.

`pypesto.visualize.assign_colors(vals, colors=None, balance_alpha=True, highlight_global=True)`

Assign colors or format user specified colors.

Parameters

- **vals** (*numeric list or array*) – List to be clustered and assigned colors.

- **colors** (*list*, or *RGBA*, *optional*) – list of colors, or single color
- **balance_alpha** (*bool* (*optional*)) – Flag indicating whether alpha for large clusters should be reduced to avoid overplotting (default: True)
- **highlight_global** (*bool* (*optional*)) – flag indicating whether global optimum should be highlighted

Returns **colors** – One for each element in ‘vals’.

Return type list of RGBA

```
pypesto.visualize.create_references (references=None,          x=None,          fval=None,
                                     color=None,             legend=None) →
                                     List[pypesto.visualize.reference_points.ReferencePoint]
```

Create a list of reference point objects from user inputs.

Parameters

- **references** (*ReferencePoint* or *dict* or *list*, *optional*) – Will be converted into a list of RefPoints
- **x** (*ndarray*, *optional*) – Parameter vector which should be used for reference point
- **fval** (*float*, *optional*) – Objective function value which should be used for reference point
- **color** (*RGBA*, *optional*) – Color which should be used for reference point.
- **legend** (*str*) – legend text for reference point

Returns **colors** – One for each element in ‘vals’.

Return type list of RGBA

```
pypesto.visualize.delete_nan_inf (fvals:  numpy.ndarray, x:  Optional[numpy.ndarray] =
                                     None, xdim:  Optional[int] = 1) → Tuple[numpy.ndarray,
                                     numpy.ndarray]
```

Delete nan and inf values in fvals.

If parameters ‘x’ are passed, also the corresponding entries are deleted.

Parameters

- **x** – array of parameters
- **fvals** – array of fval
- **xdim** – dimension of x, in case x dimension cannot be inferred

Returns

- **x** – array of parameters without nan or inf
- **fvals** – array of fval without nan or inf

```
pypesto.visualize.ensemble_crosstab_scatter_lowlevel (dataset:  numpy.ndarray,
                                                        component_labels:  Optional[Sequence[str]] = None,
                                                        **kwargs)
```

Plot cross-classification table of scatter plots for different coordinates.

Lowlevel routine for multiple UMAP and PCA plots, but can also be used to visualize, e.g., parameter traces across optimizer runs.

Parameters

- **dataset** – array of data points to be shown as scatter plot
- **component_labels** – labels for the x-axes and the y-axes

Returns A dictionary of plot axes.

Return type `axs`

```
pypesto.visualize.ensemble_identifiability(ensemble: pypesto.ensemble.ensemble.Ensemble,
                                           ax: Optional[matplotlib.axes._axes.Axes] =
                                           None, size: Optional[Tuple[float]] = (12, 6))
```

Visualize identifiability of parameter ensemble.

Plot an overview about how many parameters hit the parameter bounds based on a ensemble of parameters. confidence intervals/credible ranges are computed via the ensemble mean plus/minus 1 standard deviation. This highlevel routine expects a ensemble object as input.

Parameters

- **ensemble** – ensemble of parameter vectors (from `pypesto.ensemble`)
- **ax** – Axes object to use.
- **size** – Figure size (width, height) in inches. Is only applied when no ax object is specified

Returns `ax` – The plot axes.

Return type `matplotlib.Axes`

```
pypesto.visualize.ensemble_scatter_lowlevel(dataset, ax: Optional[matplotlib.axes._axes.Axes] =
                                              None, size: Optional[Tuple[float]] =
                                              (12, 6), x_label: str = 'component 1',
                                              y_label: str = 'component 2', color_by: Optional[Sequence[float]] =
                                              None, color_map: str = 'viridis', background_color: Tuple[
                                              float, float, float, float] = (0.0, 0.0, 0.0, 1.0),
                                              marker_type: str = '.', scatter_size: float = 0.5,
                                              invert_scatter_order: bool = False)
```

Create a scatter plot.

Parameters

- **dataset** – array of data points in reduced dimension
- **ax** – Axes object to use.
- **size** – Figure size (width, height) in inches. Is only applied when no ax object is specified
- **x_label** – The x-axis label
- **y_label** – The y-axis label
- **color_by** – A sequence/list of floats, which specify the color in the colormap
- **color_map** – A colormap name known to pyplot
- **background_color** – Background color of the axes object (defaults to black)
- **marker_type** – Type of plotted markers
- **scatter_size** – Size of plotted markers
- **invert_scatter_order** – Specifies the order of plotting the scatter points, can be important in case of overplotting

Returns `ax` – The plot axes.

Return type `matplotlib.Axes`

```
pypesto.visualize.optimization_run_properties_one_plot(results:  
    pypesto.result.Result,  
    properties_to_plot: Optional[List[str]] = None,  
    size: Tuple[float, float] = (18.5, 10.5), start_indices:  
    Optional[Union[int, Iterable[int]]] = None, colors:  
    Optional[Union[List[float], List[List[float]]]] =  
    None, legends: Optional[Union[str, List[str]]]  
    = None, plot_type: str = 'line') → matplotlib.axes._axes.Axes
```

Plot stats for all properties specified in `properties_to_plot` on one plot.

Parameters

- **results** – Optimization result obtained by ‘optimize.py’ or list of those
- **properties_to_plot** – Optimization run properties that should be plotted
- **size** – Figure size (width, height) in inches. Is only applied when no ax object is specified
- **start_indices** – List of integers specifying the multistarts to be plotted or int specifying up to which start index should be plotted
- **colors** – List of RGBA colors (one color per property in `properties_to_plot`), or single RGBA color. If not set and one result, clustering is done and colors are assigned automatically
- **legends** – Labels, one label per optimization property
- **plot_type** – Specifies plot type. Possible values: ‘line’ and ‘hist’

Returns The plot axes.

Return type `ax`

Examples

```
optimization_properties_per_multistart( result1, properties_to_plot=['time'], colors=[.5, .9, .9, .3])
```

```
optimization_properties_per_multistart( result1, properties_to_plot=['time', 'n_grad'], colors=[[.5, .9, .9,  
.3], [.2, .1, .9, .5]])
```

```

pypesto.visualize.optimization_run_properties_per_multistart (results:
    Union[pypesto.result.Result,
    Sequence[pypesto.result.Result]],
    properties_to_plot:
    Optional[List[str]]
    = None, size:
    Tuple[float, float]
    = (18.5, 10.5),
    start_indices: Optional[Union[int,
    Iterable[int]]] =
    None, colors: Optional[Union[List[float],
    List[List[float]]]]
    = None, legends: Optional[Union[str,
    List[str]]] =
    None, plot_type:
    str = 'line')
    → Dict[str, matplotlib.axes._subplots.AxesSubplot]

```

One plot per optimization property in `properties_to_plot`.

Parameters

- **results** – Optimization result obtained by ‘optimize.py’ or list of those
- **properties_to_plot** – Optimization run properties that should be plotted
- **size** – Figure size (width, height) in inches. Is only applied when no ax object is specified
- **start_indices** – List of integers specifying the multistarts to be plotted or int specifying up to which start index should be plotted
- **colors** – List of RGBA colors (one color per result in results), or single RGBA color. If not set and one result, clustering is done and colors are assigned automatically
- **legends** – Labels for line plots, one label per result object
- **plot_type** – Specifies plot type. Possible values: ‘line’ and ‘hist’

Returns

- *ax*
- *The plot axes.*

Examples

```

optimization_properties_per_multistart( result1, properties_to_plot=['time'], colors=[.5, .9, .9, .3])
optimization_properties_per_multistart( [result1, result2], properties_to_plot=['time'], colors=[[.5, .9, .9,
.3], [.2, .1, .9, .5]])
optimization_properties_per_multistart( result1, properties_to_plot=['time', 'n_grad'], colors=[.5, .9, .9,
.3])
optimization_properties_per_multistart( [result1, result2], properties_to_plot=['time', 'n_fval'], col-
ors=[[.5, .9, .9, .3], [.2, .1, .9, .5]])

```

```

pypesto.visualize.optimization_run_property_per_multistart (results:
    Union[pypesto.result.Result,
    Se-
    quence[pypesto.result.Result]],
    opt_run_property:
    str, axes: Op-
    tional[matplotlib.axes._axes.Axes]
    = None, size: Tu-
    ple[float, float]
    = (18.5, 10.5),
    start_indices: Op-
    tional[Union[int,
    Iterable[int]]] =
    None, colors: Op-
    tional[Union[List[float],
    List[List[float]]]] =
    None, legends: Op-
    tional[Union[str,
    List[str]]] = None,
    plot_type: str =
    'line') → mat-
    plotlib.axes._axes.Axes

```

Plot stats for an optimization run property specified by `opt_run_property`.

It is possible to plot a histogram or a line plot. In a line plot, on the x axis are the numbers of the multistarts, where the multistarts are ordered with respect to a function value. On the y axis of the line plot the value of the corresponding parameter for each multistart is displayed.

Parameters

- **opt_run_property** – optimization run property to plot. One of the ‘time’, ‘n_fval’, ‘n_grad’, ‘n_hess’, ‘n_res’, ‘n_sres’
- **results** – Optimization result obtained by ‘optimize.py’ or list of those
- **axes** – Axes object to use
- **size** – Figure size (width, height) in inches. Is only applied when no ax object is specified
- **start_indices** – List of integers specifying the multistarts to be plotted or int specifying up to which start index should be plotted
- **colors** – List of RGBA colors (one color per result in results), or single RGBA color. If not set and one result, clustering is done and colors are assigned automatically
- **legends** – Labels for line plots, one label per result object
- **plot_type** – Specifies plot type. Possible values: ‘line’, ‘hist’, ‘both’

Returns The plot axes.

Return type `ax`

```
pypesto.visualize.optimizer_convergence(result: pypesto.result.Result, ax: Optional[matplotlib.axes._axes.Axes] = None, xscale: str = 'symlog', yscale: str = 'log', size: Tuple[float] = (18.5, 10.5)) → matplotlib.axes._axes.Axes
```

Visualize to help spotting convergence issues.

Scatter plot of function values and gradient values at the end of optimization. Optimizer exit-message is encoded by color. Can help identifying convergence issues in optimization and guide tolerance refinement etc.

Parameters

- **result** – Optimization result obtained by ‘optimize.py’
- **ax** – Axes object to use.
- **size** – Figure size (width, height) in inches. Is only applied when no ax object is specified
- **xscale** – Scale for x-axis
- **yscale** – Scale for y-axis

Returns `ax` – The plot axes.

Return type `matplotlib.Axes`

```
pypesto.visualize.optimizer_history(results, ax=None, size=(18.5, 10.5), trace_x='steps', trace_y='fval', scale_y='log10', offset_y=None, colors=None, y_limits=None, start_indices=None, reference=None, legends=None)
```

Plot history of optimizer.

Can plot either the history of the cost function or of the gradient norm, over either the optimizer steps or the computation time.

Parameters

- **results** (`pypesto.Result` or `list`) – Optimization result obtained by ‘optimize.py’ or list of those
- **ax** (`matplotlib.Axes`, *optional*) – Axes object to use.
- **size** (`tuple`, *optional*) – Figure size (width, height) in inches. Is only applied when no ax object is specified
- **trace_x** (`str`, *optional*) – What should be plotted on the x-axis? Possibilities: ‘time’, ‘steps’ Default: ‘steps’
- **trace_y** (`str`, *optional*) – What should be plotted on the y-axis? Possibilities: ‘fval’, ‘gradnorm’, ‘stepsize’ Default: ‘fval’
- **scale_y** (`str`, *optional*) – May be logarithmic or linear (‘log10’ or ‘lin’)
- **offset_y** (`float`, *optional*) – Offset for the y-axis-values, as these are plotted on a log10-scale Will be computed automatically if necessary
- **colors** (`list`, or `RGBA`, *optional*) – list of colors, or single color or list of colors for plotting. If not set, clustering is done and colors are assigned automatically
- **y_limits** (`float` or `ndarray`, *optional*) – maximum value to be plotted on the y-axis, or y-limits

- **start_indices** (*list or int*) – list of integers specifying the multistart to be plotted or int specifying up to which start index should be plotted
- **reference** (*list, optional*) – List of reference points for optimization results, containing at least a function value fval
- **legends** (*list or str*) – Labels for line plots, one label per result object

Returns **ax** – The plot axes.

Return type matplotlib.Axes

```
pypesto.visualize.optimizer_history_lowlevel (vals,          scale_y='log10',          col-
                                             ors=None,      ax=None,      size=(18.5,
                                             10.5),      x_label='Optimizer      steps',
                                             y_label='Objective      value',      leg-
                                             end_text=None)
```

Plot optimizer history using list of numpy arrays.

Parameters

- **vals** (*list of numpy arrays*) – list of 2xn-arrays (x_values and y_values of the trace)
- **scale_y** (*str, optional*) – May be logarithmic or linear ('log10' or 'lin')
- **colors** (*list, or RGBA, optional*) – list of colors, or single color color or list of colors for plotting. If not set, clustering is done and colors are assigned automatically
- **ax** (*matplotlib.Axes, optional*) – Axes object to use.
- **size** (*tuple, optional*) – see waterfall
- **x_label** (*str*) – label for x-axis
- **y_label** (*str*) – label for y-axis
- **legend_text** (*str*) – Label for line plots

Returns **ax** – The plot axes.

Return type matplotlib.Axes

```
pypesto.visualize.parameter_hist (result: pypesto.result.Result, parameter_name: str, bins:
                                   Union[int, str] = 'auto', ax: Optional[matplotlib.Axes]
                                   = None, size: Optional[Tuple[float]] = (18.5, 10.5),
                                   color: Optional[List[float]] = None, start_indices: Op-
                                   tional[Union[int, List[int]]] = None)
```

Plot parameter values as a histogram.

Parameters

- **result** – Optimization result obtained by 'optimize.py'
- **parameter_name** – The name of the parameter that should be plotted
- **bins** – Specifies bins of the histogram
- **ax** – Axes object to use
- **size** – Figure size (width, height) in inches. Is only applied when no ax object is specified
- **color** – RGBA color.
- **start_indices** – List of integers specifying the multistarts to be plotted or int specifying up to which start index should be plotted

Returns The plot axes.

Return type `ax`

```

pypesto.visualize.parameters (results: Union[pypesto.result.Result, Sequence[pypesto.result.Result]],
                               ax: Optional[matplotlib.axes._axes.Axes] = None,
                               parameter_indices: Union[str, Sequence[int]] = 'free_only',
                               lb: Optional[Union[numpy.ndarray, List[float]]] = None,
                               ub: Optional[Union[numpy.ndarray, List[float]]] = None,
                               size: Optional[Tuple[float, float]] = None,
                               reference: Optional[List[pypesto.visualize.reference_points.ReferencePoint]] = None,
                               colors: Optional[Union[List[float], List[List[float]]]] = None,
                               legends: Optional[Union[str, List[str]]] = None,
                               balance_alpha: bool = True,
                               start_indices: Optional[Union[int, Iterable[int]]] = None,
                               scale_to_interval: Optional[Tuple[float, float]] = None)
    → matplotlib.axes._axes.Axes

```

Plot parameter values.

Parameters

- **results** – Optimization result obtained by ‘optimize.py’ or list of those
- **ax** – Axes object to use.
- **parameter_indices** – Specifies which parameters should be plotted. Allowed string values are ‘all’ (both fixed and free parameters will be plotted) and ‘free_only’ (only free parameters will be plotted)
- **lb** – If not None, override result.problem.lb, problem.problem.ub. Dimension either result.problem.dim or result.problem.dim_full.
- **ub** – If not None, override result.problem.lb, problem.problem.ub. Dimension either result.problem.dim or result.problem.dim_full.
- **size** – Figure size (width, height) in inches. Is only applied when no ax object is specified
- **reference** – List of reference points for optimization results, containing at least a function value fval
- **colors** – list of RGBA colors, or single RGBA color If not set, clustering is done and colors are assigned automatically
- **legends** – Labels for line plots, one label per result object
- **balance_alpha** – Flag indicating whether alpha for large clusters should be reduced to avoid overplotting (default: True)
- **start_indices** – list of integers specifying the multistarts to be plotted or int specifying up to which start index should be plotted
- **scale_to_interval** – Tuple of bounds to which to scale all parameter values and bounds, or None to use bounds as determined by lb, ub.

Returns The plot axes.

Return type `ax`

```
pypesto.visualize.parameters_lowlevel(xs: Sequence[Union[numpy.ndarray, List[float]]],
                                     fvals: Union[numpy.ndarray, List[float]], lb: Op-
                                     tional[Union[numpy.ndarray, List[float]]] = None,
                                     ub: Optional[Union[numpy.ndarray, List[float]]] =
                                     None, x_labels: Optional[Iterable[str]] = None, ax:
                                     Optional[matplotlib.axes._axes.Axes] = None, size:
                                     Optional[Tuple[float, float]] = None, colors: Op-
                                     tional[Sequence[Union[numpy.ndarray, List[float]]]]
                                     = None, linestyle: str = '-', legend_text: Optional[str]
                                     = None, balance_alpha: bool = True) → mat-
                                     plotlib.axes._axes.Axes
```

Plot parameters plot using list of parameters.

Parameters

- **xs** – Including optimized parameters for each startpoint. Shape: (n_starts, dim).
- **fvals** – Function values. Needed to assign cluster colors.
- **lb** – The lower and upper bounds.
- **ub** – The lower and upper bounds.
- **x_labels** – Labels to be used for the parameters.
- **ax** – Axes object to use.
- **size** – see parameters
- **colors** – One for each element in ‘fvals’.
- **linestyle** – linestyle argument for parameter plot
- **legend_text** – Label for line plots
- **balance_alpha** – Flag indicating whether alpha for large clusters should be reduced to avoid overplotting (default: True)

Returns The plot axes.

Return type `ax`

```
pypesto.visualize.process_offset_y(offset_y: Optional[float], scale_y: str, min_val: float) →
                                     float
```

Compute offset for y-axis, depend on user settings.

Parameters

- **offset_y** – value for offsetting the later plotted values, in order to ensure positivity if a semilog-plot is used
- **scale_y** – Can be ‘lin’ or ‘log10’, specifying whether values should be plotted on linear or on log10-scale
- **min_val** – Smallest value to be plotted

Returns **offset_y** – value for offsetting the later plotted values, in order to ensure positivity if a semilog-plot is used

Return type `float`

```
pypesto.visualize.process_result_list(results, colors=None, legends=None)
```

Assign colors and legends to a list of results, check user provided lists.

Parameters

- **results** (*list* or `pypesto.Result`) – list of `pypesto.Result` objects or a single `pypesto.Result`
- **colors** (*list*, *optional*) – list of RGBA colors
- **legends** (*str* or *list*) – labels for line plots

Returns

- **results** (*list of pypesto.Result*) – list of `pypesto.Result` objects
- **colors** (*list of RGBA*) – One for each element in ‘results’.
- **legends** (*list of str*) – labels for line plots

`pypesto.visualize.process_y_limits` (*ax*, *y_limits*)

Apply user specified limits of y-axis.

Parameters

- **ax** (`matplotlib.Axes`, *optional*) – Axes object to use.
- **y_limits** (`ndarray`) – *y_limits*, minimum and maximum, for current axes object

Returns *ax* – Axes object to use.

Return type `matplotlib.Axes`, *optional*

`pypesto.visualize.profile_cis` (*result*: `pypesto.result.Result`, *confidence_level*: `float` = 0.95, *profile_indices*: `Optional[Sequence[int]]` = `None`, *profile_list*: `int` = 0, *color*: `Union[str, tuple]` = ‘C0’, *show_bounds*: `bool` = `False`, *ax*: `Optional[matplotlib.axes._axes.Axes]` = `None`) → `matplotlib.axes._axes.Axes`

Plot approximate confidence intervals based on profiles.

Parameters

- **result** – The result object after profiling.
- **confidence_level** – The confidence level in (0,1), which is translated to an approximate threshold assuming a chi2 distribution, using `pypesto.profile.chi2_quantile_to_ratio`.
- **profile_indices** – List of integer values specifying which profiles should be plotted. Defaults to the indices for which profiles were generated in profile list *profile_list*.
- **profile_list** – Index of the profile list to be used.
- **color** – Main plot color.
- **show_bounds** – Whether to show, and extend the plot to, the lower and upper bounds.
- **ax** – Axes object to use. Default: Create a new one.

`pypesto.visualize.profile_lowlevel` (*fvals*, *ax*=`None`, *size*: `Tuple[float, float]` = (18.5, 6.5), *color*=`None`, *legend_text*: `Optional[str]` = `None`, *show_bounds*: `bool` = `False`, *lb*: `Optional[float]` = `None`, *ub*: `Optional[float]` = `None`)

Lowlevel routine for plotting one profile, working with a numpy array only.

Parameters

- **fvals** (*numeric list or array*) – Values to plot.
- **ax** (`matplotlib.Axes`, *optional*) – Axes object to use.
- **size** (`tuple`, *optional*) – Figure size (width, height) in inches. Is only applied when no ax object is specified.

- **color** (*RGBA, optional*) – Color for profiles in plot.
- **legend_text** (*str*) – Label for line plots.
- **show_bounds** – Whether to show, and extend the plot to, the lower and upper bounds.
- **lb** – Lower bound.
- **ub** – Upper bound.

Returns **ax** – The plot axes.

Return type matplotlib.Axes

```
pypesto.visualize.profiles (results: Union[pypesto.result.Result,
                                         sequence[pypesto.result.Result]],
                           ax=None,
                           file_indices: Optional[Sequence[int]] = None,
                           size: Sequence[float] = (18.5, 6.5),
                           reference: Optional[Union[pypesto.visualize.reference_points.ReferencePoint,
                                                       Sequence[pypesto.visualize.reference_points.ReferencePoint]]]
                                   = None,
                           colors=None,
                           legends: Optional[Sequence[str]] = None,
                           x_labels: Optional[Sequence[str]] = None,
                           profile_list_ids: Union[int, Sequence[int]] = 0,
                           ratio_min: float = 0.0,
                           show_bounds: bool = False)
```

Plot classical 1D profile plot.

Using the posterior, e.g. Gaussian like profile.

Parameters

- **results** (*list or pypesto.Result*) – List of or single *pypesto.Result* after profiling.
- **ax** (*list of matplotlib.Axes, optional*) – List of axes objects to use.
- **profile_indices** (*list of integer values*) – List of integer values specifying which profiles should be plotted.
- **size** (*tuple, optional*) – Figure size (width, height) in inches. Is only applied when no ax object is specified.
- **reference** (*list, optional*) – List of reference points for optimization results, containing at least a function value fval.
- **colors** (*list, or RGBA, optional*) – List of colors, or single color.
- **legends** (*list or str, optional*) – Labels for line plots, one label per result object.
- **x_labels** (*list of str*) – Labels for parameter value axes (e.g. parameter names).
- **profile_list_ids** (*int or list of ints, optional*) – Index or list of indices of the profile lists to be used for profiling.
- **ratio_min** – Minimum ratio below which to cut off.
- **show_bounds** – Whether to show, and extend the plot to, the lower and upper bounds.

Returns **ax** – The plot axes.

Return type matplotlib.Axes

```
pypesto.visualize.profiles_lowlevel(fvals, ax=None, size: Tuple[float, float] = (18.5, 6.5), color=None, legend_text: Optional[str] = None, x_labels=None, show_bounds: bool = False, lb_full=None, ub_full=None)
```

Lowlevel routine for profile plotting.

Working with a list of arrays only, opening different axes objects in case.

Parameters

- **fvals** (*numeric list or array*) – Values to plot.
- **ax** (*list of matplotlib.Axes, optional*) – List of axes object to use.
- **size** (*tuple, optional*) – Figure size (width, height) in inches. Is only applied when no ax object is specified.
- **size** – Figure size (width, height) in inches. Is only applied when no ax object is specified.
- **color** (*RGBA, optional*) – Color for profiles in plot.
- **legend_text** (*List[str]*) – Label for line plots.
- **legend_text** – Label for line plots.
- **show_bounds** – Whether to show, and extend the plot to, the lower and upper bounds.
- **lb_full** – Lower bound.
- **ub_full** – Upper bound.

Returns **ax** – The plot axes.

Return type matplotlib.Axes

```
pypesto.visualize.projection_scatter_pca(pca_coordinates: numpy.ndarray, components: Sequence[int] = (0, 1), **kwargs)
```

Plot a scatter plot for PCA coordinates.

Creates either one or multiple scatter plots, depending on the number of coordinates passed to it.

Parameters

- **pca_coordinates** – array of pca coordinates (returned as first output by the routine `get_pca_representation`) to be shown as scatter plot
- **components** – Components to be plotted (corresponds to columns of `pca_coordinates`)

Returns Either one axes object, or a dictionary of plot axes (depending on the number of coordinates passed)

Return type `axes`

```
pypesto.visualize.projection_scatter_umap(umap_coordinates: numpy.ndarray, components: Sequence[int] = (0, 1), **kwargs)
```

Plot a scatter plots for UMAP coordinates.

Creates either one or multiple scatter plots, depending on the number of coordinates passed to it.

Parameters

- **umap_coordinates** – array of umap coordinates (returned as first output by the routine `get_umap_representation`) to be shown as scatter plot
- **components** – Components to be plotted (corresponds to columns of `umap_coordinates`)

Returns Either one axes object, or a dictionary of plot axes (depending on the number of coordinates passed)

Return type `axs`

```
pypesto.visualize.projection_scatter_umap_original(umap_object: None, color_by:
                                                    Optional[Sequence[float]] =
                                                    None, components: Sequence[int]
                                                    = (0, 1), **kwargs)
```

See `projection_scatter_umap` for more documentation.

Wrapper around `umap.plot.points`. Similar to `projection_scatter_umap`, but uses the original plotting routine from `umap.plot`.

Parameters

- **umap_object** – umap object (returned as second output by `get_umap_representation`) to be shown as scatter plot
- **color_by** – A sequence/list of floats, which specify the color in the colormap
- **components** – Components to be plotted (corresponds to columns of `umap_coordinates`)

Returns `ax` – The plot axes.

Return type `matplotlib.Axes`

```
pypesto.visualize.sampling_1d_marginals(result: pypesto.result.Result, i_chain: int = 0,
                                       par_indices: Optional[Sequence[int]] = None,
                                       stepsize: int = 1, plot_type: str = 'both', bw: str
                                       = 'scott', subtitle: Optional[str] = None, size: Op-
                                       tional[Tuple[float, float]] = None)
```

Plot marginals.

Parameters

- **result** – The pyPESTO result object with filled sample result.
- **i_chain** – Which chain to plot. Default: First chain.
- **par_indices** (*list of integer values*) – List of integer values specifying which parameters to plot. Default: All parameters are shown.
- **stepsize** – Only one in *stepsize* values is plotted.
- **plot_type** (*{'hist' | 'kde' | 'both'}*) – Specify whether to plot a histogram ('hist'), a kernel density estimate ('kde'), or both ('both').
- **bw** (*{'scott', 'silverman' | scalar | pair of scalars}*) – Kernel bandwidth method.
- **subtitle** – Figure super title.
- **size** – Figure size in inches.

Returns `matplotlib-axes`

Return type `ax`

```
pypesto.visualize.sampling_fval_traces(result: pypesto.result.Result, i_chain: int =
                                       0, full_trace: bool = False, stepsize: int =
                                       1, title: Optional[str] = None, size: Op-
                                       tional[Tuple[float, float]] = None, ax: Op-
                                       tional[matplotlib.axes._axes.Axes] = None)
```

Plot log-posterior (=function value) over iterations.

Parameters

- **result** – The pyPESTO result object with filled sample result.

- **i_chain** – Which chain to plot. Default: First chain.
- **full_trace** – Plot the full trace including warm up. Default: False.
- **stepsize** – Only one in *stepsize* values is plotted.
- **title** – Axes title.
- **size** (*ndarray*) – Figure size in inches.
- **ax** – Axes object to use.

Returns The plot axes.

Return type `ax`

```
pypesto.visualize.sampling_parameter_cis (result: pypesto.result.Result, alpha: Optional[Sequence[int]] = None, step: float = 0.05, show_median: bool = True, title: Optional[str] = None, size: Optional[Tuple[float, float]] = None, ax: Optional[matplotlib.axes._axes.Axes] = None) → matplotlib.axes._axes.Axes
```

Plot MCMC-based parameter credibility intervals.

Parameters

- **result** – The pyPESTO result object with filled sample result.
- **alpha** – List of lower tail probabilities, defaults to 95% interval.
- **step** – Height of boxes for projectile plot, defaults to 0.05.
- **show_median** – Plot the median of the MCMC chain. Default: True.
- **title** – Axes title.
- **size** (*ndarray*) – Figure size in inches.
- **ax** – Axes object to use.

Returns The plot axes.

Return type `ax`

```
pypesto.visualize.sampling_parameter_traces (result: pypesto.result.Result, i_chain: int = 0, par_indices: Optional[Sequence[int]] = None, full_trace: bool = False, stepsize: int = 1, use_problem_bounds: bool = True, subtitle: Optional[str] = None, size: Optional[Tuple[float, float]] = None, ax: Optional[matplotlib.axes._axes.Axes] = None)
```

Plot parameter values over iterations.

Parameters

- **result** – The pyPESTO result object with filled sample result.
- **i_chain** – Which chain to plot. Default: First chain.
- **par_indices** (*list of integer values*) – List of integer values specifying which parameters to plot. Default: All parameters are shown.
- **full_trace** – Plot the full trace including warm up. Default: False.
- **stepsize** – Only one in *stepsize* values is plotted.

- **use_problem_bounds** – Defines if the y-limits shall be the lower and upper bounds of parameter estimation problem.
- **suptitle** – Figure supitle.
- **size** – Figure size in inches.
- **ax** – Axes object to use.

Returns The plot axes.

Return type `ax`

```
pypesto.visualize.sampling_prediction_trajectories(ensemble_prediction:
    pypesto.ensemble.ensemble.EnsemblePrediction,
    levels: Union[float, Sequence[float]], title: Optional[str] = None, size:
    Optional[Tuple[float, float]] = None, axes: Optional[matplotlib.axes._axes.Axes]
    = None, labels: Optional[Dict[str, str]] = None, axis_label_padding:
    int = 50, groupby: str = 'condition', condition_gap:
    float = 0.01, condition_ids: Optional[Sequence[str]]
    = None, output_ids: Optional[Sequence[str]] = None,
    weighting: bool = False) → matplotlib.axes._axes.Axes
```

Visualize prediction trajectory of an EnsemblePrediction.

Plot MCMC-based prediction credibility intervals for the model states or outputs. One or various credibility levels can be depicted. Plots are grouped by condition.

Parameters

- **result** – The pyPESTO result object with filled sample result.
- **levels** – Credibility levels, e.g. [95] for a 95% credibility interval. See the `_get_level_percentiles()` method for a description of how these levels are handled, and current limitations.
- **title** – Axes title.
- **size** (*ndarray*) – Figure size in inches.
- **axes** – Axes object to use.
- **labels** – Keys should be ensemble output IDs, values should be the desired label for that output. Defaults to output IDs.
- **axis_label_padding** – Pixels between axis labels and plots.
- **groupby** – Group plots by `pypesto.predict.constants.OUTPUT` or `pypesto.predict.constants.CONDITION`.
- **condition_gap** – Gap between conditions when `groupby == pypesto.predict.constants.CONDITION`.
- **condition_ids** – If provided, only data for the provided condition IDs will be plotted.
- **output_ids** – If provided, only data for the provided output IDs will be plotted.

- **weighting** – Whether weights should be used for trajectory.

Returns The plot axes.

Return type axes

```
pypesto.visualize.sampling_scatter (result: pypesto.result.Result, i_chain: int = 0, stepsize: int = 1,
                                     subtitle: Optional[str] = None, diag_kind: str = 'kde',
                                     size: Optional[Tuple[float, float]] = None)
```

Parameter scatter plot.

Parameters

- **result** – The pyPESTO result object with filled sample result.
- **i_chain** – Which chain to plot. Default: First chain.
- **stepsize** – Only one in *stepsize* values is plotted.
- **subtitle** – Figure super title.
- **diag_kind** – Visualization mode for marginal densities {‘auto’, ‘hist’, ‘kde’, None}
- **size** – Figure size in inches.

Returns The plot axes.

Return type ax

```
pypesto.visualize.waterfall (results: Union[pypesto.result.Result, Sequence[pypesto.result.Result]],
                              ax: Optional[matplotlib.axes._axes.Axes] = None, size: Optional[Tuple[float]] = (18.5, 10.5),
                              y_limits: Optional[Tuple[float]] = None, scale_y: Optional[str] = 'log10',
                              offset_y: Optional[float] = None, start_indices: Optional[Sequence[int], int] = None,
                              reference: Optional[Sequence[pypesto.visualize.reference_points.ReferencePoint]] = None,
                              colors: Optional[Union[Tuple[float, float, float, float], Sequence[Tuple[float, float, float, float]]]] = None,
                              legends: Optional[Union[Sequence[str], str]] = None)
```

Plot waterfall plot.

Parameters

- **results** – Optimization result obtained by ‘optimize.py’ or list of those
- **ax** (*matplotlib.Axes*, *optional*) – Axes object to use.
- **size** – Figure size (width, height) in inches. Is only applied when no ax object is specified
- **y_limits** (*float* or *ndarray*, *optional*) – maximum value to be plotted on the y-axis, or y-limits
- **scale_y** – May be logarithmic or linear (‘log10’ or ‘lin’)
- **offset_y** – offset for the y-axis, if it is supposed to be in log10-scale
- **start_indices** – Integers specifying the multistart to be plotted or int specifying up to which start index should be plotted
- **reference** – Reference points for optimization results, containing at least a function value fval
- **colors** – Colors or single color for plotting. If not set, clustering is done and colors are assigned automatically

- **legends** – Labels for line plots, one label per result object

Returns **ax** – The plot axes.

Return type matplotlib.Axes

`pypesto.visualize.waterfall_lowlevel` (*fvals*, *scale_y*='log10', *offset_y*=0.0, *ax*=None, *size*=(18.5, 10.5), *colors*=None, *legend_text*=None)

Plot waterfall plot using list of function values.

Parameters

- **fvals** (*numeric list or array*) – Including values need to be plotted.
- **scale_y** (*str, optional*) – May be logarithmic or linear ('log10' or 'lin')
- **offset_y** – offset for the y-axis, if it is supposed to be in log10-scale
- **ax** (*matplotlib.Axes, optional*) – Axes object to use.
- **size** (*tuple, optional*) – see waterfall
- **colors** (*list, or RGBA, optional*) – list of colors, or single color color or list of colors for plotting. If not set, clustering is done and colors are assigned automatically
- **legend_text** (*str*) – Label for line plots

Returns **ax** – The plot axes.

Return type matplotlib.Axes

4.11 Engines

The execution of the multistarts can be parallelized in different ways, e.g. multi-threaded or cluster-based. Note that it is not checked whether a single task itself is internally parallelized.

class `pypesto.engine.Engine`

Bases: `abc.ABC`

Abstract engine base class.

__init__ ()

Initialize self. See `help(type(self))` for accurate signature.

abstract execute (*tasks*: `List[pypesto.engine.task.Task]`, *progress_bar*: `bool = True`)

Execute tasks.

Parameters

- **tasks** – List of tasks to execute.
- **progress_bar** – Whether to display a progress bar.

class `pypesto.engine.MultiProcessEngine` (*n_procs*: `Optional[int] = None`)

Bases: `pypesto.engine.base.Engine`

Parallelize the task execution using multiprocessing.

Parameters **n_procs** – The maximum number of processes to use in parallel. Defaults to the number of CPUs available on the system according to `os.cpu_count()`. The effectively used number of processes will be the minimum of *n_procs* and the number of tasks submitted.

__init__ (*n_procs*: `Optional[int] = None`)

Initialize self. See `help(type(self))` for accurate signature.

execute (*tasks*: List[pypesto.engine.task.Task], *progress_bar*: bool = True)

Pickle tasks and distribute work over parallel processes.

Parameters

- **tasks** – List of tasks to execute.
- **progress_bar** – Whether to display a progress bar.

class pypesto.engine.MultiThreadEngine (*n_threads*: Optional[int] = None)

Bases: pypesto.engine.base.Engine

Parallelize the task execution using multithreading.

Parameters **n_threads** – The maximum number of threads to use in parallel. Defaults to the number of CPUs available on the system according to *os.cpu_count()*. The effectively used number of threads will be the minimum of *n_threads* and the number of tasks submitted.

__init__ (*n_threads*: Optional[int] = None)

Initialize self. See help(type(self)) for accurate signature.

execute (*tasks*: List[pypesto.engine.task.Task], *progress_bar*: bool = True)

Deepcopy tasks and distribute work over parallel threads.

Parameters

- **tasks** – List of tasks to execute.
- **progress_bar** – Whether to display a progress bar.

class pypesto.engine.SingleCoreEngine

Bases: pypesto.engine.base.Engine

Dummy engine for sequential execution on one core.

Note that the objective itself may be multithreaded.

__init__ ()

Initialize self. See help(type(self)) for accurate signature.

execute (*tasks*: List[pypesto.engine.task.Task], *progress_bar*: bool = True)

Execute all tasks in a simple for loop sequentially.

Parameters

- **tasks** – List of tasks to execute.
- **progress_bar** – Whether to display a progress bar.

class pypesto.engine.Task

Bases: abc.ABC

Abstract Task class.

A task is one of a list of independent execution tasks that are submitted to the execution engine to be executed using the *execute()* method, commonly in parallel.

__init__ ()

Initialize self. See help(type(self)) for accurate signature.

abstract execute ()

Execute the task and return its results.

4.12 Startpoint

Methods for selecting points that can be used as startpoints for multi-start optimization. Startpoint methods can be implemented by deriving from `pypesto.startpoint.StartpointMethod`. Handling in pypesto is then wrapped in `pypesto.startpoint.assign_startpoints()`, handling e.g. non-requirement of startpoints e.g. for global methods, and re-sampling of non-finite points.

class `pypesto.startpoint.FunctionStartpoints` (*function: Callable*)

Bases: `pypesto.startpoint.base.StartpointMethod`

Define startpoints via callable.

The callable should take the same arguments as the `__call__` method.

__call__ (*n_starts: int, lb: numpy.ndarray, ub: numpy.ndarray, objective: pypesto.objective.base.ObjectiveBase*) \rightarrow `numpy.ndarray`
Call function.

__init__ (*function: Callable*)
Initialize.

Parameters **function** (*The callable sampling startpoints.*)–

class `pypesto.startpoint.LatinHypercubeStartpoints` (*smooth: bool = True*)

Bases: `pypesto.startpoint.base.StartpointMethod`

Generate latin hypercube-sampled startpoints.

See e.g. https://en.wikipedia.org/wiki/Latin_hypercube_sampling.

__call__ (*n_starts: int, lb: numpy.ndarray, ub: numpy.ndarray, objective: Optional[pypesto.objective.base.ObjectiveBase] = None*) \rightarrow `numpy.ndarray`
Call function.

__init__ (*smooth: bool = True*)
Initialize.

Parameters **smooth** – Whether a (uniformly chosen) random starting point within the hypercube $[i/n_starts, (i+1)/n_starts]$ should be chosen (True) or the midpoint of the interval (False).

class `pypesto.startpoint.StartpointMethod`

Bases: `object`

Startpoint generation, in particular for multi-start optimization.

Abstract base class, specific sampling method needs to be defined in sub-classes.

abstract **__call__** (*n_starts: int, lb: numpy.ndarray, ub: numpy.ndarray, objective: pypesto.objective.base.ObjectiveBase*) \rightarrow `numpy.ndarray`
Generate startpoints.

Parameters

- **n_starts** – Number of starts.
- **lb** – Lower parameter bound.
- **ub** – Upper parameter bound.
- **objective** – Objective, maybe required for evaluation.

Returns Startpoints, shape (n_starts, n_par).

Return type startpoints

```
class pypesto.startpoint.UniformStartpoints
```

```
Bases: pypesto.startpoint.base.StartpointMethod
```

Generate uniformly sampled startpoints.

```
__call__(n_starts: int, lb: numpy.ndarray, ub: numpy.ndarray, objective: Optional[pypesto.objective.base.ObjectiveBase] = None) → numpy.ndarray
```

Call function.

```
pypesto.startpoint.assign_startpoints(n_starts: int, startpoint_method: Union[pypesto.startpoint.base.StartpointMethod, bool], problem: pypesto.problem.Problem, startpoint_resample: bool) → numpy.ndarray
```

Assign startpoints for a given problem.

This is the main method called e.g. by `pypesto.optimize.minimize`.

Parameters

- **n_starts** – Number of startpoints to generate.
- **startpoint_method** – Startpoint generation method to use.
- **problem** – Underlying problem specifying e.g. dimensions and bounds.
- **startpoint_resample** – Whether to evaluate function values at proposed startpoints, and resample ones having non-finite values until all startpoints have finite value.

Returns Startpoints, shape (n_starts, n_par).

Return type startpoints

```
pypesto.startpoint.to_startpoint_method(maybe_startpoint_method: Union[pypesto.startpoint.base.StartpointMethod, Callable]) → pypesto.startpoint.base.StartpointMethod
```

Create StartpointMethod instance if possible, otherwise raise.

Parameters **maybe_startpoint_method** – A StartpointMethod instance, or a Callable as expected by FunctionStartpoints.

Returns A StartpointMethod instance.

Return type startpoint_method

Raises **TypeError** if arguments cannot be converted to a **StartpointMethod**. –

4.13 Storage

Saving and loading traces and results objects.

```
class pypesto.store.OptimizationResultHDF5Reader(storage_filename: str)
```

```
Bases: object
```

Reader of the HDF5 result files written by OptimizationResultHDF5Writer.

```
storage_filename
```

HDF5 result file name

```
__init__(storage_filename: str)
```

Initialize reader.

Parameters **storage_filename** (*str*) – HDF5 result file name

read() → *pypesto.result.Result*

Read HDF5 result file and return pyPESTO result object.

class *pypesto.store.OptimizationResultHDF5Writer* (*storage_filename: str*)

Bases: *object*

Writer of the HDF5 result files.

storage_filename

HDF5 result file name

__init__ (*storage_filename: str*)

Initialize Writer.

Parameters *storage_filename* (*str*) – HDF5 result file name

write (*result: pypesto.result.Result*, *overwrite=False*)

Write HDF5 result file from pyPESTO result object.

class *pypesto.store.ProblemHDF5Reader* (*storage_filename: str*)

Bases: *object*

Reader of the HDF5 problem files written by ProblemHDF5Writer.

storage_filename

HDF5 problem file name

__init__ (*storage_filename: str*)

Initialize reader.

Parameters *storage_filename* (*str*) – HDF5 problem file name

read (*objective: Optional[pypesto.objective.base.ObjectiveBase] = None*) → *pypesto.problem.Problem*

Read HDF5 problem file and return pyPESTO problem object.

Parameters *objective* – Objective function which is currently not saved to storage.

Returns A problem instance with all attributes read in.

Return type *problem*

class *pypesto.store.ProblemHDF5Writer* (*storage_filename: str*)

Bases: *object*

Writer of the HDF5 problem files.

storage_filename

HDF5 result file name

__init__ (*storage_filename: str*)

Initialize writer.

Parameters *storage_filename* (*str*) – HDF5 problem file name

write (*problem*, *overwrite: bool = False*)

Write HDF5 problem file from pyPESTO problem object.

class *pypesto.store.ProfileResultHDF5Reader* (*storage_filename: str*)

Bases: *object*

Reader of the HDF5 result files written by OptimizationResultHDF5Writer.

storage_filename

HDF5 result file name

```

__init__(storage_filename: str)
    Initialize reader.

    Parameters storage_filename – HDF5 result file name

read() → pypesto.result.Result
    Read HDF5 result file and return pyPESTO result object.

class pypesto.store.ProfileResultHDF5Writer(storage_filename: str)
    Bases: object

    Writer of the HDF5 result files.

    storage_filename
        HDF5 result file name

    __init__(storage_filename: str)
        Initialize Writer.

    Parameters storage_filename (str) – HDF5 result file name

    write(result: pypesto.result.Result, overwrite: bool = False)
        Write HDF5 result file from pyPESTO result object.

class pypesto.store.SamplingResultHDF5Reader(storage_filename: str)
    Bases: object

    Reader of the HDF5 result files written by SamplingResultHDF5Writer.

    storage_filename
        HDF5 result file name

    __init__(storage_filename: str)
        Initialize reader.

    Parameters storage_filename (str) – HDF5 result file name

    read() → pypesto.result.Result
        Read HDF5 result file and return pyPESTO result object.

class pypesto.store.SamplingResultHDF5Writer(storage_filename: str)
    Bases: object

    Writer of the HDF5 sampling files.

    storage_filename
        HDF5 result file name

    __init__(storage_filename: str)
        Initialize Writer.

    Parameters storage_filename (str) – HDF5 result file name

    write(result: pypesto.result.Result, overwrite: bool = False)
        Write HDF5 sampling file from pyPESTO result object.

pypesto.store.get_or_create_group(f: Union[h5py._hl.files.File, h5py._hl.group.Group],
                                group_path: str) → h5py._hl.group.Group
    Return/create a group object for the group with group_path relative to f.

pypesto.store.f
    should be checked

    Type file or group where existence of a group with the path group_path

pypesto.store.group_path

```

Type the path or simply the name of the group that should exist in f

Returns hdf5 group object with specified path relative to f.

Return type grp

`pypesto.store.load_objective_config(filename: str)`

Load the objective information stored in f.

Parameters **filename** – The name of the file in which the information are stored.

Returns

- A dictionary of the information, stored instead of the
- actual objective in `problem.objective`.

`pypesto.store.optimization_result_from_history(filename: str) → pypesto.result.Result`

Convert a saved hdf5 History to an optimization result.

Used for interrupted optimization runs.

Parameters **filename** – The name of the file in which the information are stored.

Returns

- A result object in which the optimization result is constructed from
- history. But missing “Time, Message and Exitflag” keys.

`pypesto.store.read_result(filename: str, problem: bool = True, optimize: bool = False, profile: bool = False, sample: bool = False) → pypesto.result.Result`

Save the whole pypesto.Result object in an HDF5 file.

Parameters

- **filename** – The HDF5 filename.
- **problem** – Read the problem.
- **optimize** – Read the optimize result.
- **profile** – Read the profile result.
- **sample** – Read the sample result.

Returns Result object containing the results stored in HDF5 file.

Return type result

`pypesto.store.write_array(f: h5py._hl.group.Group, path: str, values: Collection) → None`

Write array to hdf5.

Parameters

- **f** – h5py.Group where dataset should be created
- **path** – path of the dataset to create
- **values** – array to write

`pypesto.store.write_result(result: pypesto.result.Result, filename: str, overwrite: bool = False, problem: bool = True, optimize: bool = False, profile: bool = False, sample: bool = False)`

Save whole pypesto.Result to hdf5 file.

Boolean indicators allow specifying what to save.

Parameters

- **result** – The `pypesto.Result` object to be saved.
- **filename** – The HDF5 filename.
- **overwrite** – Boolean, whether already existing results should be overwritten.
- **problem** – Read the problem.
- **optimize** – Read the optimize result.
- **profile** – Read the profile result.
- **sample** – Read the sample result.

4.14 Logging

Logging convenience functions.

```
pypesto.logging.log(name: str = 'pypesto', level: int = 20, console: bool = True, filename: str = '')
```

Log messages from `name` with `level` to any combination of console/file.

Parameters

- **name** – The name of the logger.
- **level** – The output level to use.
- **console** – If True, messages are logged to console.
- **filename** – If specified, messages are logged to a file with this name.

```
pypesto.logging.log_to_console(level: int = 20)
```

Log to console.

Parameters the log method. (See) –

```
pypesto.logging.log_to_file(level: int = 20, filename: str = 'pypesto_logging.log')
```

Log to file.

Parameters the log method. (See) –

4.15 Ensemble

```
class pypesto.ensemble.Ensemble(x_vectors: numpy.ndarray, x_names: Optional[Sequence[str]] = None,
                                vector_tags: Optional[Sequence[Tuple[int, int]]] = None, ensemble_type:
                                Optional[pypesto.ensemble.constants.EnsembleType] = None,
                                predictions: Optional[Sequence[pypesto.ensemble.ensemble.EnsemblePrediction]]
                                = None, lower_bound: Optional[numpy.ndarray] = None,
                                upper_bound: Optional[numpy.ndarray] = None)
```

Bases: `object`

An ensemble is a wrapper around a numpy array.

It comes with some convenience functionality: It allows to map parameter values via identifiers to the correct parameters, it allows to compute summaries of the parameter vectors (mean, standard deviation, median, percentiles) more easily, and it can store predictions made by pyPESTO, such that the parameter ensemble and the predictions are linked to each other.

```
__init__(x_vectors: numpy.ndarray, x_names: Optional[Sequence[str]] = None, vector_tags: Optional[Sequence[Tuple[int, int]]] = None, ensemble_type: Optional[pypesto.ensemble.constants.EnsembleType] = None, predictions: Optional[Sequence[pypesto.ensemble.ensemble.EnsemblePrediction]] = None, lower_bound: Optional[numpy.ndarray] = None, upper_bound: Optional[numpy.ndarray] = None)
```

Initialize.

Parameters

- **x_vectors** – parameter vectors of the ensemble, in the format n_parameter x n_vectors
- **x_names** – Names or identifiers of the parameters
- **vector_tags** – Additional tag, which adds information about the the parameter vectors of the form (optimization_run, optimization_step) if the ensemble is created from an optimization result or (sampling_chain, sampling_step) if the ensemble is created from a sampling result.
- **ensemble_type** – Type of ensemble: Ensemble (default), sample, or unprocessed_chain. Samples are meant to be representative, ensembles can be any ensemble of parameters, and unprocessed chains still have burn-ins
- **predictions** – List of EnsemblePrediction objects
- **lower_bound** – array of potential lower bounds for the parameters
- **upper_bound** – array of potential upper bounds for the parameters

check_identifiability() → [pandas.core.frame.DataFrame](#)

Check identifiability of ensemble.

Use ensemble mean and standard deviation to assess (in a rudimentary way) whether or not parameters are identifiable. Returns a dataframe with tuples, which specify whether or not the lower and the upper bounds are violated.

Returns DataFrame indicating parameter identifiability based on mean plus/minus standard deviations and parameter bounds

Return type parameter_identifiability

compute_summary(percentiles_list: Sequence[int] = (5, 20, 80, 95))

Compute summary for the parameters of the ensemble.

Summary includes the mean, the median, the standard deviation and possibly percentiles. Those summary results are added as a data member to the EnsemblePrediction object.

Parameters percentiles_list – List or tuple of percent numbers for the percentiles

Returns Dict with mean, std, median, and percentiles of parameter vectors

Return type summary

static from_optimization_endpoints(result: pypesto.result.Result, cutoff: float = inf, max_size: int = inf, **kwargs)

Construct an ensemble from an optimization result.

Parameters

- **result** – A pyPESTO result that contains an optimization result.

- **cutoff** – Exclude parameters from the optimization if the nllh is higher than the *cutoff*.
- **max_size** – The maximum size the ensemble should be.

Returns

Return type The ensemble.

```
static from_optimization_history (result: pypesto.result.Result, cutoff: float = inf,  
                                max_size: int = inf, max_per_start: int = inf, distribute:  
                                bool = True, **kwargs)
```

Construct an ensemble from the history of an optimization.

Parameters

- **result** – A pyPESTO result that contains an optimization result with history recorded.
- **cutoff** – Exclude parameters from the optimization if the nllh is higher than the *cutoff*.
- **max_size** – The maximum size the ensemble should be.
- **max_per_start** – The maximum number of vectors to be included from a single optimization start.
- **distribute** – Boolean flag, whether the best (False) values from the start should be taken or whether the indices should be more evenly distributed.

Returns

Return type The ensemble.

```
static from_sample (result: pypesto.result.Result, remove_burn_in: bool = True, chain_slice:  
                    Optional[slice] = None, x_names: Optional[Sequence[str]] = None,  
                    lower_bound: Optional[numpy.ndarray] = None, upper_bound: Optional[numpy.ndarray] = None, **kwargs)
```

Construct an ensemble from a sample.

Parameters

- **result** – A pyPESTO result that contains a sample result.
- **remove_burn_in** – Exclude parameter vectors from the ensemble if they are in the “burn-in”.
- **chain_slice** – Subset the chain with a slice. Any “burn-in” removal occurs first.
- **x_names** – Names or identifiers of the parameters
- **lower_bound** – array of potential lower bounds for the parameters
- **upper_bound** – array of potential upper bounds for the parameters

Returns

Return type The ensemble.

```
predict (predictor: Callable, prediction_id: Optional[str] = None, sensi_orders: Tuple = (0), default_value: Optional[float] = None, mode: str = 'mode_fun', include_llh_weights: bool = False, include_sigmay: bool = False, engine: Optional[pypesto.engine.base.Engine] = None, progress_bar: bool = True) → pypesto.ensemble.ensemble.EnsemblePrediction
```

Run predictions for a full ensemble.

User needs to hand over a predictor function and settings, then all results are grouped as EnsemblePrediction for the whole ensemble

Parameters

- **predictor** – Prediction function, e.g., an AmiciPredictor
- **prediction_id** – Identifier for the predictions
- **sensi_orders** – Specifies which sensitivities to compute, e.g. (0,1) -> fval, grad
- **default_value** – If parameters are needed in the mapping, which are not found in the parameter source, it can make sense to fill them up with this default value (e.g. *np.nan*) in some cases (to be used with caution though).
- **mode** – Whether to compute function values or residuals.
- **include_llh_weights** – Whether to include weights in the output of the predictor.
- **include_sigmay** – Whether to include standard deviations in the output of the predictor.
- **engine** – Parallelization engine. Defaults to sequential execution on a *SingleCoreEngine*.
- **progress_bar** – Whether to display a progress bar.

Returns

Return type The prediction of the ensemble.

```
class pypesto.ensemble.EnsemblePrediction (predictor: Optional[Callable[[Sequence],
pypesto.predict.result.PredictionResult]]
= None, prediction_id: Optional[str]
= None, prediction_results: Optional[Sequence[pypesto.predict.result.PredictionResult]]
= None, lower_bound: Optional[Sequence[numpy.ndarray]]
= None, upper_bound: Optional[Sequence[numpy.ndarray]] = None)
```

Bases: `object`

Class of ensemble prediction.

An ensemble prediction consists of an ensemble, i.e., a set of parameter vectors and their identifiers such as a sample, and a prediction function. It can be attached to an ensemble-type object

```
__init__(predictor: Optional[Callable[[Sequence], pypesto.predict.result.PredictionResult]]
= None, prediction_id: Optional[str] = None, prediction_results: Optional[Sequence[pypesto.predict.result.PredictionResult]]
= None, lower_bound: Optional[Sequence[numpy.ndarray]] = None, upper_bound: Optional[Sequence[numpy.ndarray]] = None)
```

Initialize.

Parameters

- **predictor** – Prediction function, e.g., an AmiciPredictor, which takes a parameter vector as input and outputs a PredictionResult object
- **prediction_id** – Identifier for the predictions
- **prediction_results** – List of Prediction results
- **lower_bound** – Array of potential lower bounds for the predictions, should have the same shape as the output of the predictions, i.e., a list of numpy array (one list entry per condition), with the arrays having the shape of n_timepoints x n_outputs for each condition.
- **upper_bound** – array of potential upper bounds for the parameters

compute_chi2 (*amici_objective*: *pypesto.objective.amici.AmiciObjective*)

Compute the χ^2 error of the weighted mean trajectory.

Parameters **amici_objective** – The objective function of the model, the parameter ensemble was created from.

Returns

Return type The χ^2 error.

compute_summary (*percentiles_list*: *Sequence[int] = (5, 20, 80, 95)*, *weighting*: *bool = False*, *compute_weighted_sigma*: *bool = False*) → Dict

Compute summary from the ensemble prediction results.

Summary includes the mean, the median, the standard deviation and possibly percentiles. Those summary results are added as a data member to the EnsemblePrediction object.

Parameters

- **percentiles_list** – List or tuple of percent numbers for the percentiles
- **weighting** – Whether weights should be used for trajectory.
- **compute_weighted_sigma** – Whether weighted standard deviation of the ensemble mean trajectory should be computed. Defaults to False.

Returns dictionary of predictions results with the keys mean, std, median, percentiles, ...

Return type summary

condense_to_arrays ()

Add prediction result to EnsemblePrediction object.

Reshape the prediction results to an array and add them as a member to the EnsemblePrediction objects. It's meant to be used only if all conditions of a prediction have the same observables, as this is often the case for large-scale data sets taken from online databases or similar.

class `pypesto.ensemble.EnsembleType` (*value*)

Bases: `enum.Enum`

Class to specify the type of ensemble.

ensemble = 1

sample = 2

unprocessed_chain = 3

class `pypesto.ensemble.Enum` (*value*)

Bases: `object`

Generic enumeration.

Derive from this class to define new enumerations.

name

The name of the Enum member.

value

The value of the Enum member.

`pypesto.ensemble.get_covariance_matrix_parameters` (*ens*:

`pypesto.ensemble.ensemble.Ensemble`)

→ `numpy.ndarray`

Compute the covariance of ensemble parameters.

Parameters **ens** – Ensemble object containing a set of parameter vectors

Returns covariance matrix of ensemble parameters

Return type covariance_matrix

```
pypesto.ensemble.get_covariance_matrix_predictions(ens:
                                                    Union[pypesto.ensemble.ensemble.Ensemble,
pypesto.ensemble.ensemble.EnsemblePrediction],
prediction_index: int = 0) →
numpy.ndarray
```

Compute the covariance of ensemble predictions.

Parameters

- **ens** – Ensemble object containing a set of parameter vectors and a set of predictions or EnsemblePrediction object containing only predictions
- **prediction_index** – index telling which prediction from the list should be analyzed

Returns covariance matrix of ensemble predictions

Return type covariance_matrix

```
pypesto.ensemble.get_pca_representation_parameters(ens:
                                                    pypesto.ensemble.ensemble.Ensemble,
n_components: int = 2,
rescale_data: bool = True,
rescaler: Optional[Callable] =
None) → Tuple
```

PCA of parameter ensemble.

Compute the representation with reduced dimensionality via principal component analysis (with a given number of principal components) of the parameter ensemble.

Parameters

- **ens** – Ensemble objects containing a set of parameter vectors
- **n_components** – number of components for the dimension reduction
- **rescale_data** – flag indicating whether the principal components should be rescaled using a rescaler function (e.g., an arcsinh function)
- **rescaler** – callable function to rescale the output of the PCA (defaults to numpy.arcsinh)

Returns

- *principal_components* – principal components of the parameter vector ensemble
- *pca_object* – returned fitted pca object from sklearn.decomposition.PCA()

```
pypesto.ensemble.get_pca_representation_predictions(ens:
                                                    Union[pypesto.ensemble.ensemble.Ensemble,
pypesto.ensemble.ensemble.EnsemblePrediction],
prediction_index: int = 0,
n_components: int = 2,
rescale_data: bool = True,
rescaler: Optional[Callable] =
None) → Tuple
```

PCA of ensemble prediction.

Compute the representation with reduced dimensionality via principal component analysis (with a given number of principal components) of the ensemble prediction.

Parameters

- **ens** – Ensemble objects containing a set of parameter vectors and a set of predictions or EnsemblePrediction object containing only predictions
- **prediction_index** – index telling which prediction from the list should be analyzed
- **n_components** – number of components for the dimension reduction
- **rescale_data** – flag indicating whether the principal components should be rescaled using a rescaler function (e.g., an arcsinh function)
- **rescaler** – callable function to rescale the output of the PCA (defaults to `numpy.arcsinh`)

Returns

- *principal_components* – principal components of the parameter vector ensemble
- *pca_object* – returned fitted `pca` object from `sklearn.decomposition.PCA()`

`pypesto.ensemble.get_percentile_label` (*percentile: Union[float, int, str]*) → *str*
Convert a percentile to a label.

Labels for percentiles are used at different locations (e.g. ensemble prediction code, and visualization code). This method ensures that the same percentile is labeled identically everywhere.

The percentile is rounded to two decimal places in the label representation if it is specified to more decimal places. This is for readability in plotting routines, and to avoid float to string conversion issues related to float precision.

Parameters *percentile* – The percentile value that will be used to generate a label.

Returns

Return type The label of the (possibly rounded) percentile.

`pypesto.ensemble.get_spectral_decomposition_lowlevel` (*matrix: numpy.ndarray,*
normalize: bool = False,
only_separable_directions:
bool = False, cut-
off_absolute_separable:
float = 1e-16, cut-
off_relative_separable:
float = 1e-16,
only_identifiable_directions:
bool = False, cut-
off_absolute_identifiable:
float = 1e-16, cut-
off_relative_identifiable:
float = 1e-16) → *Tu-*
ple[numpy.ndarray,
numpy.ndarray]

Compute the spectral decomposition of ensemble parameters or predictions.

Parameters

- **matrix** – symmetric matrix (typically a covariance matrix) of parameters or predictions
- **normalize** – flag indicating whether the returned Eigenvalues should be normalized with respect to the largest Eigenvalue
- **only_separable_directions** – return only separable directions according to cut-off_[absolute/relative]_separable
- **cutoff_absolute_separable** – Consider only eigenvalues of the covariance matrix above this cutoff (only applied when `only_separable_directions` is `True`)

- **cutoff_relative_separable** – Consider only eigenvalues of the covariance matrix above this cutoff, when rescaled with the largest eigenvalue (only applied when `only_separable_directions` is True)
- **only_identifiable_directions** – return only identifiable directions according to `cutoff_[absolute/relative]_identifiable`
- **cutoff_absolute_identifiable** – Consider only low eigenvalues of the covariance matrix with inverses above of this cutoff (only applied when `only_identifiable_directions` is True)
- **cutoff_relative_identifiable** – Consider only low eigenvalues of the covariance matrix when rescaled with the largest eigenvalue with inverses above of this cutoff (only applied when `only_identifiable_directions` is True)

Returns

- *eigenvalues* – Eigenvalues of the covariance matrix
- *eigenvectors* – Eigenvectors of the covariance matrix

```
pypesto.ensemble.get_spectral_decomposition_parameters(ens:
    pypesto.ensemble.ensemble.Ensemble,
    normalize: bool = False,
    only_separable_directions:
        bool = False, cutoff_absolute_separable:
        float = 1e-16, cutoff_relative_separable:
        float = 1e-16,
    only_identifiable_directions:
        bool = False, cutoff_absolute_identifiable:
        float = 1e-16, cutoff_relative_identifiable:
        float = 1e-16) →
    Tuple[numpy.ndarray,
          numpy.ndarray]
```

Compute the spectral decomposition of ensemble parameters.

Parameters

- **ens** – Ensemble object containing a set of parameter vectors
- **normalize** – flag indicating whether the returned Eigenvalues should be normalized with respect to the largest Eigenvalue
- **only_separable_directions** – return only separable directions according to `cutoff_[absolute/relative]_separable`
- **cutoff_absolute_separable** – Consider only eigenvalues of the covariance matrix above this cutoff (only applied when `only_separable_directions` is True)
- **cutoff_relative_separable** – Consider only eigenvalues of the covariance matrix above this cutoff, when rescaled with the largest eigenvalue (only applied when `only_separable_directions` is True)
- **only_identifiable_directions** – return only identifiable directions according to `cutoff_[absolute/relative]_identifiable`

- **cutoff_absolute_identifiable** – Consider only low eigenvalues of the covariance matrix with inverses above of this cutoff (only applied when `only_identifiable_directions` is True)
- **cutoff_relative_identifiable** – Consider only low eigenvalues of the covariance matrix when rescaled with the largest eigenvalue with inverses above of this cutoff (only applied when `only_identifiable_directions` is True)

Returns

- *eigenvalues* – Eigenvalues of the covariance matrix
- *eigenvectors* – Eigenvectors of the covariance matrix

```

pypesto.ensemble.get_spectral_decomposition_predictions(ens:
    pypesto.ensemble.ensemble.Ensemble,
    normalize: bool = False,
    only_separable_directions:
        bool = False, cutoff_absolute_separable:
        float = 1e-16, cutoff_relative_separable:
        float = 1e-16,
    only_identifiable_directions:
        bool = False, cutoff_absolute_identifiable:
        float = 1e-16, cutoff_relative_identifiable:
        float = 1e-16) → Tuple[
    numpy.ndarray,
    numpy.ndarray]

```

Compute the spectral decomposition of ensemble predictions.

Parameters

- **ens** – Ensemble object containing a set of parameter vectors and a set of predictions or EnsemblePrediction object containing only predictions
- **normalize** – flag indicating whether the returned Eigenvalues should be normalized with respect to the largest Eigenvalue
- **only_separable_directions** – return only separable directions according to cutoff_[absolute/relative]_separable
- **cutoff_absolute_separable** – Consider only eigenvalues of the covariance matrix above this cutoff (only applied when `only_separable_directions` is True)
- **cutoff_relative_separable** – Consider only eigenvalues of the covariance matrix above this cutoff, when rescaled with the largest eigenvalue (only applied when `only_separable_directions` is True)
- **only_identifiable_directions** – return only identifiable directions according to cutoff_[absolute/relative]_identifiable
- **cutoff_absolute_identifiable** – Consider only low eigenvalues of the covariance matrix with inverses above of this cutoff (only applied when `only_identifiable_directions` is True)
- **cutoff_relative_identifiable** – Consider only low eigenvalues of the covariance matrix when rescaled with the largest eigenvalue with inverses above of this cutoff (only applied when `only_identifiable_directions` is True)

Returns

- *eigenvalues* – Eigenvalues of the covariance matrix
- *eigenvectors* – Eigenvectors of the covariance matrix

```
pypesto.ensemble.get_umap_representation_parameters(ens:
                                                    pypesto.ensemble.ensemble.Ensemble,
                                                    n_components: int = 2, nor-
                                                    malize_data: bool = False,
                                                    **kwargs) → Tuple
```

UMAP of parameter ensemble.

Compute the representation with reduced dimensionality via umap (with a given number of umap components) of the parameter ensemble. Allows to pass on additional keyword arguments to the umap routine.

Parameters

- **ens** – Ensemble objects containing a set of parameter vectors
- **n_components** – number of components for the dimension reduction
- **normalize_data** – flag indicating whether the parameter ensemble should be rescaled with mean and standard deviation

Returns

- *umap_components* – first components of the umap embedding
- *umap_object* – returned fitted umap object from umap.UMAP()

```
pypesto.ensemble.get_umap_representation_predictions(ens:
                                                    Union[pypesto.ensemble.ensemble.Ensemble,
                                                    pypesto.ensemble.ensemble.EnsemblePrediction],
                                                    prediction_index: int = 0,
                                                    n_components: int = 2, nor-
                                                    malize_data: bool = False,
                                                    **kwargs) → Tuple
```

UMAP of ensemble prediction.

Compute the representation with reduced dimensionality via umap (with a given number of umap components) of the ensemble predictions. Allows to pass on additional keyword arguments to the umap routine.

Parameters

- **ens** – Ensemble objects containing a set of parameter vectors and a set of predictions or EnsemblePrediction object containing only predictions
- **prediction_index** – index telling which prediction from the list should be analyzed
- **n_components** – number of components for the dimension reduction
- **normalize_data** – flag indicating whether the parameter ensemble should be rescaled with mean and standard deviation

Returns

- *umap_components* – first components of the umap embedding
- *umap_object* – returned fitted umap object from umap.UMAP()

```

pypesto.ensemble.read_ensemble_prediction_from_h5 (predictor:
                                                    Optional[Callable[[Sequence],
pypesto.predict.result.PredictionResult]],
                                                    input_file: str)

```

Read an ensemble prediction from an HDF5 File.

```

pypesto.ensemble.read_from_csv (path: str, sep: str = '\t', index_col: int = 0, head-
line_parser: Optional[Callable] = None, ensemble_type:
Optional[pypesto.ensemble.constants.EnsembleType] = None,
lower_bound: Optional[numpy.ndarray] = None, upper_bound:
Optional[numpy.ndarray] = None)

```

Create an ensemble from a csv file.

Parameters

- **path** – path to csv file to read in parameter ensemble
- **sep** – separator in csv file
- **index_col** – index column in csv file
- **headline_parser** – A function which reads in the headline of the csv file and converts it into vector_tags (see constructor of Ensemble for more details)
- **ensemble_type** – Ensemble type: representative sample or random ensemble
- **lower_bound** – array of potential lower bounds for the parameters
- **upper_bound** – array of potential upper bounds for the parameters

Returns Ensemble object of parameter vectors

Return type result

```

pypesto.ensemble.read_from_df (dataframe: pandas.core.frame.DataFrame, headline_parser:
Optional[Callable] = None, ensemble_type: Op-
tional[pypesto.ensemble.constants.EnsembleType] = None,
lower_bound: Optional[numpy.ndarray] = None, upper_bound:
Optional[numpy.ndarray] = None)

```

Create an ensemble from a csv file.

Parameters

- **dataframe** – pandas.DataFrame to read in parameter ensemble
- **headline_parser** – A function which reads in the headline of the csv file and converts it into vector_tags (see constructor of Ensemble for more details)
- **ensemble_type** – Ensemble type: representative sample or random ensemble
- **lower_bound** – array of potential lower bounds for the parameters
- **upper_bound** – array of potential upper bounds for the parameters

Returns Ensemble object of parameter vectors

Return type result

```

pypesto.ensemble.write_ensemble_prediction_to_h5 (ensemble_prediction:
pypesto.ensemble.ensemble.EnsemblePrediction,
output_file: str, base_path: Op-
tional[str] = None)

```

Write an *EnsemblePrediction* to hdf5.

Parameters

- **ensemble_prediction** – The prediction to be saved.
- **output_file** – The filename of the hdf5 file.
- **base_path** – An optional filepath where the file should be saved to.

CONTRIBUTE

5.1 Workflow

If you start working on a new feature or a fix, please create an issue on GitHub shortly describing the issue and assign yourself. Your startpoint should always be the `develop` branch, which contains the latest updates.

Create an own branch or fork, on which you can implement your changes. To get your work merged, please:

1. create a pull request to the `develop` branch with a meaningful summary,
2. check that code changes are covered by tests, and all tests pass,
3. check that the documentation is up-to-date,
4. request a code review from the main developers.

5.2 Environment

If you contribute to the development of pyPESTO, install developer requirements via:

```
pip install -r requirements-dev.txt
```

This installs the tools described below.

5.2.1 Pre-commit hooks

Firstly, this installs a `pre-commit` tool. To add those hooks to the `.git` folder of your local clone such that they are run on every commit, run:

```
pre-commit install
```

When adding new hooks, consider manually running `pre-commit run --all-files` once as usually only the diff is checked. The configuration is specified in `.pre-commit-config.yaml`.

Should it be necessary to perform commits without pre-commit verification, use `git commit --no-verify` or the shortform `-n`.

5.2.2 Tox

Secondly, this installs the virtual testing tool `tox`, which we use for all tests, format and quality checks. Its configuration is specified in `tox.ini`. To run it locally, simply execute:

```
tox [-e flake8,doc]
```

with optional `-e` options specifying the environments to run, see `tox.ini` for details.

5.3 GitHub Actions

For automatic continuous integration testing, we use GitHub Actions. All tests are run there on pull requests and required to pass. The configuration is specified in `.github/workflows/ci.yml`.

5.4 Documentation

To make pyPESTO easily usable, we try to provide good documentation, including code annotation and usage examples. The documentation is hosted at pypesto.readthedocs.io and updated automatically on merges to the main branches. To create the documentation locally, first install the requirements via:

```
pip install .[doc]
```

and then compile the documentation via:

```
cd doc
make html
```

The documentation is then under `doc/_build`.

Alternatively, the documentation can be compiled and tested via a single line:

```
tox -e doc
```

When adding code, all modules, classes, functions, parameters, code blocks should be properly documented.

For docstrings, we follow the numpy docstring standard. Check [here](#) for a detailed explanation.

5.5 Unit tests

Unit tests are located in the `test` folder. All files starting with `test_` contain tests and are automatically run on GitHub Actions. Run them locally via e.g.:

```
tox -e base
```

with `base` covering basic tests, but some parts (`optimize`, `petab`, ...) being in separate subfolders. This boils mostly down to e.g.:

```
pytest test/base
```

You can also run only specific tests.

Unit tests can be written with `pytest` or `unittest`.

Code changes should always be covered by unit tests. It might not always be easy to test code which is based on random sampling, but we still encourage general sanity and integration tests. We highly encourage a [test-driven development](#) style.

5.6 PEP8

We try to respect the [PEP8](#) coding standards. We run [flake8](#) as part of the tests. The flake8 plugins used are specified in `tox.ini` and the flake8 configuration is given in `.flake8`. You can run the checks locally via:

```
tox -e flake8
```


New production releases should be created every time the `main` branch is updated.

6.1 Versions

For version numbers, we use `A.B.C`, where

- `C` is increased for bug fixes,
- `B` is increased for new features and minor API breaking changes,
- `A` is increased for major API breaking changes,

as suggested by the [Python packaging guide](#).

6.2 Create a new release

After new commits have been added via pull requests to the `develop` branch, changes can be merged to `main` and a new version of `pyPESTO` can be released.

6.2.1 Merge into main

1. create a pull request from `develop` to `main`,
2. check that all code changes are covered by tests and all tests pass,
3. check that the documentation is up-to-date,
4. adapt the version number in `pypesto/version.py` (see above),
5. update the release notes in `CHANGELOG.rst`,
6. request a code review,
7. merge into the origin `main` branch.

To be able to actually perform the merge, sufficient rights may be required. Also, at least one review is required.

6.2.2 Create a release on GitHub

After merging into `main`, create a new release on GitHub. This can be done either directly on the project GitHub website, or via the CLI as described in [Git Basics - Tagging](#). In the release form,

- specify a tag with the new version as specified in `pypesto/version.py`,
- include the latest additions to `CHANGELOG.rst` in the release description.

6.3 Upload to PyPI

The upload to the python package index PyPI has been automatized via GitHub Actions and is triggered whenever a new release tag is published.

Should it be necessary to manually upload a new version to PyPI, proceed as follows: First, a so called “wheel” is created via:

```
python setup.py bdist_wheel
```

A wheel is essentially a zip archive which contains the source code and the binaries (if any).

This archive is uploaded using twine:

```
twine upload dist/pypesto-x.y.z-py3-non-any.wheel
```

replacing `x.y.z` by the respective version number.

For a more in-depth discussion see also the [section on distributing packages](#) of the Python packaging guide.

RELEASE NOTES

7.1 0.2 series

7.1.1 0.2.9 (2021-11-03)

- **General:**
 - Automatically save results (#749)
 - Update all docstrings to numpy standard (#750)
 - Add Google Colab and nbviewer links to all notebooks for online execution (#758)
 - Option to not save hess and sres in result (#760)
 - Set minimum supported python version to 3.7 (#755)
- **Visualization:**
 - Parameterize start index in optimized model fit (#744)

7.1.2 0.2.8 (2021-10-28)

- **PEtab:**
 - Use correct measurement column name in *rdatas_to_simulation_df* (#721)
 - Visualize optimized model fit via PESTab problem (#725)
 - Un-ignore observable scaling tests (#742)
 - New function to plot model trajectory with custom time points (#739)
- **Optimization:**
 - OOD Refactor startpoint generation (#732)
 - Update to fides 0.6.0 (#733)
 - Correctly report FVAL vs CHI2 values in fides (#741)
- **Ensemble:**
 - Option for using weighted ensemble means (#702)
 - Default names and bounds for *Ensemble.from_sample* (#730)
- **Storage:**
 - Load optimization result from HDF5 history (#726)

- **General:**
 - Enable use of priors with least squares optimizers (#745)
 - Add temporary CITATION.cff file (#734)
 - Regular scheduled CI runs (#754)
 - Allow to not copy objective in problem (#756)
- **Fixes:**
 - Fix non-exported visualization in notebook (#729)
 - Mark some more tests as flaky (#704)
 - Fix minor data type and OOD issues in parameter and waterfall plots (#731)

7.1.3 0.2.7 (2021-07-30)

- **Finite Differences:**
 - Adaptive finite differences (#671)
 - Add helper function for checking gradients of objectives (#690)
 - Small bug fixes (#711, #714)
- **Storage:**
 - Store representation of the objective (#669)
 - Minor fixes in HDF5 history (#679)
 - HDF5 reader for ensemble predictions (#681)
 - Update storage demo jupyter notebook (#699)
 - Option to trim trace to be monotonically decreasing (#705)
- **General:**
 - Improved tests and bug fixes of validation intervals (#676, #685)
 - Add input file validation via PETab linter for PETab import (#678)
 - Remove default values from docstring (#680)
 - Minor fixes/improvements of ensembles (#687, #688)
 - Fix sorting of optimization values including *NaN* values (#691)
 - Specify axis limits for plotting (#693)
 - Minor fixes in visualization (#696)
 - Add installation option *all_optimizers* (#695)
 - Improve installation documentation (#689)
 - Update *pysb* and *BNG* version on GitHub Actions (#697)
 - Bug fix in steady state guesses (#715)

7.1.4 0.2.6 (2021-05-17)

- **Objective:**
 - Basic finite differences (#666)
 - Fix factor 2 in res/fval values (#619)
- **Optimization:**
 - Sort optimization results when appending (#668)
 - Read optimizer result from HDF5 (previously only CSV) (#663)
- **Storage:**
 - Load ensemble from HDF5 (#640)
- **CI:**
 - Add flake8 checks as pre-commit hook (#662)
 - Add efficient biological conversion reaction test model (#619)
- **General:**
 - No automatic import of the predict module (#657)
 - Assert unique problem parameter names (#665)
 - Load ensemble from optimization result with and without history usage (#640)
 - Calculate validation profile significance (#658)
 - Set pypesto screen logger to “INFO” by default (#667)
- **Minor fixes:**
 - Fix axis variable overwriting in *visualize.sampling_parameter_traces* (#665)

7.1.5 0.2.5 (2021-05-04)

- **Objectives:**
 - New Aesara objective (#623, #629, #635)
- **Sampling:**
 - New Emcee sampler (#606)
 - Fix compatibility to new Theano version (#650)
- **Storage:**
 - Improve hdf5 storage documentation (#612)
 - Hdf5 history for MultiProcessEngine (#650)
 - Minor fixes (#637, #638, #645, #649)
- **Visualization:**
 - Fix bounds of parameter plots (#601)
 - Fix waterfall plots with multiple results (#611)
- **CI:**

- Move CI tests on GitHub Actions to python 3.9 (#598)
- Add issue template (#604)
- Update BionetGen Link (#630)
- Introduce project.toml (#634)
- **General:**
 - Introduce progress bar for optimization, profiles and ensembles (#641)
 - Extend gradient checking functionality (#644)
- **Minor fixes:**
 - Fix installation of ipopt (#599)
 - Fix Zenodo link (#601)
 - Fix duplicates in documentation (#603)
 - Fix least squares optimizers (#617 #631 #632)
 - Fix trust region options (#616)
 - Fix slicing for new AMICI release (#621)
 - Refactor and document latin hypercube sampling (#647)
 - Fix missing SBML name in PETab import (#648)

7.1.6 0.2.4 (2021-03-12)

- **Ensembles/Sampling:**
 - General ensemble analysis, visualization, storage (#557, #565, #568)
 - Calculate and plot MCMC parameter and prediction CIs via ensemble definition, parallelize ensemble predictions (#490)
- **Optimization:**
 - New optimizer: SciPy Differential Evolution (#543)
 - Set fides default to hybrid (#578)
- **AMICI:**
 - Make *guess_steadystate* less restrictive (#561) and have a more intuitive default behavior (#562, #582)
 - Customize time points (#490)
- **Storage:**
 - Save HDF5 history with SingleCoreEngine (#564)
 - Add read/write function for whole results (#589)
- **Engines:**
 - MPI based distributed parallelization (#542)
- **Visualization:**
 - Speed up waterfall plots by resizing scales only once (#577)
 - Change waterfall default offset to 1 - minimum (#593)

- **CI:**
 - Move GHA CI tests to pull request level for better cooperability (#574)
 - Streamline test environments using tox and pre-commit hooks (#579)
 - Test profile and sampling storage (#585)
 - Update for Ubuntu 20.04, add rerun on failure (#587)
- Minor fixes (release notes #558, nlop tests #559, close files #495, visualization #554, deployment #560, flakiness #570, aggregated deepcopy #572, respect user-provided offsets #576, update to SWIG 4 #591, check overwrite in profile writing #566)

7.1.7 0.2.3 (2021-01-18)

- **New optimizers:**
 - FIDES (#506, #503 # 500)
 - NLOpt (#493)
- **Extended PEtab support:**
 - PySB import (#437)
 - Support of PEtab's initializationPriors (#535)
 - Support of prior parameterScale{Normal,Laplace} (#520)
 - Example notebook for synthetic data generation (#482)
- **General new and improved functionality:**
 - Predictions (#544)
 - Move tests to GitHub Actions (#524)
 - Parallelize profile calculation (#532)
 - Save *x_guesses* in *pypesto.problem* (#494)
 - Improved finite difference gradients (#464)
 - Support of unconstrained optimization (#519)
 - Additional NaN check for fval, grad and hessian (#521)
 - Add sanity checks for optimizer bounds (#516)
- **Improvements in storage:**
 - Fix hdf5 export of optimizer history (#536)
 - Fix reading *x_names* from hdf5 history (#528)
 - Storage does not save empty arrays (#489)
 - hdf5 storage sampling (#546)
 - hdf5 storage parameter profiles (#546)
- **Improvements in the visualization routines:**
 - Plot parameter values as histogram (#485)
 - Fix y axis limits in waterfall plots (#503)
 - Fix color scheme in visualization (#498)

- Improved visualization of optimization results (#486)
- Several small bug fixes (#547, #541, #538, #533, #512, #508)

7.1.8 0.2.2 (2020-10-05)

- New optimizer: CMA-ES (#457)
- New plot: Optimizer convergence summary (#446)
- **Fixes in visualization:**
 - Type checks for reference points (#460)
 - y_limits in waterfall plots with multiple results (#475)
- Support of new amici release (#469)
- **Multiple fixes in optimization code:**
 - Remove unused argument for dlib optimizer (#466)
 - Add check for installation of ipopt (#470)
 - Add maxiter as default option of dlib (#474)
- Numpy based subindexing in amici_util (#462)
- Check amici/PEtab installation (#477)

7.1.9 0.2.1 (2020-09-07)

- Example Notebook for prior functionality (#438)
- Changed parameter indexing in profiling routines (#419)
- Basic sanity checking for parameter fixing (#420)
- **Bug fixes in:**
 - Displaying of multi start optimization (#430)
 - AMICI error output (#428)
 - Axes scaling/limits in waterfall plots (#441)
 - Priors (PEtab import, error handling) (#448, #452, #454)
- Improved sampling diagnostics (e.g. effective samples size) (#426)
- Improvements and bug fixes in parameter plots (#425)

7.1.10 0.2.0 (2020-06-17)

Major:

- Modularize import, to import optimization, sampling and profiling separately (#413)

Minor:

- **Bug fixes in**
 - sampling (#412)

- visualization (#405)
- PETab import (#403)
- Hessian computation (#390)
- Improve hdf5 error output (#409)
- Outlaw large new files in GitHub commits (#388)

7.2 0.1 series

7.2.1 0.1.0 (2020-06-17)

Objective

- Write solver settings to stream to enable serialization for distributed systems (#308)
- **Refactor objective function (#347)**
 - Removes necessity for all of the nasty binding/unbinding in AmiciObjective
 - Substantially reduces the complexity of the AggregatedObjective class
 - Aggregation of functions with inconsistent sensi_order/mode support
 - Introduce ObjectiveBase as an abstract Objective class
 - Introduce FunctionObjective for objectives from functions
- Implement priors with gradients, integrate with PETab (#357)
- Fix minus sign in AmiciObjective.get_error_output (#361)
- Implement a prior class, derivatives for standard models, interface with PETab (#357)
- Use *amici.import_model_module* to resolve module loading failure (#384)

Problem

- Tidy up problem vectors using properties (#393)

Optimization

- Interface IpOpt optimizer (#373)

Profiles

- Tidy up profiles (#356)
- Refactor profiles; add locally approximated profiles (#369)
- Fix profiling and visualization with fixed parameters (#393)

Sampling

- Geweke test for sampling convergence (#339)
- Implement basic Pymc3 sampler (#351)
- Make theano for pymc3 an optional dependency (allows using pypesto without pymc3) (#356)
- Progress bar for MCMC sampling (#366)
- Fix Geweke test crash for small sample sizes (#376)
- In parallel tempering, allow to only temperate the likelihood, not the prior (#396)

History and storage

- Allow storing results in a pre-filled hdf5 file (#290)
- Various fixes of the history (reduced vs. full parameters, read-in from file, chi2 values) (#315)
- Fix proper dimensions in result for failed start (#317)
- Create required directories before creating hdf5 file (#326)
- Improve storage and docs documentation (#328)
- Fix storing `x_free_indices` in hdf5 result (#334)
- Fix problem hdf5 return format (#336)
- Implement partial trace extraction, simplify History API (#337)
- Save really all attributes of a Problem to hdf5 (#342)

Visualization

- Customizable xLabels and tight layout for profile plots (#331)
- Fix non-positive bottom ylim on a log-scale axis in waterfall plots (#348)
- Fix “palette list has the wrong number of colors” in sampling plots (#372)
- Allow to plot multiple profiles from one result (#399)

Logging

- Allow easier specification of only logging for submodules (#398)

Tests

- Speed up travis build (#329)
- Update travis test system to latest ubuntu and python 3.8 (#330)
- Additional code quality checks, minor simplifications (#395)

7.3 0.0 series

7.3.1 0.0.13 (2020-05-03)

- Tidy up and speed up tests (#265 and others).
- Basic self-implemented Adaptive Metropolis and Adaptive Parallel Tempering sampling routines (#268).
- Fix namespace `sample` -> `sampling` (#275).
- Fix covariance matrix regularization (#275).
- Fix circular dependency *PetabImporter* - *PetabAmiciObjective* via *AmiciObjectBuilder*, *PetabAmiciObjective* becomes obsolete (#274).
- Define *AmiciCalculator* to separate the AMICI call logic (required for hierarchical optimization) (#277).
- Define initialize function for resetting steady states in *AmiciObjective* (#281).
- Fix scipy least squares options (#283).
- Allow failed starts by default (#280).
- Always copy parameter vector in objective to avoid side effects (#291).

- Add Dockerfile (#288).
- Fix header names in CSV history (#299).

Documentation:

- Use imported members in autodoc (#270).
- Enable python syntax highlighting in notebooks (#271).

7.3.2 0.0.12 (2020-04-06)

- Add typehints to global functions and classes.
- Add *PetabImporter.rdatas_to_simulation_df* function (all #235).
- Adapt y scale in waterfall plot if convergence was too good (#236).
- Clarify that *Objective* is of type negative log-posterior, for minimization (#243).
- Tidy up *AmiciObjective.parameter_mapping* as implemented in AMICI now (#247).
- Add *MultiThreadEngine* implementing multi-threading aside the *MultiProcessEngine* implementing multi-processing (#254).
- Fix copying and pickling of *AmiciObjective* (#252, #257).
- Remove circular dependence history-objective (#254).
- Fix problem of visualizing results with failed starts (#249).
- Rework history: make thread-safe, use factory methods, make context-specific (#256).
- Improve PETab usage example (#258).
- Define history base contract, enabling different backends (#260).
- Store optimization results to HDF5 (#261).
- Simplify tests (#263).

Breaking changes:

- *HistoryOptions* passed to *pypesto.minimize* instead of *Objective* (#256).
- *GlobalOptimizer* renamed to *PyswarmOptimizer* (#235).

7.3.3 0.0.11 (2020-03-17)

- Rewrite *AmiciObjective* and *PetabAmiciObjective* simulation routine to directly use *amici.petab_objective* routines (#209, #219, #225).
- Implement petab test suite checks (#228).
- Various error fixes, in particular regarding PETab and visualization.
- Improve trace structure.
- Fix conversion between fval and chi2, fix FIM (all #223).

7.3.4 0.0.10 (2019-12-04)

- Only compute FIM when sensitivities are available (#194).
- Fix documentation build (#197).
- Add support for pyswarm optimizer (#198).
- Run travis tests for documentation and notebooks only on pull requests (#199).

7.3.5 0.0.9 (2019-10-11)

- Update to AMICI 0.10.13, fix API changes (#185).
- Start using PETab import from AMICI to be able to import constant species (#184, #185)
- Require PETab \geq 0.0.0a16 (#183)

7.3.6 0.0.8 (2019-09-01)

- Add logo (#178).
- Fix petab API changes (#179).
- Some minor bugfixes (#168).

7.3.7 0.0.7 (2019-03-21)

- Support noise models in Petab and Amici.
- Minor Petab update bug fixes.

7.3.8 0.0.6 (2019-03-13)

- Several minor error fixes, in particular on tests and steady state.

7.3.9 0.0.5 (2019-03-11)

- Introduce AggregatedObjective to use multiple objectives at once.
- Estimate steady state in AmiciObjective.
- Check amici model build version in PetabImporter.
- Use Amici multithreading in AmiciObjective.
- Allow to sort multistarts by initial value.
- Show usage of visualization routines in notebooks.
- Various fixes, in particular to visualization.

7.3.10 0.0.4 (2019-02-25)

- Implement multi process parallelization engine for optimization.
- Introduce PrePostProcessor to more reliably handle pre- and post-processing.
- Fix problems with simulating for multiple conditions.
- Add more visualization routines and options for those (colors, reference points, plotting of lists of result objects)

7.3.11 0.0.3 (2019-01-30)

- Import amici models and the petab data format automatically using `pypesto.PetabImporter`.
- Basic profiling routines.

7.3.12 0.0.2 (2018-10-18)

- Fix parameter values
- Record trace of function values
- Amici objective to directly handle amici models

7.3.13 0.0.1 (2018-07-25)

- Basic framework and implementation of the optimization

AUTHORS

This package is mainly developed by:

- Yannik Schälte
- Jakob Vanhoefer
- Fabian Fröhlich
- Paul Stapor

with major contributions by:

- Dantong Wang
- Daniel Weindl
- Polina Lakrisenko
- Elba Raimúndez
- Leonard Schmiester
- Dilan Pathirana
- Paul Jonas Jost
- Lorenzo Contento
- Erika Dudkin
- Simon Merkt
- Carolin Loos
- Philipp Städter

CONTACT

Discovered an error? Need help? Not sure if something works as intended? Please contact us!

- Yannik Schälte: yannik.schaelte@gmail.com

LICENSE

Copyright (c) 2018, Jan Hasenauer
All rights reserved.

Redistribution and use in source and binary forms, with or without modification, are permitted provided that the following conditions are met:

1. Redistributions of source code must retain the above copyright notice, this list of conditions and the following disclaimer.
2. Redistributions in binary form must reproduce the above copyright notice, this list of conditions and the following disclaimer in the documentation and/or other materials provided with the distribution.
3. Neither the name of the copyright holder nor the names of its contributors may be used to endorse or promote products derived from this software without specific prior written permission.

THIS SOFTWARE IS PROVIDED BY THE COPYRIGHT HOLDERS AND CONTRIBUTORS "AS IS" AND ANY EXPRESS OR IMPLIED WARRANTIES, INCLUDING, BUT NOT LIMITED TO, THE IMPLIED WARRANTIES OF MERCHANTABILITY AND FITNESS FOR A PARTICULAR PURPOSE ARE DISCLAIMED. IN NO EVENT SHALL THE COPYRIGHT HOLDER OR CONTRIBUTORS BE LIABLE FOR ANY DIRECT, INDIRECT, INCIDENTAL, SPECIAL, EXEMPLARY, OR CONSEQUENTIAL DAMAGES (INCLUDING, BUT NOT LIMITED TO, PROCUREMENT OF SUBSTITUTE GOODS OR SERVICES; LOSS OF USE, DATA, OR PROFITS; OR BUSINESS INTERRUPTION) HOWEVER CAUSED AND ON ANY THEORY OF LIABILITY, WHETHER IN CONTRACT, STRICT LIABILITY, OR TORT (INCLUDING NEGLIGENCE OR OTHERWISE) ARISING IN ANY WAY OUT OF THE USE OF THIS SOFTWARE, EVEN IF ADVISED OF THE POSSIBILITY OF SUCH DAMAGE.



pyPESTO's logo can be found in multiple variants in the doc/logo directory on github, in svg and png format. It is made available under a [creative commons CC0 license](#). You are encouraged to use it e.g. in presentations and posters.

We thank Patrick Beart for his contribution to the logo.

INDICES AND TABLES

- `genindex`
- `modindex`
- `search`

PYTHON MODULE INDEX

p

- [pypesto](#), 109
- [pypesto.engine](#), 206
- [pypesto.ensemble](#), 213
- [pypesto.logging](#), 213
- [pypesto.objective](#), 132
- [pypesto.optimize](#), 169
- [pypesto.petab](#), 165
- [pypesto.predict](#), 162
- [pypesto.problem](#), 155
- [pypesto.profile](#), 175
- [pypesto.result](#), 186
- [pypesto.sample](#), 180
- [pypesto.startpoint](#), 207
- [pypesto.store](#), 209
- [pypesto.visualize](#), 188

Symbols

- `__call__()` (*pypesto.ObjectiveBase* method), 124
- `__call__()` (*pypesto.objective.AmiciCalculator* method), 133
- `__call__()` (*pypesto.objective.ObjectiveBase* method), 150
- `__call__()` (*pypesto.predict.AmiciPredictor* method), 162
- `__call__()` (*pypesto.problem.ObjectiveBase* method), 155
- `__call__()` (*pypesto.startpoint.FunctionStartpoints* method), 208
- `__call__()` (*pypesto.startpoint.LatinHypercubeStartpoints* method), 208
- `__call__()` (*pypesto.startpoint.StartpointMethod* method), 208
- `__call__()` (*pypesto.startpoint.UniformStartpoints* method), 209
- `__init__()` (*pypesto.AmiciObjective* method), 109
- `__init__()` (*pypesto.CsvHistory* method), 111
- `__init__()` (*pypesto.FD* method), 114
- `__init__()` (*pypesto.FDDelta* method), 115
- `__init__()` (*pypesto.Hdf5History* method), 115
- `__init__()` (*pypesto.History* method), 117
- `__init__()` (*pypesto.HistoryOptions* method), 120
- `__init__()` (*pypesto.MemoryHistory* method), 120
- `__init__()` (*pypesto.Objective* method), 123
- `__init__()` (*pypesto.ObjectiveBase* method), 124
- `__init__()` (*pypesto.OptimizeResult* method), 127
- `__init__()` (*pypesto.OptimizerHistory* method), 128
- `__init__()` (*pypesto.Problem* method), 130
- `__init__()` (*pypesto.ProfileResult* method), 131
- `__init__()` (*pypesto.Result* method), 132
- `__init__()` (*pypesto.SampleResult* method), 132
- `__init__()` (*pypesto.engine.Engine* method), 206
- `__init__()` (*pypesto.engine.MultiProcessEngine* method), 206
- `__init__()` (*pypesto.engine.MultiThreadEngine* method), 207
- `__init__()` (*pypesto.engine.SingleCoreEngine* method), 207
- `__init__()` (*pypesto.engine.Task* method), 207
- `__init__()` (*pypesto.ensemble.Ensemble* method), 214
- `__init__()` (*pypesto.ensemble.EnsemblePrediction* method), 216
- `__init__()` (*pypesto.objective.AggregatedObjective* method), 133
- `__init__()` (*pypesto.objective.AmiciCalculator* method), 134
- `__init__()` (*pypesto.objective.AmiciObjective* method), 134
- `__init__()` (*pypesto.objective.CsvHistory* method), 136
- `__init__()` (*pypesto.objective.FD* method), 139
- `__init__()` (*pypesto.objective.FDDelta* method), 140
- `__init__()` (*pypesto.objective.Hdf5History* method), 141
- `__init__()` (*pypesto.objective.History* method), 143
- `__init__()` (*pypesto.objective.HistoryOptions* method), 146
- `__init__()` (*pypesto.objective.MemoryHistory* method), 146
- `__init__()` (*pypesto.objective.NegLogParameterPriors* method), 148
- `__init__()` (*pypesto.objective.Objective* method), 149
- `__init__()` (*pypesto.objective.ObjectiveBase* method), 151
- `__init__()` (*pypesto.objective.OptimizerHistory* method), 154
- `__init__()` (*pypesto.optimize.CmaesOptimizer* method), 169
- `__init__()` (*pypesto.optimize.DlibOptimizer* method), 170
- `__init__()` (*pypesto.optimize.FidesOptimizer* method), 170
- `__init__()` (*pypesto.optimize.IpoptOptimizer* method), 170
- `__init__()` (*pypesto.optimize.NLoptOptimizer* method), 170
- `__init__()` (*pypesto.optimize.OptimizeOptions* method), 171
- `__init__()` (*pypesto.optimize.Optimizer* method), 171
- `__init__()` (*pypesto.optimize.OptimizerResult* method), 171

method), 173
 __init__() (pypesto.optimize.PyswarmOptimizer method), 173
 __init__() (pypesto.optimize.PyswarmsOptimizer method), 174
 __init__() (pypesto.optimize.ScipyDifferentialEvolutionOptimizer method), 174
 __init__() (pypesto.optimize.ScipyOptimizer method), 174
 __init__() (pypesto.petab.PetabImporter method), 165
 __init__() (pypesto.petab.PetabImporterPysb method), 169
 __init__() (pypesto.predict.AmiciPredictor method), 163
 __init__() (pypesto.predict.PredictionConditionResult method), 164
 __init__() (pypesto.predict.PredictionResult method), 164
 __init__() (pypesto.predict.PredictorTask method), 165
 __init__() (pypesto.problem.ObjectiveBase method), 156
 __init__() (pypesto.problem.Problem method), 160
 __init__() (pypesto.problem.SupportsFloat method), 161
 __init__() (pypesto.problem.SupportsInt method), 162
 __init__() (pypesto.profile.ProfileOptions method), 176
 __init__() (pypesto.profile.ProfilerResult method), 177
 __init__() (pypesto.result.OptimizeResult method), 187
 __init__() (pypesto.result.ProfileResult method), 187
 __init__() (pypesto.result.Result method), 188
 __init__() (pypesto.result.SampleResult method), 188
 __init__() (pypesto.sample.AdaptiveMetropolisSampler method), 181
 __init__() (pypesto.sample.EmceeSampler method), 181
 __init__() (pypesto.sample.McmcPtResult method), 183
 __init__() (pypesto.sample.MetropolisSampler method), 183
 __init__() (pypesto.sample.ParallelTemperingSampler method), 183
 __init__() (pypesto.sample.Pymc3Sampler method), 184
 __init__() (pypesto.sample.Sampler method), 184
 __init__() (pypesto.startpoint.FunctionStartpoints method), 208
 __init__() (pypesto.startpoint.LatinHypercubeStartpoints method), 208
 __init__() (pypesto.store.OptimizationResultHDF5Reader method), 209
 __init__() (pypesto.store.OptimizationResultHDF5Writer method), 210
 __init__() (pypesto.store.ProblemHDF5Reader method), 210
 __init__() (pypesto.store.ProblemHDF5Writer method), 210
 __init__() (pypesto.store.ProfileResultHDF5Reader method), 210
 __init__() (pypesto.store.ProfileResultHDF5Writer method), 211
 __init__() (pypesto.store.SamplingResultHDF5Reader method), 211
 __init__() (pypesto.store.SamplingResultHDF5Writer method), 211
 __init__() (pypesto.visualize.ReferencePoint method), 189

A

AdaptiveMetropolisSampler (class in pypesto.sample), 181
 AdaptiveParallelTemperingSampler (class in pypesto.sample), 181
 adjust_betas() (pypesto.sample.AdaptiveParallelTemperingSampler method), 181
 adjust_betas() (pypesto.sample.ParallelTemperingSampler method), 183
 AggregatedObjective (class in pypesto.objective), 133
 AmiciCalculator (class in pypesto.objective), 133
 AmiciObjectBuilder (class in pypesto.objective), 134
 AmiciObjective (class in pypesto), 109
 AmiciObjective (class in pypesto.objective), 134
 AmiciPredictor (class in pypesto.predict), 162
 append() (pypesto.OptimizeResult method), 127
 append() (pypesto.result.OptimizeResult method), 187
 append_empty_profile_list() (pypesto.ProfileResult method), 131
 append_empty_profile_list() (pypesto.result.ProfileResult method), 187
 append_profile_point() (pypesto.profile.ProfilerResult method), 177
 append_profiler_result() (pypesto.ProfileResult method), 131
 append_profiler_result() (pypesto.result.ProfileResult method), 187
 apply_custom_timepoints() (pypesto.AmiciObjective method), 110
 apply_custom_timepoints() (pypesto.objective.AmiciObjective method), 135

`apply_steadystate_guess()` (*pypesto.AmiciObjective* method), 110
`apply_steadystate_guess()` (*pypesto.objective.AmiciObjective* method), 135
`approximate_parameter_profile()` (in module *pypesto.profile*), 178
`as_dataframe()` (*pypesto.OptimizeResult* method), 127
`as_dataframe()` (*pypesto.result.OptimizeResult* method), 187
`as_list()` (*pypesto.OptimizeResult* method), 127
`as_list()` (*pypesto.result.OptimizeResult* method), 187
`assert_instance()` (*pypesto.HistoryOptions* static method), 120
`assert_instance()` (*pypesto.objective.HistoryOptions* static method), 146
`assert_instance()` (*pypesto.optimize.OptimizeOptions* static method), 171
`assign_clustered_colors()` (in module *pypesto.visualize*), 189
`assign_clusters()` (in module *pypesto.visualize*), 189
`assign_colors()` (in module *pypesto.visualize*), 189
`assign_startpoints()` (in module *pypesto.startpoint*), 209
`auto_color` (*pypesto.visualize.ReferencePoint* attribute), 189
`auto_correlation()` (in module *pypesto.sample*), 185

B

`BACKWARD` (*pypesto.FD* attribute), 114
`BACKWARD` (*pypesto.objective.FD* attribute), 139

C

`calculate_approximate_ci()` (in module *pypesto.profile*), 178
`calculate_ci_mcmc_sample()` (in module *pypesto.sample*), 185
`calculate_ci_mcmc_sample_prediction()` (in module *pypesto.sample*), 185
`call_unprocessed()` (*pypesto.AmiciObjective* method), 110
`call_unprocessed()` (*pypesto.FD* method), 114
`call_unprocessed()` (*pypesto.Objective* method), 123
`call_unprocessed()` (*pypesto.objective.AggregatedObjective* method), 133

`call_unprocessed()` (*pypesto.objective.AmiciObjective* method), 135
`call_unprocessed()` (*pypesto.objective.FD* method), 139
`call_unprocessed()` (*pypesto.objective.NegLogParameterPriors* method), 148
`call_unprocessed()` (*pypesto.objective.Objective* method), 149
`call_unprocessed()` (*pypesto.objective.ObjectiveBase* method), 151
`call_unprocessed()` (*pypesto.ObjectiveBase* method), 124
`call_unprocessed()` (*pypesto.problem.ObjectiveBase* method), 156
`CENTRAL` (*pypesto.FD* attribute), 114
`CENTRAL` (*pypesto.objective.FD* attribute), 139
`check_grad()` (*pypesto.objective.ObjectiveBase* method), 151
`check_grad()` (*pypesto.ObjectiveBase* method), 124
`check_grad()` (*pypesto.problem.ObjectiveBase* method), 156
`check_grad_multi_eps()` (*pypesto.objective.ObjectiveBase* method), 151
`check_grad_multi_eps()` (*pypesto.ObjectiveBase* method), 125
`check_grad_multi_eps()` (*pypesto.problem.ObjectiveBase* method), 156
`check_gradients()` (*pypesto.petab.PetabImporter* method), 166
`check_gradients_match_finite_differences()` (*pypesto.AmiciObjective* method), 110
`check_gradients_match_finite_differences()` (*pypesto.objective.AmiciObjective* method), 135
`check_gradients_match_finite_differences()` (*pypesto.objective.ObjectiveBase* method), 152
`check_gradients_match_finite_differences()` (*pypesto.ObjectiveBase* method), 125
`check_gradients_match_finite_differences()` (*pypesto.problem.ObjectiveBase* method), 157
`check_identifiability()` (*pypesto.ensemble.Ensemble* method), 214
`check_mode()` (*pypesto.AmiciObjective* method), 110
`check_mode()` (*pypesto.objective.AggregatedObjective* method), 133
`check_mode()` (*pypesto.objective.AmiciObjective* method), 136
`check_mode()` (*pypesto.objective.NegLogParameterPriors*

method), 148
 check_mode() (pypesto.objective.ObjectiveBase method), 152
 check_mode() (pypesto.ObjectiveBase method), 125
 check_mode() (pypesto.problem.ObjectiveBase method), 157
 check_sensi_orders() (pypesto.AmiciObjective method), 110
 check_sensi_orders() (pypesto.objective.AggregatedObjective method), 133
 check_sensi_orders() (pypesto.objective.AmiciObjective method), 136
 check_sensi_orders() (pypesto.objective.NegLogParameterPriors method), 148
 check_sensi_orders() (pypesto.objective.ObjectiveBase method), 152
 check_sensi_orders() (pypesto.ObjectiveBase method), 126
 check_sensi_orders() (pypesto.problem.ObjectiveBase method), 157
 chi2_quantile_to_ratio() (in module pypesto.profile), 178
 CmaesOptimizer (class in pypesto.optimize), 169
 color (pypesto.visualize.ReferencePoint attribute), 189
 compile_model() (pypesto.petab.PetabImporter method), 166
 compile_model() (pypesto.petab.PetabImporterPysb method), 169
 compute_chi2() (pypesto.ensemble.EnsemblePrediction method), 216
 compute_summary() (pypesto.ensemble.Ensemble method), 214
 compute_summary() (pypesto.ensemble.EnsemblePrediction method), 217
 condense_to_arrays() (pypesto.ensemble.EnsemblePrediction method), 217
 CONSTANT (pypesto.FDDelta attribute), 115
 CONSTANT (pypesto.objective.FDDelta attribute), 140
 create_edatas() (pypesto.objective.AmiciObjectBuilder method), 134
 create_edatas() (pypesto.petab.PetabImporter method), 166
 create_history() (pypesto.HistoryOptions method), 120
 create_history() (pypesto.objective.HistoryOptions method), 146
 create_instance() (pypesto.profile.ProfileOptions static method), 176
 create_model() (pypesto.objective.AmiciObjectBuilder method), 134
 create_model() (pypesto.petab.PetabImporter method), 166
 create_objective() (pypesto.petab.PetabImporter method), 166
 create_predictor() (pypesto.petab.PetabImporter method), 167
 create_prior() (pypesto.petab.PetabImporter method), 167
 create_problem() (pypesto.petab.PetabImporter method), 167
 create_references() (in module pypesto.visualize), 190
 create_solver() (pypesto.objective.AmiciObjectBuilder method), 134
 create_solver() (pypesto.petab.PetabImporter method), 168
 create_startpoint_method() (pypesto.petab.PetabImporter method), 168
 CsvHistory (class in pypesto), 111
 CsvHistory (class in pypesto.objective), 136

D

default_options() (pypesto.sample.AdaptiveMetropolisSampler class method), 181
 default_options() (pypesto.sample.AdaptiveParallelTemperingSampler class method), 181
 default_options() (pypesto.sample.MetropolisSampler class method), 183
 default_options() (pypesto.sample.ParallelTemperingSampler class method), 183
 default_options() (pypesto.sample.Sampler class method), 184
 delete_nan_inf() (in module pypesto.visualize), 190
 delta (pypesto.objective.FDDelta attribute), 140
 delta_fun (pypesto.objective.FD attribute), 139
 delta_grad (pypesto.objective.FD attribute), 139
 delta_res (pypesto.objective.FD attribute), 139
 dim() (pypesto.Problem property), 130
 dim() (pypesto.problem.Problem property), 160
 DISTANCE (pypesto.FDDelta attribute), 115
 DISTANCE (pypesto.objective.FDDelta attribute), 140
 DlibOptimizer (class in pypesto.optimize), 169

E

effective_sample_size() (in module pypesto.sample), 186

EmceeSampler (class in *pypesto.sample*), 181
 Engine (class in *pypesto.engine*), 206
 Ensemble (class in *pypesto.ensemble*), 213
 ensemble (*pypesto.ensemble.EnsembleType* attribute), 217
 ensemble_crosstab_scatter_lowlevel() (in module *pypesto.visualize*), 190
 ensemble_identifiability() (in module *pypesto.visualize*), 191
 ensemble_scatter_lowlevel() (in module *pypesto.visualize*), 191
 EnsemblePrediction (class in *pypesto.ensemble*), 216
 EnsembleType (class in *pypesto.ensemble*), 217
 Enum (class in *pypesto.ensemble*), 217
 execute() (*pypesto.engine.Engine* method), 206
 execute() (*pypesto.engine.MultiProcessEngine* method), 206
 execute() (*pypesto.engine.MultiThreadEngine* method), 207
 execute() (*pypesto.engine.SingleCoreEngine* method), 207
 execute() (*pypesto.engine.Task* method), 207
 execute() (*pypesto.predict.PredictorTask* method), 165
 exitflag (*pypesto.optimize.OptimizerResult* attribute), 173
 exitflag_path (*pypesto.profile.ProfilerResult* attribute), 177
 extract_from_history() (*pypesto.objective.OptimizerHistory* method), 154
 extract_from_history() (*pypesto.OptimizerHistory* method), 128

F

f (in module *pypesto.store*), 211
 FD (class in *pypesto*), 113
 FD (class in *pypesto.objective*), 138
 FDDelta (class in *pypesto*), 114
 FDDelta (class in *pypesto.objective*), 140
 FidesOptimizer (class in *pypesto.optimize*), 170
 finalize() (*pypesto.CsvHistory* method), 111
 finalize() (*pypesto.Hdf5History* method), 115
 finalize() (*pypesto.History* method), 117
 finalize() (*pypesto.HistoryBase* method), 118
 finalize() (*pypesto.objective.CsvHistory* method), 136
 finalize() (*pypesto.objective.Hdf5History* method), 141
 finalize() (*pypesto.objective.History* method), 143
 finalize() (*pypesto.objective.HistoryBase* method), 143

finalize() (*pypesto.objective.OptimizerHistory* method), 154
 finalize() (*pypesto.OptimizerHistory* method), 128
 fix_parameters() (*pypesto.Problem* method), 130
 fix_parameters() (*pypesto.problem.Problem* method), 160
 flip_profile() (*pypesto.profile.ProfilerResult* method), 177
 FORWARD (*pypesto.FD* attribute), 114
 FORWARD (*pypesto.objective.FD* attribute), 139
 from_optimization_endpoints() (*pypesto.ensemble.Ensemble* static method), 214
 from_optimization_history() (*pypesto.ensemble.Ensemble* static method), 215
 from_sample() (*pypesto.ensemble.Ensemble* static method), 215
 from_yaml() (*pypesto.petab.PetabImporter* static method), 168
 full_index_to_free_index() (*pypesto.Problem* method), 130
 full_index_to_free_index() (*pypesto.problem.Problem* method), 160
 FunctionStartpoints (class in *pypesto.startpoint*), 208
 fval (*pypesto.optimize.OptimizerResult* attribute), 172
 fval (*pypesto.visualize.ReferencePoint* attribute), 189
 fval0 (*pypesto.optimize.OptimizerResult* attribute), 172
 fval_path (*pypesto.profile.ProfilerResult* attribute), 176

G

get() (*pypesto.FDDelta* method), 115
 get() (*pypesto.objective.FDDelta* method), 140
 get_chi2_trace() (*pypesto.CsvHistory* method), 111
 get_chi2_trace() (*pypesto.Hdf5History* method), 115
 get_chi2_trace() (*pypesto.HistoryBase* method), 118
 get_chi2_trace() (*pypesto.MemoryHistory* method), 120
 get_chi2_trace() (*pypesto.objective.CsvHistory* method), 137
 get_chi2_trace() (*pypesto.objective.Hdf5History* method), 141
 get_chi2_trace() (*pypesto.objective.HistoryBase* method), 144
 get_chi2_trace() (*pypesto.objective.MemoryHistory* method), 146
 get_config() (*pypesto.AmiciObjective* method), 110
 get_config() (*pypesto.Objective* method), 123

`get_config()` (*pypesto.objective.AgregatedObjective method*), 133

`get_config()` (*pypesto.objective.AmiciObjective method*), 136

`get_config()` (*pypesto.objective.Objective method*), 150

`get_config()` (*pypesto.objective.ObjectiveBase method*), 152

`get_config()` (*pypesto.ObjectiveBase method*), 126

`get_config()` (*pypesto.problem.ObjectiveBase method*), 157

`get_covariance_matrix_parameters()` (in module *pypesto.ensemble*), 217

`get_covariance_matrix_predictions()` (in module *pypesto.ensemble*), 218

`get_default_options()` (*pypesto.optimize.DlibOptimizer method*), 170

`get_default_options()` (*pypesto.optimize.Optimizer method*), 171

`get_default_options()` (*pypesto.optimize.ScipyOptimizer method*), 174

`get_for_key()` (*pypesto.OptimizeResult method*), 127

`get_for_key()` (*pypesto.result.OptimizeResult method*), 187

`get_full_matrix()` (*pypesto.Problem method*), 130

`get_full_matrix()` (*pypesto.problem.Problem method*), 160

`get_full_vector()` (*pypesto.Problem method*), 130

`get_full_vector()` (*pypesto.problem.Problem method*), 160

`get_fval()` (*pypesto.objective.ObjectiveBase method*), 153

`get_fval()` (*pypesto.ObjectiveBase method*), 126

`get_fval()` (*pypesto.problem.ObjectiveBase method*), 158

`get_fval_trace()` (*pypesto.CsvHistory method*), 111

`get_fval_trace()` (*pypesto.Hdf5History method*), 116

`get_fval_trace()` (*pypesto.HistoryBase method*), 118

`get_fval_trace()` (*pypesto.MemoryHistory method*), 121

`get_fval_trace()` (*pypesto.objective.CsvHistory method*), 137

`get_fval_trace()` (*pypesto.objective.Hdf5History method*), 141

`get_fval_trace()` (*pypesto.objective.HistoryBase method*), 144

`get_fval_trace()` (*pypesto.objective.MemoryHistory method*), 146

`get_grad()` (*pypesto.objective.ObjectiveBase method*), 153

`get_grad()` (*pypesto.ObjectiveBase method*), 126

`get_grad()` (*pypesto.problem.ObjectiveBase method*), 158

`get_grad_trace()` (*pypesto.CsvHistory method*), 112

`get_grad_trace()` (*pypesto.Hdf5History method*), 116

`get_grad_trace()` (*pypesto.HistoryBase method*), 118

`get_grad_trace()` (*pypesto.MemoryHistory method*), 121

`get_grad_trace()` (*pypesto.objective.CsvHistory method*), 137

`get_grad_trace()` (*pypesto.objective.Hdf5History method*), 141

`get_grad_trace()` (*pypesto.objective.HistoryBase method*), 144

`get_grad_trace()` (*pypesto.objective.MemoryHistory method*), 146

`get_hess()` (*pypesto.objective.ObjectiveBase method*), 153

`get_hess()` (*pypesto.ObjectiveBase method*), 126

`get_hess()` (*pypesto.problem.ObjectiveBase method*), 158

`get_hess_trace()` (*pypesto.CsvHistory method*), 112

`get_hess_trace()` (*pypesto.Hdf5History method*), 116

`get_hess_trace()` (*pypesto.HistoryBase method*), 118

`get_hess_trace()` (*pypesto.MemoryHistory method*), 121

`get_hess_trace()` (*pypesto.objective.CsvHistory method*), 137

`get_hess_trace()` (*pypesto.objective.Hdf5History method*), 141

`get_hess_trace()` (*pypesto.objective.HistoryBase method*), 144

`get_hess_trace()` (*pypesto.objective.MemoryHistory method*), 147

`get_history_directory()` (*pypesto.Hdf5History method*), 116

`get_history_directory()` (*pypesto.objective.Hdf5History method*), 142

`get_last_sample()` (*pypesto.sample.InternalSampler method*), 182

`get_last_sample()` (*pypesto.sample.MetropolisSampler method*), 183

`get_or_create_group()` (in module

[pypesto.store](#)), 211
[get_pca_representation_parameters\(\)](#) (in module [pypesto.ensemble](#)), 218
[get_pca_representation_predictions\(\)](#) (in module [pypesto.ensemble](#)), 218
[get_percentile_label\(\)](#) (in module [pypesto.ensemble](#)), 219
[get_profiler_result\(\)](#) ([pypesto.ProfileResult](#) method), 132
[get_profiler_result\(\)](#) ([pypesto.result.ProfileResult](#) method), 187
[get_reduced_matrix\(\)](#) ([pypesto.Problem](#) method), 130
[get_reduced_matrix\(\)](#) ([pypesto.problem.Problem](#) method), 161
[get_reduced_vector\(\)](#) ([pypesto.Problem](#) method), 130
[get_reduced_vector\(\)](#) ([pypesto.problem.Problem](#) method), 161
[get_res\(\)](#) ([pypesto.objective.ObjectiveBase](#) method), 153
[get_res\(\)](#) ([pypesto.ObjectiveBase](#) method), 126
[get_res\(\)](#) ([pypesto.problem.ObjectiveBase](#) method), 158
[get_res_trace\(\)](#) ([pypesto.CsvHistory](#) method), 112
[get_res_trace\(\)](#) ([pypesto.Hdf5History](#) method), 116
[get_res_trace\(\)](#) ([pypesto.HistoryBase](#) method), 118
[get_res_trace\(\)](#) ([pypesto.MemoryHistory](#) method), 121
[get_res_trace\(\)](#) ([pypesto.objective.CsvHistory](#) method), 137
[get_res_trace\(\)](#) ([pypesto.objective.Hdf5History](#) method), 142
[get_res_trace\(\)](#) ([pypesto.objective.HistoryBase](#) method), 144
[get_res_trace\(\)](#) ([pypesto.objective.MemoryHistory](#) method), 147
[get_samples\(\)](#) ([pypesto.sample.EmceeSampler](#) method), 181
[get_samples\(\)](#) ([pypesto.sample.MetropolisSampler](#) method), 183
[get_samples\(\)](#) ([pypesto.sample.ParallelTemperingSampler](#) method), 184
[get_samples\(\)](#) ([pypesto.sample.Pymc3Sampler](#) method), 184
[get_samples\(\)](#) ([pypesto.sample.Sampler](#) method), 185
[get_schi2_trace\(\)](#) ([pypesto.CsvHistory](#) method), 112
[get_schi2_trace\(\)](#) ([pypesto.Hdf5History](#) method), 116
[get_schi2_trace\(\)](#) ([pypesto.HistoryBase](#) method), 118
[get_schi2_trace\(\)](#) ([pypesto.MemoryHistory](#) method), 121
[get_schi2_trace\(\)](#) ([pypesto.objective.CsvHistory](#) method), 137
[get_schi2_trace\(\)](#) ([pypesto.objective.Hdf5History](#) method), 142
[get_schi2_trace\(\)](#) ([pypesto.objective.HistoryBase](#) method), 144
[get_schi2_trace\(\)](#) ([pypesto.objective.MemoryHistory](#) method), 147
[get_spectral_decomposition_lowlevel\(\)](#) (in module [pypesto.ensemble](#)), 219
[get_spectral_decomposition_parameters\(\)](#) (in module [pypesto.ensemble](#)), 220
[get_spectral_decomposition_predictions\(\)](#) (in module [pypesto.ensemble](#)), 221
[get_sres\(\)](#) ([pypesto.objective.ObjectiveBase](#) method), 153
[get_sres\(\)](#) ([pypesto.ObjectiveBase](#) method), 126
[get_sres\(\)](#) ([pypesto.problem.ObjectiveBase](#) method), 158
[get_sres_trace\(\)](#) ([pypesto.CsvHistory](#) method), 112
[get_sres_trace\(\)](#) ([pypesto.Hdf5History](#) method), 116
[get_sres_trace\(\)](#) ([pypesto.HistoryBase](#) method), 119
[get_sres_trace\(\)](#) ([pypesto.MemoryHistory](#) method), 121
[get_sres_trace\(\)](#) ([pypesto.objective.CsvHistory](#) method), 137
[get_sres_trace\(\)](#) ([pypesto.objective.Hdf5History](#) method), 142
[get_sres_trace\(\)](#) ([pypesto.objective.HistoryBase](#) method), 144
[get_sres_trace\(\)](#) ([pypesto.objective.MemoryHistory](#) method), 147
[get_time_trace\(\)](#) ([pypesto.CsvHistory](#) method), 112
[get_time_trace\(\)](#) ([pypesto.Hdf5History](#) method), 116
[get_time_trace\(\)](#) ([pypesto.HistoryBase](#) method), 119
[get_time_trace\(\)](#) ([pypesto.MemoryHistory](#) method), 121
[get_time_trace\(\)](#) ([pypesto.objective.CsvHistory](#) method), 137
[get_time_trace\(\)](#) ([pypesto.objective.Hdf5History](#) method), 142
[get_time_trace\(\)](#) ([pypesto.objective.HistoryBase](#) method), 144
[get_time_trace\(\)](#) ([pypesto.objective.MemoryHistory](#) method), 147

method), 147
 get_trimmed_indices() (pypesto.HistoryBase method), 119
 get_trimmed_indices() (pypesto.objective.HistoryBase method), 144
 get_umap_representation_parameters() (in module pypesto.ensemble), 222
 get_umap_representation_predictions() (in module pypesto.ensemble), 222
 get_x_trace() (pypesto.CsvHistory method), 112
 get_x_trace() (pypesto.Hdf5History method), 117
 get_x_trace() (pypesto.HistoryBase method), 119
 get_x_trace() (pypesto.MemoryHistory method), 121
 get_x_trace() (pypesto.objective.CsvHistory method), 138
 get_x_trace() (pypesto.objective.Hdf5History method), 142
 get_x_trace() (pypesto.objective.HistoryBase method), 144
 get_x_trace() (pypesto.objective.MemoryHistory method), 147
 geweke_test() (in module pypesto.sample), 186
 grad (pypesto.objective.FD attribute), 139
 grad (pypesto.optimize.OptimizerResult attribute), 172
 grad_min (pypesto.objective.OptimizerHistory attribute), 154
 grad_min (pypesto.OptimizerHistory attribute), 128
 gradient_neg_log_density() (pypesto.objective.NegLogParameterPriors method), 148
 gradnorm_path (pypesto.profile.ProfilerResult attribute), 176
 group_path (in module pypesto.store), 211

H

has_fun() (pypesto.FD property), 114
 has_fun() (pypesto.Objective property), 123
 has_fun() (pypesto.objective.FD property), 139
 has_fun() (pypesto.objective.Objective property), 150
 has_fun() (pypesto.objective.ObjectiveBase property), 153
 has_fun() (pypesto.ObjectiveBase property), 126
 has_fun() (pypesto.problem.ObjectiveBase property), 158
 has_grad() (pypesto.FD property), 114
 has_grad() (pypesto.Objective property), 123
 has_grad() (pypesto.objective.FD property), 139
 has_grad() (pypesto.objective.Objective property), 150
 has_grad() (pypesto.objective.ObjectiveBase property), 153
 has_grad() (pypesto.ObjectiveBase property), 126

has_grad() (pypesto.problem.ObjectiveBase property), 158
 has_hess() (pypesto.FD property), 114
 has_hess() (pypesto.Objective property), 123
 has_hess() (pypesto.objective.FD property), 139
 has_hess() (pypesto.objective.Objective property), 150
 has_hess() (pypesto.objective.ObjectiveBase property), 153
 has_hess() (pypesto.ObjectiveBase property), 126
 has_hess() (pypesto.problem.ObjectiveBase property), 158
 has_hessp() (pypesto.Objective property), 123
 has_hessp() (pypesto.objective.Objective property), 150
 has_hessp() (pypesto.objective.ObjectiveBase property), 153
 has_hessp() (pypesto.ObjectiveBase property), 126
 has_hessp() (pypesto.problem.ObjectiveBase property), 158
 has_res() (pypesto.FD property), 114
 has_res() (pypesto.Objective property), 123
 has_res() (pypesto.objective.FD property), 139
 has_res() (pypesto.objective.Objective property), 150
 has_res() (pypesto.objective.ObjectiveBase property), 153
 has_res() (pypesto.ObjectiveBase property), 126
 has_res() (pypesto.problem.ObjectiveBase property), 158
 has_sres() (pypesto.FD property), 114
 has_sres() (pypesto.Objective property), 123
 has_sres() (pypesto.objective.FD property), 139
 has_sres() (pypesto.objective.Objective property), 150
 has_sres() (pypesto.objective.ObjectiveBase property), 153
 has_sres() (pypesto.ObjectiveBase property), 126
 has_sres() (pypesto.problem.ObjectiveBase property), 158
 Hdf5History (class in pypesto), 115
 Hdf5History (class in pypesto.objective), 141
 hess (pypesto.objective.FD attribute), 139
 hess (pypesto.optimize.OptimizerResult attribute), 172
 hess_min (pypesto.objective.OptimizerHistory attribute), 154
 hess_min (pypesto.OptimizerHistory attribute), 128
 hess_via_fval (pypesto.objective.FD attribute), 139
 hessian_neg_log_density() (pypesto.objective.NegLogParameterPriors method), 148
 hessian_vp_neg_log_density() (pypesto.objective.NegLogParameterPriors method), 148
 History (class in pypesto), 117

- History (class in *pypesto.objective*), 143
 history (*pypesto.objective.ObjectiveBase* attribute), 150
 history (*pypesto.ObjectiveBase* attribute), 123
 history (*pypesto.optimize.OptimizerResult* attribute), 173
 history (*pypesto.problem.ObjectiveBase* attribute), 155
 HistoryBase (class in *pypesto*), 118
 HistoryBase (class in *pypesto.objective*), 143
 HistoryOptions (class in *pypesto*), 119
 HistoryOptions (class in *pypesto.objective*), 145
- I**
- id (*pypesto.optimize.OptimizerResult* attribute), 172
 id (*pypesto.predict.PredictorTask* attribute), 165
 initialize() (*pypesto.AmiciObjective* method), 110
 initialize() (*pypesto.objective.AggregatedObjective* method), 133
 initialize() (*pypesto.objective.AmiciCalculator* method), 134
 initialize() (*pypesto.objective.AmiciObjective* method), 136
 initialize() (*pypesto.objective.ObjectiveBase* method), 153
 initialize() (*pypesto.ObjectiveBase* method), 126
 initialize() (*pypesto.problem.ObjectiveBase* method), 158
 initialize() (*pypesto.sample.AdaptiveMetropolisSampler* method), 181
 initialize() (*pypesto.sample.EmceeSampler* method), 181
 initialize() (*pypesto.sample.MetropolisSampler* method), 183
 initialize() (*pypesto.sample.ParallelTemperingSampler* method), 184
 initialize() (*pypesto.sample.Pymc3Sampler* method), 184
 initialize() (*pypesto.sample.Sampler* method), 185
 InternalSampler (class in *pypesto.sample*), 182
 IpoptOptimizer (class in *pypesto.optimize*), 170
 is_least_squares() (*pypesto.optimize.CmaesOptimizer* method), 169
 is_least_squares() (*pypesto.optimize.DlibOptimizer* method), 170
 is_least_squares() (*pypesto.optimize.FidesOptimizer* method), 170
 is_least_squares() (*pypesto.optimize.IpoptOptimizer* method), 170
 is_least_squares() (*pypesto.optimize.NloptOptimizer* method), 171
 is_least_squares() (*pypesto.optimize.Optimizer* method), 171
 is_least_squares() (*pypesto.optimize.PyswarmOptimizer* method), 173
 is_least_squares() (*pypesto.optimize.PyswarmsOptimizer* method), 174
 is_least_squares() (*pypesto.optimize.ScipyDifferentialEvolutionOptimizer* method), 174
 is_least_squares() (*pypesto.optimize.ScipyOptimizer* method), 174
- L**
- LatinHypercubeStartpoints (class in *pypesto.startpoint*), 208
 lb() (*pypesto.Problem* property), 131
 lb() (*pypesto.problem.Problem* property), 161
 lb_init() (*pypesto.Problem* property), 131
 lb_init() (*pypesto.problem.Problem* property), 161
 legend (*pypesto.visualize.ReferencePoint* attribute), 189
 load() (*pypesto.Hdf5History* static method), 117
 load() (*pypesto.objective.Hdf5History* static method), 142
 load_objective_config() (in module *pypesto.store*), 212
 log() (in module *pypesto.logging*), 213
 log_to_console() (in module *pypesto.logging*), 213
 log_to_file() (in module *pypesto.logging*), 213
- M**
- make_internal() (*pypesto.sample.InternalSampler* method), 182
 make_internal() (*pypesto.sample.MetropolisSampler* method), 183
 max_distance (*pypesto.objective.FDDelta* attribute), 140
 max_steps (*pypesto.objective.FDDelta* attribute), 140
 McmcPtResult (class in *pypesto.sample*), 182
 MemoryHistory (class in *pypesto*), 120
 MemoryHistory (class in *pypesto.objective*), 146
 message (*pypesto.optimize.OptimizerResult* attribute), 173
 message (*pypesto.profile.ProfilerResult* attribute), 177
 method (*pypesto.objective.FD* attribute), 140
 METHODS (*pypesto.FD* attribute), 114
 METHODS (*pypesto.objective.FD* attribute), 139
 MetropolisSampler (class in *pypesto.sample*), 183

`minimize()` (in module `pypesto.optimize`), 175
`minimize()` (`pypesto.optimize.CmaesOptimizer` method), 169
`minimize()` (`pypesto.optimize.DlibOptimizer` method), 170
`minimize()` (`pypesto.optimize.FidesOptimizer` method), 170
`minimize()` (`pypesto.optimize.IpoptOptimizer` method), 170
`minimize()` (`pypesto.optimize.NLoptOptimizer` method), 171
`minimize()` (`pypesto.optimize.Optimizer` method), 171
`minimize()` (`pypesto.optimize.PyswarmOptimizer` method), 173
`minimize()` (`pypesto.optimize.PyswarmsOptimizer` method), 174
`minimize()` (`pypesto.optimize.ScipyDifferentialEvolutionOptimizer` method), 174
`minimize()` (`pypesto.optimize.ScipyOptimizer` method), 174
`mode` (`pypesto.predict.PredictorTask` attribute), 165
`MODEL_BASE_DIR` (`pypesto.petab.PetabImporter` attribute), 165
module
 `pypesto`, 109
 `pypesto.engine`, 206
 `pypesto.ensemble`, 213
 `pypesto.logging`, 213
 `pypesto.objective`, 132
 `pypesto.optimize`, 169
 `pypesto.petab`, 165
 `pypesto.predict`, 162
 `pypesto.problem`, 155
 `pypesto.profile`, 175
 `pypesto.result`, 186
 `pypesto.sample`, 180
 `pypesto.startpoint`, 207
 `pypesto.store`, 209
 `pypesto.visualize`, 188
`MultiProcessEngine` (class in `pypesto.engine`), 206
`MultiThreadEngine` (class in `pypesto.engine`), 207
N
`n_fval` (`pypesto.optimize.OptimizerResult` attribute), 172
`n_fval` (`pypesto.profile.ProfilerResult` attribute), 177
`n_fval()` (`pypesto.Hdf5History` property), 117
`n_fval()` (`pypesto.History` property), 117
`n_fval()` (`pypesto.HistoryBase` property), 119
`n_fval()` (`pypesto.objective.Hdf5History` property), 142
`n_fval()` (`pypesto.objective.History` property), 143
`n_fval()` (`pypesto.objective.HistoryBase` property), 145
`n_grad` (`pypesto.optimize.OptimizerResult` attribute), 172
`n_grad` (`pypesto.profile.ProfilerResult` attribute), 177
`n_grad()` (`pypesto.Hdf5History` property), 117
`n_grad()` (`pypesto.History` property), 117
`n_grad()` (`pypesto.HistoryBase` property), 119
`n_grad()` (`pypesto.objective.Hdf5History` property), 142
`n_grad()` (`pypesto.objective.History` property), 143
`n_grad()` (`pypesto.objective.HistoryBase` property), 145
`n_hess` (`pypesto.optimize.OptimizerResult` attribute), 172
`n_hess` (`pypesto.profile.ProfilerResult` attribute), 177
`n_hess()` (`pypesto.Hdf5History` property), 117
`n_hess()` (`pypesto.History` property), 117
`n_hess()` (`pypesto.HistoryBase` property), 119
`n_hess()` (`pypesto.objective.Hdf5History` property), 142
`n_hess()` (`pypesto.objective.History` property), 143
`n_hess()` (`pypesto.objective.HistoryBase` property), 145
`n_res` (`pypesto.optimize.OptimizerResult` attribute), 172
`n_res()` (`pypesto.Hdf5History` property), 117
`n_res()` (`pypesto.History` property), 117
`n_res()` (`pypesto.HistoryBase` property), 119
`n_res()` (`pypesto.objective.Hdf5History` property), 142
`n_res()` (`pypesto.objective.History` property), 143
`n_res()` (`pypesto.objective.HistoryBase` property), 145
`n_sres` (`pypesto.optimize.OptimizerResult` attribute), 172
`n_sres()` (`pypesto.Hdf5History` property), 117
`n_sres()` (`pypesto.History` property), 117
`n_sres()` (`pypesto.HistoryBase` property), 119
`n_sres()` (`pypesto.objective.Hdf5History` property), 143
`n_sres()` (`pypesto.objective.History` property), 143
`n_sres()` (`pypesto.objective.HistoryBase` property), 145
`name` (`pypesto.ensemble.Enum` attribute), 217
`neg_log_density()`
 (`pypesto.objective.NegLogParameterPriors` method), 148
`NegLogParameterPriors` (class in `pypesto.objective`), 147
`NegLogPriors` (class in `pypesto`), 122
`NegLogPriors` (class in `pypesto.objective`), 148
`NegLogPriors` (class in `pypesto.problem`), 155
`NLoptOptimizer` (class in `pypesto.optimize`), 170
`normalize()` (`pypesto.Problem` method), 131
`normalize()` (`pypesto.problem.Problem` method), 161
O
`obj` (`pypesto.objective.FD` attribute), 140

Objective (class in *pypesto*), 122
 Objective (class in *pypesto.objective*), 149
 ObjectiveBase (class in *pypesto*), 123
 ObjectiveBase (class in *pypesto.objective*), 150
 ObjectiveBase (class in *pypesto.problem*), 155
 optimization_result_from_history() (in module *pypesto.store*), 212
 optimization_run_properties_one_plot() (in module *pypesto.visualize*), 192
 optimization_run_properties_per_multistart() (in module *pypesto.visualize*), 192
 optimization_run_property_per_multistart() (in module *pypesto.visualize*), 194
 OptimizationResultHDF5Reader (class in *pypesto.store*), 209
 OptimizationResultHDF5Writer (class in *pypesto.store*), 210
 optimize_result (*pypesto.Result* attribute), 132
 optimize_result (*pypesto.result.Result* attribute), 188
 OptimizeOptions (class in *pypesto.optimize*), 171
 Optimizer (class in *pypesto.optimize*), 171
 optimizer_convergence() (in module *pypesto.visualize*), 195
 optimizer_history() (in module *pypesto.visualize*), 195
 optimizer_history_lowlevel() (in module *pypesto.visualize*), 196
 OptimizeResult (class in *pypesto*), 127
 OptimizeResult (class in *pypesto.result*), 187
 OptimizerHistory (class in *pypesto*), 127
 OptimizerHistory (class in *pypesto.objective*), 154
 OptimizerResult (class in *pypesto.optimize*), 171
 output_to_tuple() (*pypesto.objective.ObjectiveBase* static method), 153
 output_to_tuple() (*pypesto.ObjectiveBase* static method), 126
 output_to_tuple() (*pypesto.problem.ObjectiveBase* static method), 158
P
 par_arr_to_dct() (*pypesto.AmiciObjective* method), 110
 par_arr_to_dct() (*pypesto.objective.AmiciObjective* method), 136
 ParallelTemperingSampler (class in *pypesto.sample*), 183
 parameter_hist() (in module *pypesto.visualize*), 196
 parameter_profile() (in module *pypesto.profile*), 179
 parameters() (in module *pypesto.visualize*), 197
 parameters_lowlevel() (in module *pypesto.visualize*), 197
 PetabImporter (class in *pypesto.petab*), 165
 PetabImporterPysb (class in *pypesto.petab*), 169
 pre_post_processor (*pypesto.objective.ObjectiveBase* attribute), 150
 pre_post_processor (*pypesto.ObjectiveBase* attribute), 123
 pre_post_processor (*pypesto.problem.ObjectiveBase* attribute), 155
 predict() (*pypesto.ensemble.Ensemble* method), 215
 prediction_to_petab_measurement_df() (*pypesto.petab.PetabImporter* method), 168
 prediction_to_petab_simulation_df() (*pypesto.petab.PetabImporter* method), 168
 PredictionConditionResult (class in *pypesto.predict*), 163
 PredictionResult (class in *pypesto.predict*), 164
 predictor (*pypesto.predict.PredictorTask* attribute), 165
 PredictorTask (class in *pypesto.predict*), 165
 print_parameter_summary() (*pypesto.Problem* method), 131
 print_parameter_summary() (*pypesto.problem.Problem* method), 161
 Problem (class in *pypesto*), 128
 Problem (class in *pypesto.problem*), 159
 problem (*pypesto.Result* attribute), 132
 problem (*pypesto.result.Result* attribute), 188
 ProblemHDF5Reader (class in *pypesto.store*), 210
 ProblemHDF5Writer (class in *pypesto.store*), 210
 process_offset_y() (in module *pypesto.visualize*), 198
 process_result_list() (in module *pypesto.visualize*), 198
 process_y_limits() (in module *pypesto.visualize*), 199
 profile_cis() (in module *pypesto.visualize*), 199
 profile_lowlevel() (in module *pypesto.visualize*), 199
 profile_result (*pypesto.Result* attribute), 132
 profile_result (*pypesto.result.Result* attribute), 188
 ProfileOptions (class in *pypesto.profile*), 175
 ProfileResult (class in *pypesto*), 131
 ProfileResult (class in *pypesto.result*), 187
 ProfileResultHDF5Reader (class in *pypesto.store*), 210
 ProfileResultHDF5Writer (class in *pypesto.store*), 211
 ProfilerResult (class in *pypesto.profile*), 176
 profiles() (in module *pypesto.visualize*), 200

[profiles_lowlevel\(\)](#) (in module [pypesto.visualize](#)), 200
[projection_scatter_pca\(\)](#) (in module [pypesto.visualize](#)), 201
[projection_scatter_umap\(\)](#) (in module [pypesto.visualize](#)), 201
[projection_scatter_umap_original\(\)](#) (in module [pypesto.visualize](#)), 202
[Pymc3Sampler](#) (class in [pypesto.sample](#)), 184
[pypesto](#)
 module, 109
[pypesto.engine](#)
 module, 206
[pypesto.ensemble](#)
 module, 213
[pypesto.logging](#)
 module, 213
[pypesto.objective](#)
 module, 132
[pypesto.optimize](#)
 module, 169
[pypesto.petab](#)
 module, 165
[pypesto.predict](#)
 module, 162
[pypesto.problem](#)
 module, 155
[pypesto.profile](#)
 module, 175
[pypesto.result](#)
 module, 186
[pypesto.sample](#)
 module, 180
[pypesto.startpoint](#)
 module, 207
[pypesto.store](#)
 module, 209
[pypesto.visualize](#)
 module, 188
[PyswarmOptimizer](#) (class in [pypesto.optimize](#)), 173
[PyswarmsOptimizer](#) (class in [pypesto.optimize](#)), 173

[read\(\)](#) ([pypesto.store.ProfileResultHDF5Reader](#) method), 211
[read\(\)](#) ([pypesto.store.SamplingResultHDF5Reader](#) method), 211
[read_ensemble_prediction_from_h5\(\)](#) (in module [pypesto.ensemble](#)), 222
[read_from_csv\(\)](#) (in module [pypesto.ensemble](#)), 223
[read_from_df\(\)](#) (in module [pypesto.ensemble](#)), 223
[read_result\(\)](#) (in module [pypesto.store](#)), 212
[read_result_from_file\(\)](#) (in module [pypesto.optimize](#)), 175
[ReferencePoint](#) (class in [pypesto.visualize](#)), 188
[res](#) ([pypesto.optimize.OptimizerResult](#) attribute), 172
[res_min](#) ([pypesto.objective.OptimizerHistory](#) attribute), 154
[res_min](#) ([pypesto.OptimizerHistory](#) attribute), 128
[res_to_chi2\(\)](#) (in module [pypesto.objective](#)), 155
[reset_steadystate_guesses\(\)](#) ([pypesto.AmiciObjective](#) method), 111
[reset_steadystate_guesses\(\)](#) ([pypesto.objective.AmiciObjective](#) method), 136
[residual\(\)](#) ([pypesto.objective.NegLogParameterPriors](#) method), 148
[residual_jacobian\(\)](#) ([pypesto.objective.NegLogParameterPriors](#) method), 148
[Result](#) (class in [pypesto](#)), 132
[Result](#) (class in [pypesto.result](#)), 188

S

[sample](#) ([pypesto.ensemble.EnsembleType](#) attribute), 217
[sample\(\)](#) (in module [pypesto.sample](#)), 186
[sample\(\)](#) ([pypesto.sample.EmceeSampler](#) method), 181
[sample\(\)](#) ([pypesto.sample.MetropolisSampler](#) method), 183
[sample\(\)](#) ([pypesto.sample.ParallelTemperingSampler](#) method), 184
[sample\(\)](#) ([pypesto.sample.Pymc3Sampler](#) method), 184
[sample\(\)](#) ([pypesto.sample.Sampler](#) method), 185
[sample_result](#) ([pypesto.Result](#) attribute), 132
[sample_result](#) ([pypesto.result.Result](#) attribute), 188
[Sampler](#) (class in [pypesto.sample](#)), 184
[SampleResult](#) (class in [pypesto](#)), 132
[SampleResult](#) (class in [pypesto.result](#)), 188
[sampling_1d_marginals\(\)](#) (in module [pypesto.visualize](#)), 202
[sampling_fval_traces\(\)](#) (in module [pypesto.visualize](#)), 202
[sampling_parameter_cis\(\)](#) (in module [pypesto.visualize](#)), 203

[ratio_path](#) ([pypesto.profile.ProfilerResult](#) attribute), 176
[rdatas_to_measurement_df\(\)](#) ([pypesto.petab.PetabImporter](#) method), 168
[rdatas_to_simulation_df\(\)](#) ([pypesto.petab.PetabImporter](#) method), 169
[read\(\)](#) ([pypesto.store.OptimizationResultHDF5Reader](#) method), 209
[read\(\)](#) ([pypesto.store.ProblemHDF5Reader](#) method), 210

R

`sampling_parameter_traces()` (in module `pypesto.visualize`), 203
`sampling_prediction_trajectories()` (in module `pypesto.visualize`), 204
`sampling_scatter()` (in module `pypesto.visualize`), 205
`SamplingResultHDF5Reader` (class in `pypesto.store`), 211
`SamplingResultHDF5Writer` (class in `pypesto.store`), 211
`ScipyDifferentialEvolutionOptimizer` (class in `pypesto.optimize`), 174
`ScipyOptimizer` (class in `pypesto.optimize`), 174
`sensi_orders` (`pypesto.predict.PredictorTask` attribute), 165
`set_custom_timepoints()` (`pypesto.AmiciObjective` method), 111
`set_custom_timepoints()` (`pypesto.objective.AmiciObjective` method), 136
`set_last_sample()` (`pypesto.sample.InternalSampler` method), 182
`set_last_sample()` (`pypesto.sample.MetropolisSampler` method), 183
`set_profiler_result()` (`pypesto.ProfileResult` method), 132
`set_profiler_result()` (`pypesto.result.ProfileResult` method), 188
`set_x_guesses()` (`pypesto.Problem` method), 131
`set_x_guesses()` (`pypesto.problem.Problem` method), 161
`SingleCoreEngine` (class in `pypesto.engine`), 207
`sort()` (`pypesto.OptimizeResult` method), 127
`sort()` (`pypesto.result.OptimizeResult` method), 187
`sres` (`pypesto.objective.FD` attribute), 140
`sres` (`pypesto.optimize.OptimizerResult` attribute), 172
`sres_min` (`pypesto.objective.OptimizerHistory` attribute), 154
`sres_min` (`pypesto.OptimizerHistory` attribute), 128
`sres_to_schi2()` (in module `pypesto.objective`), 155
`start_time()` (`pypesto.History` property), 117
`start_time()` (`pypesto.HistoryBase` property), 119
`start_time()` (`pypesto.objective.History` property), 143
`start_time()` (`pypesto.objective.HistoryBase` property), 145
`StartpointMethod` (class in `pypesto.startpoint`), 208
`STEPS` (`pypesto.FDDelta` attribute), 115
`STEPS` (`pypesto.objective.FDDelta` attribute), 140
`steps` (`pypesto.objective.FDDelta` attribute), 140
`storage_filename` (`pypesto.store.OptimizationResultHDF5Reader` attribute), 209
`storage_filename` (`pypesto.store.OptimizationResultHDF5Writer` attribute), 210
`storage_filename` (`pypesto.store.ProblemHDF5Reader` attribute), 210
`storage_filename` (`pypesto.store.ProblemHDF5Writer` attribute), 210
`storage_filename` (`pypesto.store.ProfileResultHDF5Reader` attribute), 210
`storage_filename` (`pypesto.store.ProfileResultHDF5Writer` attribute), 211
`storage_filename` (`pypesto.store.SamplingResultHDF5Reader` attribute), 211
`storage_filename` (`pypesto.store.SamplingResultHDF5Writer` attribute), 211
`store_steadystate_guess()` (`pypesto.AmiciObjective` method), 111
`store_steadystate_guess()` (`pypesto.objective.AmiciObjective` method), 136
`SupportsFloat` (class in `pypesto.problem`), 161
`SupportsInt` (class in `pypesto.problem`), 161
`swap_samples()` (`pypesto.sample.ParallelTemperingSampler` method), 184

T

`Task` (class in `pypesto.engine`), 207
`test_deltas` (`pypesto.objective.FDDelta` attribute), 140
`time` (`pypesto.optimize.OptimizerResult` attribute), 173
`time_path` (`pypesto.profile.ProfilerResult` attribute), 177
`time_total` (`pypesto.profile.ProfilerResult` attribute), 177
`to_startpoint_method()` (in module `pypesto.startpoint`), 209
`trace_save_iter()` (`pypesto.Hdf5History` property), 117
`trace_save_iter()` (`pypesto.objective.Hdf5History` property), 143
`translate_options()` (`pypesto.sample.Pymc3Sampler` class method), 184
`translate_options()` (`pypesto.sample.Sampler` class method), 185

U

`ub()` (`pypesto.Problem` property), 131
`ub()` (`pypesto.problem.Problem` property), 161
`ub_init()` (`pypesto.Problem` property), 131
`ub_init()` (`pypesto.problem.Problem` property), 161
`unfix_parameters()` (`pypesto.Problem` method), 131
`unfix_parameters()` (`pypesto.problem.Problem` method), 161

`UniformStartpoints` (class in `pypesto.startpoint`), 208

`unprocessed_chain` (`pypesto.ensemble.EnsembleType` attribute), 217

`update()` (`pypesto.CsvHistory` method), 112

`update()` (`pypesto.FDDelta` method), 115

`update()` (`pypesto.Hdf5History` method), 117

`update()` (`pypesto.History` method), 118

`update()` (`pypesto.HistoryBase` method), 119

`update()` (`pypesto.MemoryHistory` method), 122

`update()` (`pypesto.objective.CsvHistory` method), 138

`update()` (`pypesto.objective.FDDelta` method), 140

`update()` (`pypesto.objective.Hdf5History` method), 143

`update()` (`pypesto.objective.History` method), 143

`update()` (`pypesto.objective.HistoryBase` method), 145

`update()` (`pypesto.objective.MemoryHistory` method), 147

`update()` (`pypesto.objective.OptimizerHistory` method), 154

`update()` (`pypesto.OptimizerHistory` method), 128

`update_condition` (`pypesto.objective.FDDelta` attribute), 141

`UPDATE_CONDITIONS` (`pypesto.FDDelta` attribute), 115

`UPDATE_CONDITIONS` (`pypesto.objective.FDDelta` attribute), 140

`update_from_problem()` (`pypesto.objective.ObjectiveBase` method), 153

`update_from_problem()` (`pypesto.ObjectiveBase` method), 127

`update_from_problem()` (`pypesto.problem.ObjectiveBase` method), 158

`update_to_full()` (`pypesto.optimize.OptimizerResult` method), 173

`write()` (`pypesto.store.SamplingResultHDF5Writer` method), 211

`write_array()` (in module `pypesto.store`), 212

`write_ensemble_prediction_to_h5()` (in module `pypesto.ensemble`), 223

`write_result()` (in module `pypesto.store`), 212

`write_to_csv()` (`pypesto.predict.PredictionResult` method), 164

`write_to_h5()` (`pypesto.predict.PredictionResult` method), 164

X

`x` (`pypesto.optimize.OptimizerResult` attribute), 172

`x` (`pypesto.predict.PredictorTask` attribute), 165

`x` (`pypesto.visualize.ReferencePoint` attribute), 189

`x0` (`pypesto.objective.FDDelta` attribute), 141

`x0` (`pypesto.optimize.OptimizerResult` attribute), 172

`x_free_indices()` (`pypesto.Problem` property), 131

`x_free_indices()` (`pypesto.problem.Problem` property), 161

`x_guesses()` (`pypesto.Problem` property), 131

`x_guesses()` (`pypesto.problem.Problem` property), 161

`x_names()` (`pypesto.objective.ObjectiveBase` property), 154

`x_names()` (`pypesto.ObjectiveBase` property), 127

`x_names()` (`pypesto.problem.ObjectiveBase` property), 159

`x_path` (`pypesto.profile.ProfilerResult` attribute), 176

V

`validation_profile_significance()` (in module `pypesto.profile`), 179

`value` (`pypesto.ensemble.Enum` attribute), 217

W

`waterfall()` (in module `pypesto.visualize`), 205

`waterfall_lowlevel()` (in module `pypesto.visualize`), 206

`write()` (`pypesto.store.OptimizationResultHDF5Writer` method), 210

`write()` (`pypesto.store.ProblemHDF5Writer` method), 210

`write()` (`pypesto.store.ProfileResultHDF5Writer` method), 211